

SPACE SYSTEMS DIVISION

-

AIR FORCE SYSTEMS COMMAND

DOWNGRADED AT 12 YEAR INTERVALS: NOT ACTUMATICALLY DECLASSIFIED, DOD D.R 5200.10

WDLAR-5-458.

61-74126



AIR FORCE SPACE SYSTEMS DIVISION AIR FORCE SYSTEMS COMMAND

29 May 1961

FOREWORD

This document provides a plan for a manned Lanar Expedition. It was prepared to furnish more detailed information in support of the National Space Program proposed by a USAF committee chaired by Major General J. R. Holzapple. That report pointed out the dire need for a goal for our national space program. The Lunar Expedition was chosen as the goal since it not only provides a sufficient challenge to the nation, but also provides technical fall-outs for greatly improved space capabilities.

Previous editions of this plan have provided guidance and incentive to Air Force technical groups. Consequently, their efforts have established a broad technical base within the Air Force from which rapid dwances can be made. This capability has been taken into account in laying out the accelerated schedules in this plan.


RITIAND

Major General, USAF Commander

<u>____</u>

1.00

GLACHIFICATION CHANGED TO Confid boum 8/8/83 DATE _



This decentratic contains information effecting the actional defense of the United States within the meaning of the Explorated Laws, Itele 18, U.S.C., Section 793 and 794, the transmission of revelation of which in any manner to an unauthorized person is prohibited by law, 6 1 - 74/2



5



1








32.0 RE LARE







GENERAL LUNAR DATA

Distance from worth mean (miles)	239,000
(kilometers)	387,000
Diameter	
miles	2160
k Rometers	3480
Temperatures	
we at zenith	101 °C to 130 °C
ninht	-153*C

GRAPHIC INFORMATION

amet The feeture names selected were adopted from the: 1935. International Autonomical Usion nomenclature system with minor-changes by Yerkes Observatory in 1959.

Projection

- .

An orthographic plojection portrays the moon as a aphene in the true perspective created by viewing from an infinite distance.

- - ·

Central

This is a controlled masaic. Position was determined through the star of selencerophic control established primarily from the meas-ures of J. Franz and S.A. Sounders. A collared listing of these positions was published under the auspices of the International Autonomical Union in 1935.

Photography The magnic is comprised of photography taken at Yerkes, Mc Donald and Mt. Willion Observatories. Motographs with high consistant tun angles were selected to maintain uniform pertrayed of lunar craters and prominences and discernible morio regions.

Orientation

- -

Cordinal directions have been established to confirm with cartographic tradition, north to top and east to right, rather than astronomical convention. This extention positions the mean in its true relationship to the earth. 180° of the visible disc at mean libration is shows.

NAMES LEGEND

Craters {diameters in miles} 100 and over 50 to 100	CLAVIUS TTORY
less than 50	Barng A
Mountain Ranger (longth in miles) 400 and aver less than 400	APENNINE KOUNTAINS MARNES MIS
Mountain Peaks, Valleys	, Walls
and Riller	Mitsings Ball
Oceans, Gulfs, Bays, Su	as, etc
(length of mojor sais in	miles)
600 and over	MARE IMBRIUM
208 to 600	MARE NUBIUM
less than 200	SINUE BORIS

ţ

61-74126



CONTENTS

• (

20

-


÷.,

€

 . (

SUMMARY I. II. PROGRAM DESCRIPTION III. MASTER SCHEDULES DEVELOPMENT - TEST - PRODUCTION IV. ٧. BUDGET AND FINANCIAL VI. PROGRAM MANAGEMENT VII. MATERIEL SUPPORT VIII. CIVIL ENGINEERING IX. PERSONNEL AND TRAINING INTELLIGENCE X.







This document contains information affecting the national defense of the United States within the meaning of the Espienage Laws, Title 18. U.S.C., Section 793 and 794, the transmission or revelation of which in any manuer to an unauthorized person is prohibited by law.

nan sa sa sana mataza



-i. - --

.

1

€

....

(

(

CONFIDENTIAL

PROPOSED SYSTEM PACKAGE PLAN

FOR

JUNAR EXPEDITION

Prepared by Support Systems Plans Di-ision

Approved by

mini Norsir M. Lulejian

Colonel, USAF Director, Advanced Systems Plans And Analysis

Classification changed to Confidential By authority of Mary 3 Houpon Comment Date_ 6/8/73 S. Antes

DOWNGRADED AT 12 YEAR INTERVALS: NOT AUTOMATICALLY DECLASSIFIED, DOD DIR 520010




VDLAR-8-458



This document contains information effecting the national defense of the United States within the meaning of the Explored Laws, 'Ithu 12, U.S.C., Section 793 and 794, the transmission or revelation of which in any meanur to an unauthorized person is prohibited by tow.

an an search and the state of the state of the state of the state of the search of the second state of the





CONFIDENTIAL

•

• • 2

÷.

- . A

- ----

مستمعها والروالي

•- :


(

(

INDEX

TITLE PAGE	1.1
RECORD OF CHANGES	1.2
INDEX	1.3
1.0 SUMMARY	1.5
1.1 PURPOSE	1.5
1.2 BACKGROUND	1.5
1.3 DESCRIPTION	1.5
1.4 MAJOR PROBLEM AREAS	1.7
1.5 MILESTONES	1.7
1.6 CAPABILITIES DEVELOPED	1.8
1.7 MANAGEMENT ACTIONS REQUIRED	1.8
ATTACHMENTS	
CHART I-A LUNAR EXPEDITION PROGRAM MILESTONE SCHEDULE	

CHART I-B LUNAR EXPEDITION MANAGEMENT MILESTONES FY62 - FY63



1.3

WDLAR-S-458

ار و می در این از مراجع از در این از مراجع میرود و <mark>می</mark>ند. این از مراجع میشود میرود این از میرود این میرود این میرو این می در این این میرود این میرود این این میرود و <mark>م</mark>یند. این این این این این میرود این این این این این این این ا

11 2 2 S

This decument contains, information affecting the national defense of the United States within the meaning of the Espionage Laws, Tille 18, U.S.C., Section 793 and 794, the transmission or revolution of which in any manner to an unauthorized person is prohibited by law.



CONFIDENTIAL

1.0 SUMMARY

1.1 PURPOSE

The Lunar Expedition has as its objective manned exploration of the moon with the first manned landing and return in late 1967. This one achievement if accomplished before the USSR, will serve to demonstrate conclusively that this nation possesses the capability to win future competition in technology. No space achievement short of this goal will have equal technological significance, historical impact, or excite the entire world.

1.2 BACKGROUND

Extensive studies by Air Force-Industry teams during 1958, 1959, and 1960 examined all facets of the problem and techniques of sending men to the moon and resulted in a feasible concept which is attainable at an early date and is economical and reliable. Laboratories within the Air Force participated in this effort, thus establishing a broad technological base which can react quickly to an expanded high priority program.

1.3 DESCRIPTION

The lunar mission would be initiated by the launching of the lunar payload by a large, three-stage liquid or solid propellant booster to escape velocity on a lunar intercept trajectory. The payload, consisting of a Lunar Landing Stage, Lunar Launching Stage and a manned vehicle, would use a lunar horizon scanner and a doppler altimeter for orientation prior to a soft landing using the Lunar Landing Stage. Terminal guidance using prepositioned beacons would be required for landing at a preselected site. The Lunar Launch Stage would provide the necessary boost for the return to earth of the manned Lunex Re-entry Vehicle. Using mid-course guidance and aerodynamic braking, the vehicle would effect re-entry and a normal unpowered aircraft landing at a ZI base.

In addition to the manned vehicle a cargo payload is included in this plan. The cargo payload would utilize the same three-stage earth launch booster and the same lunar landing techniques. However it would not be returned to earth and would be used only to transport supplies and cargo to the expedition on the moon.

The primary concept recommended in this plan is the <u>"direct</u> shot" method since studies have indicated it could be available

WDLAR-S-458

است در میکند. از در ها از مطلق از در ماین همچنین با میلی از میکند با مطلق میکند. از در ها از مطلق از در ماین همچنین با میلی از در از این از در این از در این از میکند.



1.5

This decement contains information affecting the national defense of the United States within the meaning of the Espionage Laws, The 18, U.S.C., Section 793 and 794, the transmission or revolution of which in any manner to an anotherized person is prohibited by Jaw.

ana a serie a serie a serie a serie de la serie de

at an earlier date and it would be more reliable. Another concept is also suggested which consists of the rendezvous and assembly of components in an earth orbit before injection into a lunar trajectory. The techniques and development required for this latter concept are documented under a separate SSP titled, SAINT. Therefore, no details of this concept are presented in this plan. All schedules relating the two plans have been coordinated to insure compatibility and to take advantage of mutual advances. Since neither rendezvous techniques nor large boosters have been demonstrated, both approaches must be pursued until it becomes obvious that one of them has clear advantages over the other.

The following developments are required in order to accomplish the lunar expedition:

esti.

a. A three-man Lunex Re-entry Vehicle. This vehicle must be capable of re-entry into the earth's atmosphere at velocities of 37,000 ft/sec. It must also be capable of making a conventional aircraft landing. Control and improved guidance for entering the earth's atmosphere at the proper place and angle is needed as well as improved materials to withstand the high surface temperatures. Adequate life support equipment is also required. The development of this vehicle is the key to the accomplishment of the LUNEX program and is one of the pacing development items. A detailed schedule for its development is included.

b. A Lunar Landing Stage for decelerating and landing the entire psyload. This stage must have the capability to decelerate 134,000 pounds from a velocity of almost 9,000 ft/sec to 20 ft/sec at touchdown. A doppler altimeter is required to provide information for ignition and control of the engine. Horizon scanners must be used to orient the payload to the local vertical.

c. A Lunar Launch Stage capable of launching the manned Lunex Re-entry Vehicle from the lunar surface. Lunar ascent guidance is required to place the vehicle on the proper trajectory.

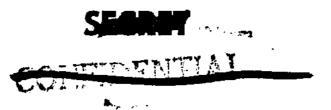
d. A three-stage earth launch booster, referenced as a space launching system. The first stage will use either LOX/LH2 with six million pounds of thrust or a solid fuel with an equivalent launch capability. The second and third stages will use LOX/LE2. The development of this space launching system is considered the pacing development item for the LUNEX program. Because of the magnitude of the booster program and the applicability of the

WDLAR-S-458

18. U.S.C. S.

المارية المربية المربع فالمتعاد

2014 - 10 A.



booster to other programs, the plan for its development is being presented separately.

In addition to the above listed hardware developments, additional information is required about the lunar surface such as its physical and roughness characteristics. High resolution photographs of the entire lunar surface may provide this information. Present NASA plans if expedited could provide the information for this LUNEX program. NASA's SURVEYOR (soft lunar landing) program could also incorporate radio-light beacons which would be used later in conjunction with a terminal landing system. A core sample of lunar material is required as soon as possible so that design of lunar landing devices and lunar facilities can be accomplished.

1.4 MAJOR PROBLEM AREAS

(-

The development of techniques for re-entering the earth's atmosphere at 37,000 ft/sec is one of the major problems. Guidance equipment must be very accurate to insure that the re-entry angle is within $\pm 2^{\circ}$. Too steep an entry angle vill cause overheating and untolerable G loads, while too shallow an entry angle may permit the Lunex Re-entry Vehicle to skip out of the atmosphere into a highly eccentric earth orbit. If this happens, the vehicle may spend several days in the trapped radiation belts and may exceed the time limits of the ecological system.

The Lunar Landing Stage will be a difficult development because of a requirement for orientation with the local vertical when approaching the moon. It must also be guided to the selected landing site. Many tests will be required to develop the necessary equipment.


The Lunar Launching Stage will be another difficult development. The prelaunch countdown must be performed automatically and, if the launching booster is not vertical upon launch, corrections must be made in order to attain the required moon-earth trajectory.

Although the foregoing developments are difficult, no technological break-through will be required. All designs can be based on extrapolation of present technology.

1.5 MILESTONES

Major milestones in the program are:

-



his deciment centains information affecting the national defense of the United States within the maaning of the Excienced Laws, Tille 18, U.S.C., Section 793 and 794, the transmission or revolution of which in any manner to an unauthorized person is prohibited by Jaw.





a. Recovery of a manned re-entry vehicle from 50,000 miles in 1965.

b. Manned circumlunar flight in 1966.

c. Manned lunar landing and return in 1967.

These and other significant events are shown on Chart I-A.

1.6 CAPABILITIES DEVELOPED

. .

.

The development of large boosters, rendezvous techniques and maneuverable space vehicles, all required for the Lunar Expedition, will also provide a capability for many new and advanced space achievements. For example, the Space Launching System which will boost 134,000 pounds to escape velocity will boost approximately 350,000 pounds into a 300 nm orbit, or will launch a manned vehicle on a pass around either Mars or Venus.

1.7 MANAGEMENT ACTIONS REQUIRED

The major Management Milestones for FY62 and FY63 are shown on Chart I-B. Immediate attention by Management to obtain Program Approval and Funding by July 1961 is necessary if the United States is to put a "man on the moon" by August 1967.

Throughout the LUNEX program time allocated for management and Air Force technical evaluations has been kept to a minimum. This is essential to meet the schedules, and delays in providing funding as indicated, or in receiving notification of required decision, will have the direct effect of delaying the program end objective.

	CONFIDENTIAL		
žž			
	1.8	WDLAR-S-458	}
	SECRET		•
	This document contains information effecting the notional detense of the United States 18. U.S.C., Section 793 and 794, the transmission or sevelation of which is one memory t	within the meaning of the o an unswitherized person	Espient is proh





CHART I - A

LUNAR EXPEDITION PROGRAM MILESTONE SCHEDULE

Г									_	C	١LĖ	NC	AR	Y	ĒĂ	RS	_				_					
F	19	61	Т	1	962	2		196	3	T	19	64	T	19	65	_1	1	96	6	Γ	196	57	Т	19	68	_
\Box	K	51	Ι	Ţ	Ţ					T	Γ			Τ				Ι	Γ	Π		I	Γ	Τ	\Box	ſ
\Box		$\langle \cdot \rangle$			T		Γ		Τ	Γ	Γ		T	1	\sum	\Box	Ι	Ι		Π		Τ	Т	Γ	\Box	ſ
\Box	Π		4	Т	Ţ	Ŋ			Т	Т	Γ	Π	Т	Т	Γ	Π	Т	Т	T	Π	Π	Т	Т	T	\Box	ſ
\Box	Π		T	Т	Т	Г	[]	Σ	Т	Г		Π	T	T	Π	Π	T			П		┮		t	П	r
	Π	Т	Τ	Т	Τ	Γ	[]	7	\mathbf{A}	Т		Π	T	T	Π	Π	T	Τ	Γ	П		T	T		П	ſ
П	Π	Т	Т	Ţ	┭⁻	Г	П	1	T	T	Π		T	T	П		T	1		M	7	T			П	ſ
Π		7	T	T	T	17	П	7	T	T		Π	7	12	Σ		1	1		П		┮		t	Ħ	Γ
Π	Π	1	T	T	\uparrow		11	Ť	T	T	П	Π		12	М		╈	1	11	Π	1	╈	1-	ti	H	1
П		1	1	T	1		Π	↑	1	T	П	Π	╈	ť	Ż		┢	╋	11	F †	1	┢	╋	t	H	-
П	1	十	┪	T	ϯ	T	П	t	1	t	Π	H	1	t	"			ል	11	H	╉	+	╋	H	H	-
Π	7	1	T	Τ	\top	ħ	Π	┭	+	t	Π	H	╈	┢	H	7	╈	Ψ.	Ż	H	Ť	╈	1-	H	H	-
П		T	T	Ŧ	1	Π	h	1	\uparrow	t	Π		-	┢	Ħ	7	╈	╋	٣	1	51	╈	1		Ť	-
M	1	1	1	+		t	H	↑	╈	t	Ħ		╉	1	H	+	╈	┢	11	fΨ	4	杰	1	Η		
ΓŤ	1	T	1	1	Τ		L1	Ť	\top	t	Π		┓	t	H	1	十	+-	11	IT 1	1	Ť	Ż	Н	コ	-
		T	1	T	┮	Π		╋		T	H		╉	t	H	┭	t	╈	11	H	╉	╉	₽	Η	-+	-
	1	1	1	- <u>-</u>	27	-	┝━┸	112		f	35	5	╈	7		-†	_ت_ 11	20	+	┝╼┻	40	<u>_</u>	╉┙		5	-

WDLAR-S-458

م معاون بین از معقد آرد را معاون میدند را معاون بیس



-

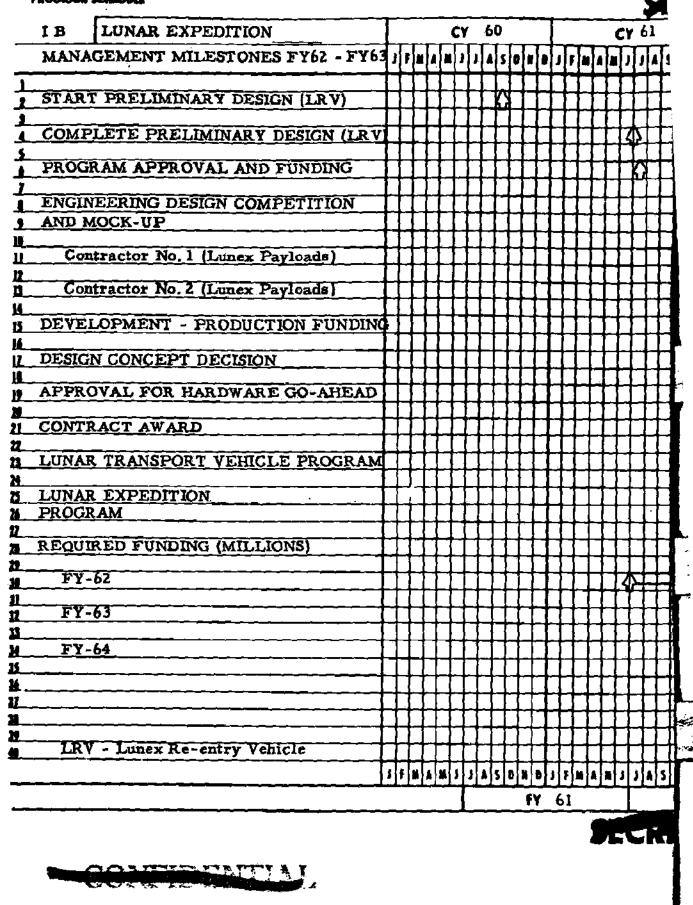


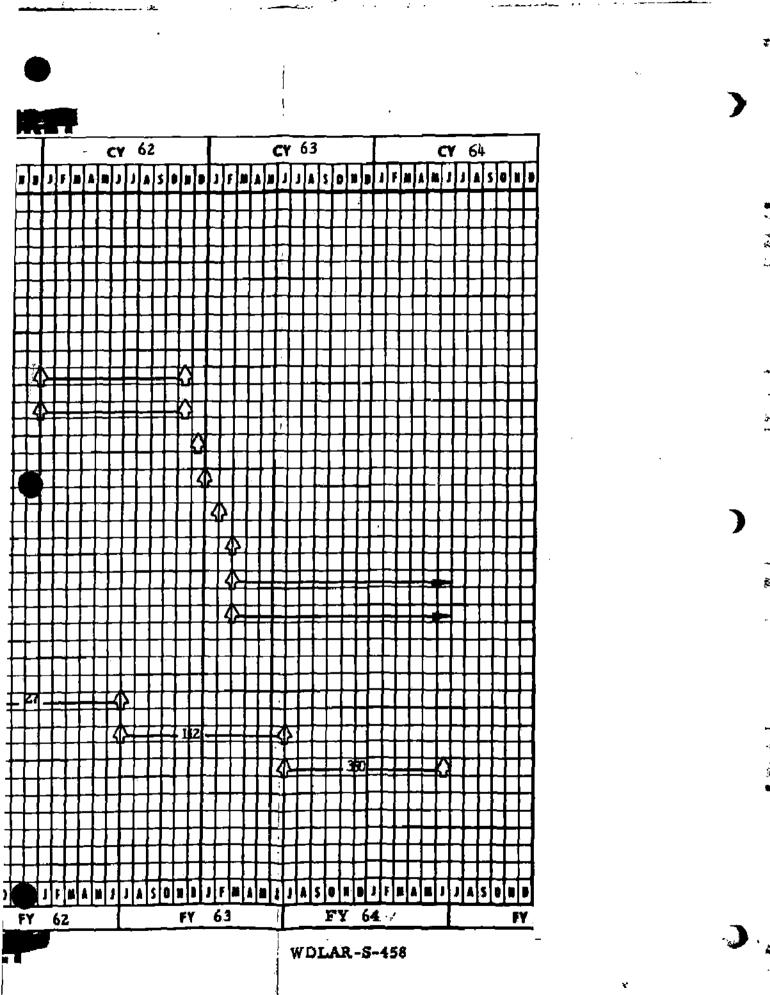
الحرب بالحرين من العرقين معاونين معاني بالمترك بين المحمد بالمعانية المي متعانية بالمعرف من المحمد المحمد من ا مستحد المراجع من المحمد في معانية معانية معانية من المحمد بالمحمد المحمد معانية من معانية معانية مع معانية محمد المحمد المحمد المحمد المحمد معانية مع معانية مع

PROGRAM SCHIIDULE

نی)

ું





1.1-21

-...

1.

i a i i i i i Strangent interes ig

.....

aan ah Aasta sa da



SECTION II

......

2

. .

1

-

(

(

•

PROGRAM DESCRIPTION

LUNAR EXPEDITION (U)

(LUNEX)

÷



WDLAR-S-458

بغها ومتوجد بتحاسطونيما الربرموسي

2.1


This document contains information affecting the national defense of the United States within the meaning of the Esplanage Laws, Title 18, U.S.C., Section 793 and 794, the transmission of revelation of which in any manner to an unauthorized person is prohibited by faw.



[~

•

RECORD OF CHANGES







INDEX.

*

ส่

2⊞ .. : ::2€...

2.

(

الم المحمد المراجعة الم


.

Ć

.

6

TITLE PAGE	2.1
RECORD OF CHANGES	2.2
INDEX	2.3
2.0 BACKGROUND	2.5
2.1 LUNEX PROGRAM OBJECTIVE	2.5
2.2 LUNEX PROGRAM - DESCRIPTION	2. <u>5</u>
2.3 DESIGN PHILOSOPHY	2.7
2.4 ABORT PHILOSOPHY	2.7
2.5 EXPEDITION PLANNING	2.11



This deciment contains information effecting the national defense of the United States within the meaning of the Explanage Lews, Title 18, U.S.C., Section 793 and 794, the transmission or revelation of which in any monner to an unauthorized person is prohibited by law.

19 C

2. PROGRAM DESCRIPTION

CONFIDENTIAL

2.0 BACKGROUND

. . . **.** .

÷.

 $\sim \infty$

.....

Shortly after the first Sputnik was launched in October 1957, Headquarters, ARDC initiated a series of studies to examine the military potential of space operations. These studies were accomplished by Industry-Air Force teams each working independently. Two of these studies which were the forerunners of this Lunex plan were "Lunar Observatory" and "Strategic Lunar System." The objective of the first study was to examine an economical, sound and logical approach for establishing a manned intelligence observatory on the moon, and the second study examined the military potential of lunar operations. These studies showed that it is technically and economically feasible to build a manned lunar facility.

A third study titled, "Permanent Satellite Base and Logistic Study" is presently under way and will be completed in August 1961. This study will provide a conceptual design of a three-man re-entry vehicle which will carry men to and from the moon. The three-man vehicle is the key item in the lunar transportation system as its weight will dictate the booster sizes. For this reason it is given special attention in this plan.

2.1 LUNEX PROGRAM OBJECTIVE

The objective of the Lunar Expedition program is the manned exploration of the moon with the first manned lunar landing to occur as soon as possible. The execution of this plan will land three men on the moon and return them during the 3rd quarter of calendar year 1967, and will establish the Lunar Expedition in 1968. Completion of this plan will require the development of equipment, materials, and techniques to transport men to and from the lunar surface and to provide a lunar facility which will allow. men to live and work in the extremely harsh lunar environment.

2.2 LUNEX PROGRAM - DESCRIPTION

The Lunar Expedition Program is primarily concerned with the development of the equipment necessary to transport men and supplies to the lunar surface.

The key development in this program is the Lunar Transport Vehicle which is composed of the Space Launching System and either the Manned Lunar Payload or the Cargo Payload. The Manned Lunar Payload consists of a three-man Lunex Re-Entry Vehicle, a Lunar Launch Stage, and a Lunar Landing Stage. The same Lunar Landing Stage, plus a cargo package, composes the Cargo Payload. The relative effort required for the development of these

WDIAR-S-458

المراجع المراجع

This decement sentelins information affacting the autional defense of the United States within the second of the Espionege Laws, Title 18, U.S.C., Section 793 and 794, the transmission or revolution of which in any manner to an unauthorized person is prohibited by low. two payloads in comparison with other portions of the complete Lunar Expedition Program is shown in Figure 2-1. A breakdown of the Lunar Transport Vehicle is shown in Figure 2-2.

The Space Launching System consists of a three-stage booster capable of placing either the Manned Lunar Payload or the Cargo Payload on a lunar intercept trajectory at escape velocity. This plan does not contain development information on the Launching System since such information is contained in a separate System Package Plan being prepared concurrently. The development schedules in these plans have been coordinated to insure compatibility.

وجدائت

In operation, the Manned Lunar Payload, weighing 134,000 pounds, will be boosted to escape velocity of approximately 37,000 ft/sec on a trajectory which intercepts the moon. Velocity will be sufficient to reach the moon in approximately $2\frac{1}{2}$ days. As the Manned Lunar Payload approaches the moon it is oriented with the local vertical by the use of horizon scanners. The Lunar Landing Stage decelerates the Manned Lunar Payload for a soft landing at a preselected site using an altitude sensing device to determine time of ignition. Landing at the preselected site will be accomplished using terminal guidance equipment and a prepositioned beacon to effect an off-set landing.

The Lunar Launching Stage, using the Landing Stage as a base, will launch the Lunex Re-entry Vehicle on the return trajectory. In early test shots before men are included, the countdown and launch will be effected automatically by command from the earth. Small mid-course corrections may be necessary to insure re-entry into the earth's atmosphere within allowable corridor limits.

The Lunex Re-entry Vehicle will re-enter the earth's atmosphere within the allowable corridor so that it will not skip back into space again nor burn from excess heat. It will use aerodynamic braking to decelerate and will have sufficient lift capability to effect a normal unpowered aircraft landing at a base such as Edwards Air Force Base.

Several successful unmanned, completely automatic flights of the type just described must be completed in order to establish confidence in the system reliability before manned missions will be attempted.

Cargo will be transported to the lunar surface using the same procedures and equipment except that the Lunar Launch Stage is not needed. The Cargo Package will have a weight equal to the combined weight of the Lunex Re-entry Vehicle and the Lunar Launch Stage.

As a separate approach to the problem of placing large payloads on the moon, techniques of rendezvous and assembly in earth orbit

18, U.S.C., Section 793 and 794, Nos 1

WDLAR-5-458

المحجود ومستحد والمحاج والمستحد والمحاج والمحاج والمستحد والمحاج والمحا

4.4

are being examined. Use of these techniques would require the launch, rendezvous and orbital assembly of sections of the Manned Lunar Payload and the Cargo Payload along with the required orbital launch booster and its fuel. The assembled vehicle would then be boosted from orbital velocity to escape velocity and would proceed as described above. Details of the major developments required such as rendezvous, docking and orbital assembly are outlined in a System Package Plan titled, SAINT being prepared concurrently. All programming information and schedules have been coordinated with this plan to insure compatibility and mutual support.

2.3 DESIGN PHILOSOPHY

C

The Lunar Expedition Plan has been oriented toward the development of a useful capability rather than the accomplishment of a difficult task on a one-time basis. The use of a large booster is favored for the direct shot approach since studies have shown this to be more reliable, safer and more economical as well as having earlier availability. However, another approach using a smaller booster in conjunction with orbital rendezvous and assembly is also considered.

The manned Lunex Re-entry Vehicle is the key item in determining booster sizes. Its weight determined the size of the Lunar Launch Stage which in turn determined the size of the Lunar Landing Stage. The total weight of these three items is the amount that must be boosted to earth escape velocity by the Space Launching System. In this manner the size of the Space Launching System was determined.

A $2\frac{1}{2}$ day trajectory each way was selected as a conservative design objective. Longer flights would have more life support and guidance problems while shorter flights require higher boost velocity.

An abort capability will be included in the design insofar as possible. The next section describes the abort system in considerable detail.

Development and tests are scheduled on a high priority basis. Thus, the schedules shown in this plan are dictated by technological limitations and not by funds.

The entire program as described herein is an integrated program in that later development tests build on the results of early tests. Thus, equipment and techniques are proved out early, and confidence in the reliability is obtained by the time a man is included.

2.4 ABORT PHILOSOPHY

The insertion of a man into a space system creates a safety and reliability problem appreciably greater than the problem faced by



تطلقه فعارهما المادتين ووجرا المعرف الأراث

This decement contains information attacting the national datance of the United States within the meaning of the Espionage Laws, Title 18, U.S.C., Section 793 and 796, the transmission or revolution of which in any manner to an unauthorized person is prohibited by faw.

any unmanned system. It is well recognized that maximum reliability is desirable, but also known that reliabilities in excess of 85 to 90% are extremely difficult to achieve with systems as complex as the Lunar Transportation System. Therefore, the need for an abort system to protect the man during the "unreliable" portions of the lunar mission is accepted.

A review of the proposed techniques and equipments to provide a "full abort" capability has shown that due to payload limitations this is not practical during the early lunar missions. Thus a reasonable element of risk will be involved. In order to decrease this element of risk and to understand where it occurs the lunar mission has been divided into six time periods. These time periods are as follows:

a. Earth ascent.

- b. Earth-moon transit.
- c. Lunar terminal.
- d. Lunar ascent.

TRITL

information affecting the eatie

مسمامه مروري ويؤكرونه المتوقعة المترافع والمعادية والمرام المراجر المقتص والمراجع والراري والمراجر المراجر الم

- e. Moon-earth transit.
- f. Re-entry.

The development and test philosophy for this program is to launch the manned systems as early as possible in the program, but in an unmanned status. This will provide experience and allow the system to be checked out and "man-rated" before the first manned flight. It also means that the Ismex Re-entry Vehicle will be used for orbital and circumlunar flights prior to the lunar landing and return flight. The propulsion systems used for these early flights will be used throughout the program and the experience gained from each flight will increase the probability of success in reaching the final lunar landing and return objective. Also these propulsion systems will be used concurrently in other programs and at the time of man-rating will possess greater launch experience than can be expected for the largest booster of the Space Launching System. This would indicate that a larger number of unmanned flights should be scheduled for the larger full boost system than for the early flights. It also points out the need for a sophisticated Earth Ascent Abort capability during the first manned lunar landing and return flight.

WDLAR-S

States within the

[....

•

In providing an abort philosophy for the Lunar Program it should be noted that the Lunex Re-entry Vehicle, the Lunar Landing Stage and the Lunar Launching Stage all possess inherent abort capability if utilized properly during an emergency. With sufficient velocity the re-entry vehicle is capable of appreciable maneuvering and landing control to provide its own recovery system. The Lunar Launching and Lunar Landing Stages possess an appreciable Δv capability that can be used to alter the payload trajectory to better accomplish recovery of the man. However, in either case the maneuvers will have to rely on computing techniques to select the best possible abort solution for any specific situation.

With this background, and with the understanding that in a future final design effort "full abort" may be required, the following abort design objectives for the Manned Lunar Payload are presented:

a. Earth Ascent Phase

(1) On Pad.

Full abort system will be provided.

(2) Lift-off to Flight Velocity for the Re-entry Vehicle.

Full abort system will be provided.

(3) Flight Velocity for the Re-entry Vehicle to Escape Velocity.

The basic Manned Lunar Payload will provide the abort capability.

b. Earth-Moon Transit

(1) Injection

Abort capability to compensate for injection error is desired as part of the basic Manned Lunar Payload. Computing, propulsion, etc., capabilities should be designed into the basic system to provide for the selection of the optimum abort trajectory.

JDLAR-S-458

This decrement centralise information affecting the national defense of the United States within the neuring of the Explorage Laws, Title 18. U.S.C., Section 293 and 294, the transmission or revolution of which in any memory to an unauthorized person is prohibited by law.

Abort capability during Earth-Moon transit is desired for the Re-Entry Vehicle by means of a direct earth return, earth orbit, or circumlunar flight and earth return. Circumlunar flight generally requires the least \triangle v, but the actual selection of the optimum trajectory should be accomplished when required by a computing capability, and executed by the Lunar Paylond.

c. Lunar Terminal

. .

> This type of abort generally results from loss of propulsion or control of the Lunar Landing Stage. Where possible the Lunar Launching Stage will be used to attain a direct or circumlunar trajectory that terminated in an earth return. When this is not possible the Lunar Launching Stage will be used to accomplish the safest possible lunar landing. Recovery of the crew will not be provided in this system and selection of the above alternatives will be accomplished automatically on-board. Crew recovery will be provided by another stand-by Lunar Transport Vehicle.


d. Lunar Ascent

Naximum inherent reliability by overdesign of components and systems in the Lunar Launching Stage seems to be the most logical approach for this phase due to the extreme weight penalty imposed by a separate abort system.


The early missions will be faced with the highest risk, but as a facility on the lunar surface is developed, a rescue capability and the addition of an abort capability can be developed. No specific abort system will be provided for this phase, but consideration should be given to the possibility of future lunar modifications to provide for abort.

e. Moon-Earth Transit

This would generally be associated with a gross trajectory error, or loss of control on re-entry. The only solution is to utilize the on-board capability that remains to achieve an earth orbit. After achieving orbit an earth launched rescue mission would be initiated. This approach requires no additional abort system to be provided for this phase.



This decrement contains information affecting the actional defense of the United States within the mounting of the EssionAble Lows, title 18, 11, 64. Section 2013, and 2014, the beam instance mountained which in one mountained to be down.



f. Re-entry

Exceeding re-entry corridor limits, or loss of control could cause an emergency where abort would be desirable. Should sufficient $\triangle v$ remain from the over-design of the lunar launch stage, and not be used during Moon-Earth transit this would be used to attain an earth orbit where rescue could be achieved. No separate abort capability is required for this phase, but availability of propellant should be considered.

2.5 EXPEDITION PLANNING

م مرجعة بخير

- - -

- 20 States - 199

A detailed plan must be prepared for the complete Lunar Expedition operation. This plan must start from the first time man lands on the lunar surface and account for every single effort, or objective he is to accomplish during his stay on the surface. A crew of three men will be sent into a new and hostile environment where rescue or assistance from other human beings will be extremely difficult, if not impossible, for the first mission. Time will be at a premium and all items of equipment must be planned, designed and delivered in the Cargo Payloads so that they can be used in the easiest possible manner.

The procedures for first exploring the surface and then for constructing the expedition facility must all be derived, demonstrated and proven by earth operations prior to attempting the desired operation on the moon. An environmental facility that simulates the lunar surface with sufficient work area to test out equipment and procedures will be required.

The actual landing operation and the first effort by men on the surface requires detailed data about the moon's surface. The following chart represents the best available data. The chart is a portion of a Lunar Sectional having a scale of 1:1,000 (1 inch equals 16 miles) produced by the USAF Aeronautical Chart and Information Center, St Louis, Missouri. Present plans call for the eventual production of 144 charts to cover the complete lunar surface.

The best photographic resolution to date is around one-half mile on the lunar surface, which provides adequate data for charts having a scale of 1:1,350,000. Good astronomical telescopes can be used to improve on the photographic data and obtain sufficient detail to prepare sectional charts like the one included. However, larger

	2.11	WDLAR-S-458
Comment and Safet	FIAL _	۰ ي.
	SEEDER	

This deciment contains information effecting the national defenses of the United States within the meaning of the Espionage Laws, Title 18, U.S.C., Section 793 and 794, the transmission or revelation of which in any manner to an unauthorized person is prohibited by lew.

> الم الم الأهل بالا المركب المعالية المحاصية المحاصية المحاط المحاط المحاط المحاط المحاط المحاط المحاط المحاط ا المحاط المحط المحاط المحط المحط المحاط المحاط ال

.

.....




ſ

C-

CONTIDE AL CONTRACTOR

scale, accurate lunar charts will be required to complete detailed plans. Data can be obtained for such charts from a lunar orbiting photographic satellite which will provide sufficient resolution and overlap to enable stereographic compilation of contours and elevations. The NASA proposed Lunar Orbiter program is a possible source of the required data.

Planning for construction of the expedition facility can begin only after detailed surface information becomes available. Examination of returned lunar core samples will be necessary before plans can be completed.





يوند :

. .

1.11

. . . .

SECRET

WDLAR-S-458

1.14

Constant and a subscription of the second second

This decument contains information effecting the national defense of the United Status within the meaning of the Exploringe Lows, Title 18, U.S.C., Section 793 and 798, the transmission or revelation of which in any manner to an unauthorized person is prohibited by few.

USAF LUNAK CHAKI

SCALE 1:1,000,000

PUBLISHED BY THE AERONAUTICAL CHART AND INFORMATION CENTER, UNITED STATES AIR FORCE ST, LOUIS 18, MO.



KEPLER

LAC 57

.

1.

 ~ 2

100

Mercator Projection Scale 1:1,000,009 at 11*09*45**

IST EDITION DECEMBER 1960

NOTES

This chart was prepared with advisory assistance from Dr. G. P. Kuiper and his collaborators, D. W. G. Arthur and E. A. Whitaker.

CONTROL

The position of features on this chart was determined through the use of selenographic control established primarily from the measures of J. Franz and S. A. Saunder, A collated listing of this control was published under the auspices of the International Astronomical Union in 1935. (Named Lunar Formations - 8Jagg and Möller).

VERTICAL DATUM

Vertical datum is based on an assumed spherical figure of the moon and a lunar radius of 1738 kilometers. The datum plane was subsequently adjusted to 2.6 kilometers below the surface described by the 1738 kilometer radius to minimize the extent of lunar surface of minus elevation value. Gradients of major surface andulations were established by interpolating Schrutko - Rechtenstamm computations of J. Franz's measurements of 150 moon craters. The prabable error of comparative elevation values is evaluated at 1000 meters. Vertical datum, so established, is considered interim and will be refined as soon as an accurate figure of the moon is determined.

ELEVATIONS

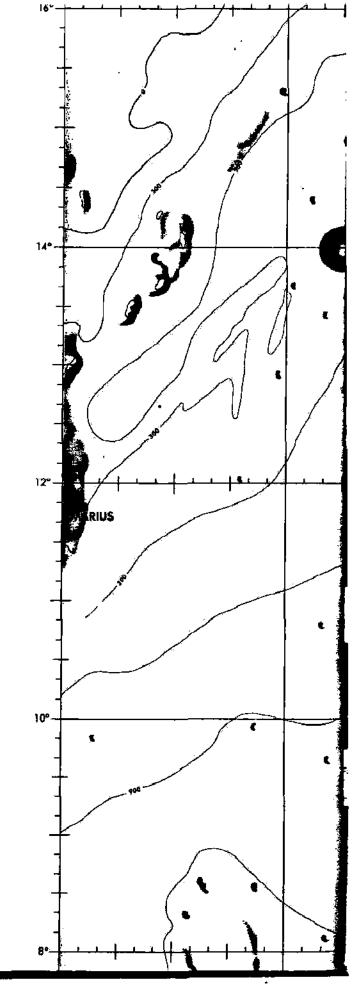
All elevations are shown is meters. The relative heights of crater rims and other prominences above the matia and depths of craters were determined through photographic measurement utilizing the Z. Kopal and G. Fielder Shadow Progressian Technique. Relative heights that established, have been referenced to the assumed vertical dotum and have been integrated with the gradients of the surface undulations. The probable error of the localized relative heights is 100 meters. Inherent with measuring technique used, relative height determinations in general E-W direction are more occurate than in the N-S direction.

Rim (referenced to Datum)------ 300

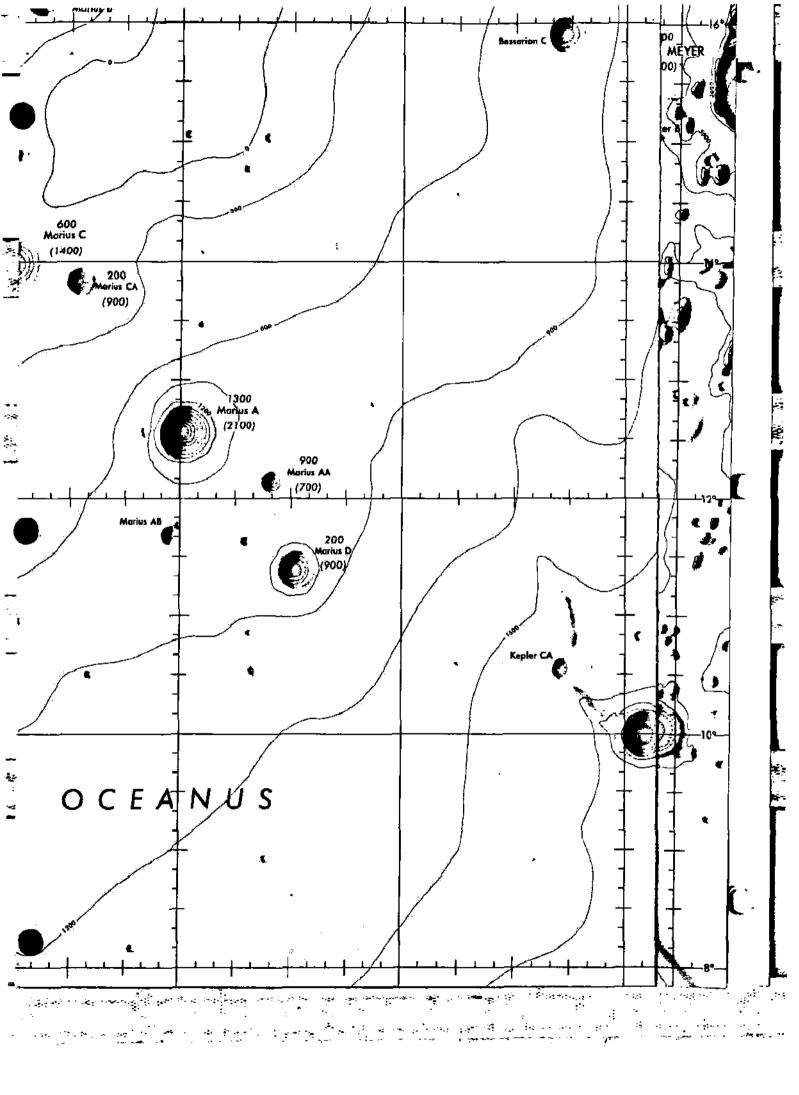
Depth of crater (rim to floor)----- (400)

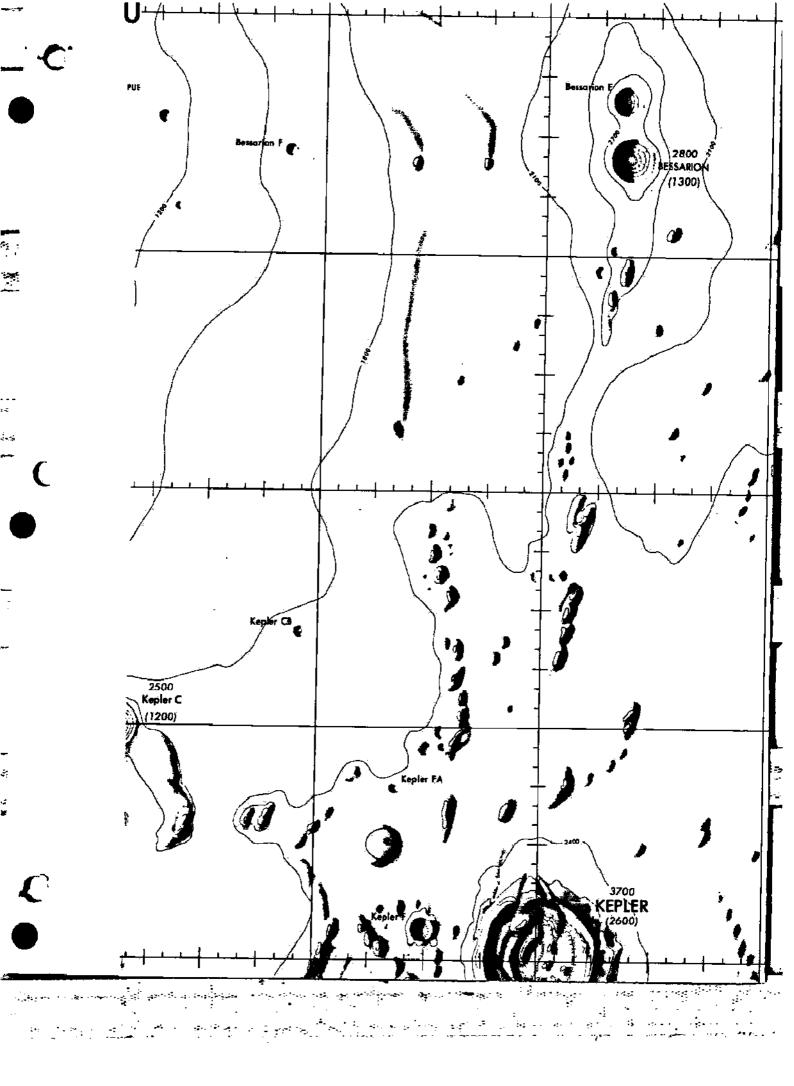
CONTOURS

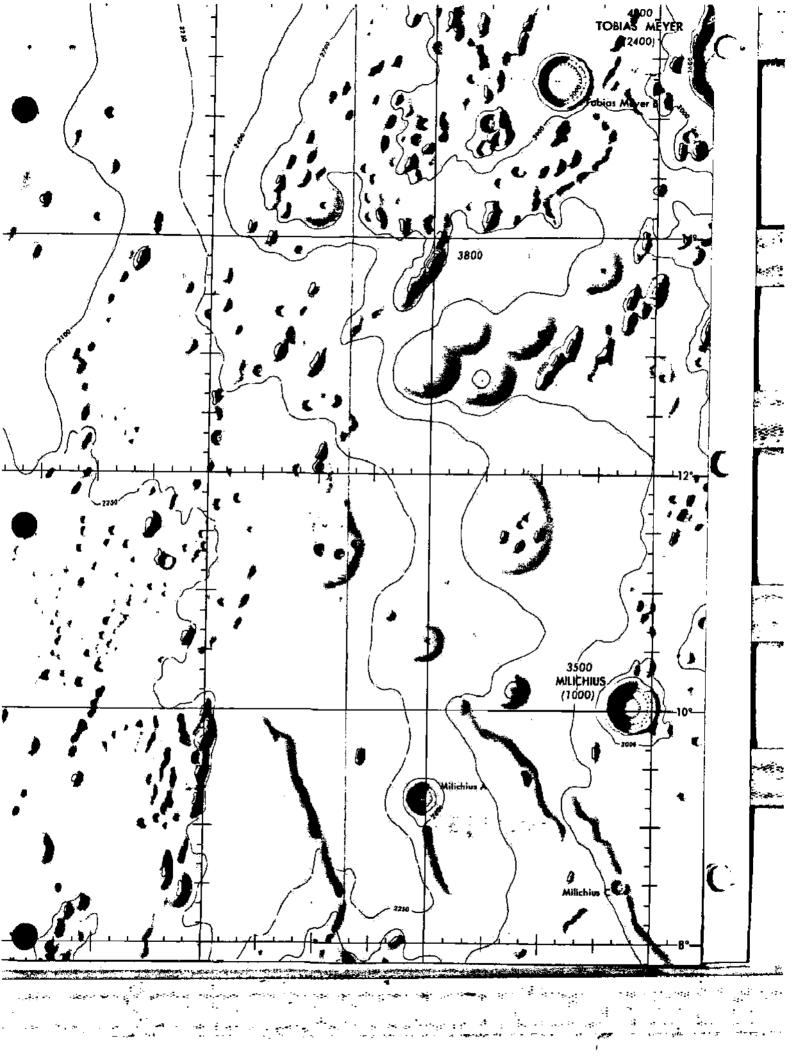
All contours are approximate Contour interval ju 300 meters Supplementary 150 meters




ريونية جرور ألي. مور anayyana 🖓 👘 👘 - -----بالمعادية والمراجع والمحيو - 24 2 . -· .










-----2 : 2

(

(




SECTION III

MASTER SCHEDULES

LUNAR EXPEDITION (U)

(LUNEX)

.



C

(

C

- 2 - 1-7, -7

•

RECORD OF CHANGES

CHANGE NO.	DESCRIPTION OF	CHANGE	date of Cean	CE REFERENCE TO BABIC PART
			• 	
			, , ,	
		1 1 1		
			· •.	
		1		
	2 s - 1 - 1 - 1 - 1 - 1 - 1 - 1 - 1 - 1 -			
		d. Be British British		200 a.
	-			
	i 1 1	, 1 1-2-1-2-1-2-1-2-1-2-1-2-1-2-1-2-1-2-1-		
			•	
		•.	·	
			•	
			1	
k	ريميني يوني مريميني يوني		The Contract of the Contract o	
CON		L 3.2		WDLAR-S-L
	_			
			- 14 m	

INDEX 29 82 3 TITLE PAGE 3.1 RECORD OF CHANGES 3.2 INDEX 3.3 3.0 INTRODUCTION 3-5 3.1 MASTER PROGRAM PHASING CHART 3.5 3.2 LUNAR EXPEDITION PROGRAM SCHEDULE 3.6 3.3 LUNAR EXPEDITION MANAGEMENT MILESTONES FY62-FY63 3.6. 3.4 LUNAR EXPEDITION TEST SCHEDULE 3.7 3.5 LUNEX SPACE LAUNCHING REQUIREMENTS 3.7 3.6 PERSONNEL AND TRAINING 3.8 3.7 LUNKX CIVIL ENGINEERING FACILITIES SCHEDULE 3.8 ATTACHMENTS III - A LUNAR EXPEDITION MASTER PROGRAM SCHEDULE III - B LUNAR EXPEDITION PROGRAM SCHEDULE III - C LUNAR EXPEDITION MANAGEMENT MILESTONES FY62-FY63 III - D LUNAR EXPEDITION TEST SCHEDULE 111 - E LUNEX SPACE LAUNCHING REQUIREMENTS 111 - F LUNEX CIVIL ENGINEERING FACILITIES DEVELOPMENT

111 - G LUNEX TRAINING SCHEDULE

FROGRAM

3.3 WDIAR-S-458

This document contains information affecting the national defanic of the United States within the mooning of the Esplanoga Lows, Mite 18, U.S.C., Section 293 and 294, the transmission of revelation of which in any manner to an unauthorized person is prohibited by law.



3.0 INTRODUCTION

C.

-

10.00

÷.

. . . .

and the second second

The establishment of the Lunar Expedition Program as a National objective will provide a worthy goal for the United States industrial and governmental organizations. The Lunar Expedition program has been based on extensive study, design and research work during the past three years.

A lunar Expedition program will require the use and centralized control of a major portion of the present military space capability. This will have the effect of giving the military program a scheduled long-range objective, and still provide useable military capabilities throughout the period. As an example, manned re-entry vehicles for orbital operations will be available in early 1965. This will be followed by a manned lunar re-entry vehicle in 1966.

Propulsion and Space Launching systems will be required to support the LUNEX program. This program will set orbital and escape velocity payload requirements ranging from 20 to 350 thousand pounds in a 300 mile orbit and from 24,000 to 134,000 pounds at escape velocity. This capability will be obtained at an accelerated pace for the LUNEX program and as a result the same capabilities will be available for military use much earlier than could be achieved if the start of the development programs had to be justified at this time entirely on the basis of military usefulness.

The accomplishment of the LUNEX program will require maximum use of several presently programmed efforts and reorientation of others. The major programs of direct interest to the Lunex are the SAINT and BOSS programs. Therefore, these efforts have been coordinated and integrated with the LUNEX program. The BOSS shots will provide the necessary orbital primate test data to allow the manned life support package for the Lunex Re-entry Vehicle to be designed. The SAINT unmanned and manned program will provide additional orbital information on rendezvous, docking, and personnel and fuel transfer. In the event that the direct shot approach for the Lunar expedition requires reorientation in future years to use orbital assembly techniques this capability will be available from the SAINT program.

3.1 MASTER FROGRAM PHASING CHART

This schedule presents the integrated military program required to accomplish the lunar Expedition mission and to develop techniques for operating in the earth orbital and lunar areas. It was prepared to indicate the interface between this Lunar Expedition System Package Plan and the Space Launching System. The major national objective of this integrated program is to land men on the moon and return them in August of 1967.

---and a constant to be and firm WDLAR-S-458 3.5

This document contains information effecting the national defense of the United States within the meaning of the Espionage Laws, Sinte 18, U.S.C., Section 793 and 794, the transmission or revelation of which in any manner to an unauthorized person is prohibited by laws

CONFIDENTIAL

3.2 LUNAR EXPEDITION PROGRAM SCHEDULE

This schedule presents the major items to be accomplished as a result of the LUNEX program. The costing as shown on the schedule does not include the cost of developing the Space Launching System since this is provided under a separate System Package Plan. However, the cost of purchasing the flight vehicles is included.

The major "prestige" milestones of the program can be summarized as follows:

First Manned Orbital Flight
(3 Man Space Vehicle)April 1965First Lunar Landing (Cargo)July 1966Manned Circumlunar FlightSept. 1966Manned Lunar Landing & ReturnAug. 1967Permanently Manned Lunar ExpeditionJan. 1968

3.3 LINAR EXPEDITION MANAGEMENT MILESTONES FY62 - FY63

This schedule indicates the major LUNEX program efforts required during fiscal years 1962 and 1963. The time allocation for management and Ai 'orce technical evaluations have been kept to a minimum in order to meet the end objective of "man on the moon" in August 1967.

Several critical major decisions are required and are summarized below:

Program Approval & Funding	July 1961
Development-Production Funding	Dec. 1962
Design Concept Decision	Jan. 1963
Approval for Herdware Go-Ahead	Feb. 1963

Delays in providing the funding indicated, or in receiving notification of decisions required, will have the direct effect of delaying the end objectives. This problem could be effectively solved by a streamlined management structure having a minimum number of reviewing authorities. The present AFSC procedures are a step in the right direction but, more direct channels are, desirable at the higher command levels.

WDIAR-S-458

3.6

This document contains information effecting the national delense of the United States within the meaning of the Espionage Laws, Title

18, U.S.C., Section 793 and 794, the transmission or revelation of which in any mannier to an unauthorized person is prohibited by law.

TRIDENT

a star i sa ta a

E

• (

.

3.4 LUNAR EXPEDITION TEST SCHEDULE

This schedule presents the major test items required for the LUNEX program. Upon completion of the program manned transport and unmanned cargo vehicles will be available to support the Lunar expedition. The cargo vehicle will be capable of transporting approximately 45,000 pound "cargo packages" to the lunar surface for supporting the expedition. This same vehicle would be capable of transporting future military payloads to the lunar surface to support space military operations.

. بېرې ۲۰

A detailed high-speed re-entry test program and an abort system test program is scheduled to provide basic re-entry data and to insure the safety of the men in the Lunex Re-entry Vehicle.

Prior to the first "manned lunar landing and return" flight, a series of test and check-out flights will be required. These will initially consist of orbital flights, and then very high altitude (50,000 miles or more) elliptical flights for testing the vehicles under re-entry conditions. When these have been completed, the first flights will be made around the moon (circumlunar) and return to an earth base. With a completely man-rated vehicle, and urmanned lunar landing flights completed, man will then make the first landing on the moon for the purpose of selecting a site for the Lunar Expedition Facility.

3.5 LUNEX SPACE LAUNCHING REQUIREMENTS

The purpose of this schedule is to summarize the space launching vehicle requirements and indicate when the launches will be needed.

The THOR-ABLE-STAR boosters will be used for the re-entry test program. The Space Launching System boosters designated as A, AB and BC, and solids as required, will be needed as indicated and their payload capabilities are estimated as follows:

Booster	Payload
A 410	20,000 pounds (300 mile orbit)
AB 825	87,000 pounds (300 mile orbit)
AB 825	24,000 pounds (escape velocity)
BC 2720	134,000 pounds (escape velocity)

WDLAR-S-458

الالالا المتحدين وعشتهم مروسا مسمار



This document contains information offecting the national defense of the United States within the meaning of the Espionage Laws, Title 18, U.S.C., Section 793 and 794, the transmission or revelation of which in any manner to an unauthorized person is prohibited by law.

A CARLENS AND AND

LAT

. .

3.6 PERSONNEL AND TRAINING


The Lunar Expedition program will require military personnel and a military training program. Details of this program are presented in Section IX and summarized on the Lunex Training Schedule included in this section.

The number of personnel required will increase from a limited staff in the early Program Office to a total of 6,000 personnel in the active expedition year. This total does not include "in plant" contractor personnel which is estimated to be on the order of 60 thousand.

Training of military personnel to meet the requirements of the LUNEX program will be done by contractor and military training personnel. Maximum use will be made of program equipment when it can be scheduled for training purposes and in addition, allocation of production equipment is necessary to meet training requirements.

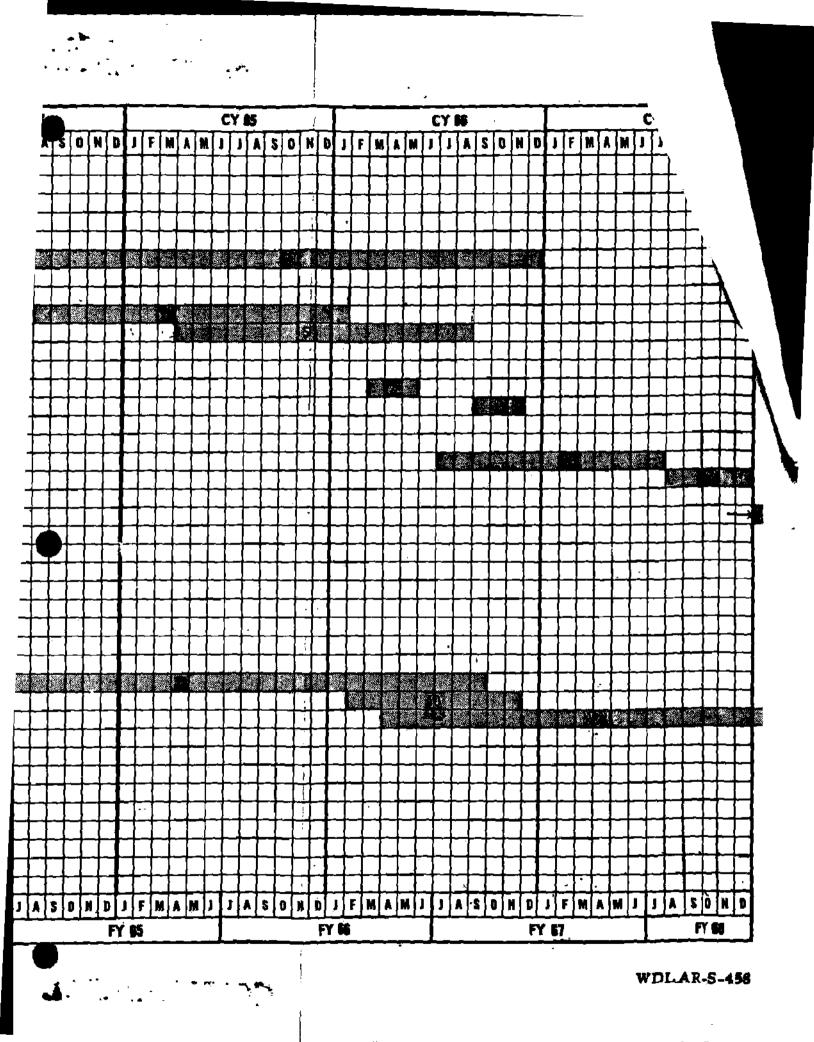
3.7 LUNEX CIVIL ENGINEERING FACILITIES SCHEDULE

The facilities development and construction program is shown on this schedule. The first item to be accomplished is a site survey to determine the extent that the LUNEX program can be supported by AMR and PMR. When this has been accomplished it will be possible to determine if the early LUNEX test launches can be accomplished by using present facilities. Full consideration will be given to the possibility of building the Lunex Leunch Complex as an expansion of the AMR or PMR. A more detailed presentation of the facilities program is contained in Section VIII Civil Engineering.



18, U.S.C., Section 793 and 794, the transmission or revelation of which in any manner to an unauthorized person is prohibited by law.

	PROGRAM SCHEDULE								C	Y	12					Γ				
-		TOTAL	PRIOR	Ľ	ſ	M	A	M	1	1	٨	S	0	N	D	Ŀ	F	M		1
1	HIGH SPEED RE-ENTRY TEST									<u>.</u>		<u>Si</u>			Ŵ					Sector S
-	BOSS SUPPORT														\vdash			Su		No. of the local distribution of the local d
-	ABORT SYSTEM TESTS		<u> </u>		-								-	E	Ŀ	╞				-
-	ORBITAL													$\frac{1}{2}$			$\left\lfloor \cdot \right\rfloor$		-+	-
-	MANNED																		-	-
-	CIRCUMIUNAR		 												-	$\left[- \right]$			-	
-	UNMANNED MANNED							Π	_							F	H	7	-	•
-	LUNAR LANDING & RETURN																	-+		-
-	UNMANNED MANNED															-			4	•
-	LUNAR EXPEDITION															-			+	•
																F	┝╌┨	4	╡	•
د _	· · · · · · · · · · · · · · · · · · ·																┟╼╊		╶┼	-
ء: ع	<u></u>																┝╼╊	-+ -+	╶┼	
نہ -	BOOSTER REQUIREMENTS RE-ENTRY TEST	╺╼╴┼╌╌╌																		- 24
-	A-410		┼╾╌┨			╾┥		┝╼┨										_		
2 4	BC-2720	 				┝╼┥	_					┝╼┥					┝╴╉ ┝╼╄	-+	+	•
<u> </u> 					_												┝╶╋ └─┨	╉	╉	•
-		<u> </u>						╶╴┨									┝╼╁	+	+	-
-						╡					4							╧	╈	
-	·····				-		_	-									┝╍╂	╧╋	╈	
-				1	F	M	A	M	1	1	A	s	0	N	D	1	F	M		,
						F	ſ	Ľ.		1					F	YS	3		-	ĺ





Ę

1

1

and a second providence of the second s

C



CHART III-B

LUNAR EXPEDITION PROGRAM MILESTONE SCHEDULE

										-			ĊA	LE	ND	AF	t
		19	6 1			19	62			19	63			191	54	Τ	
PRELIMINARY DESIGN COMPLETE (LUNEX PAYLOAD)		3	ξ				I	I								\Box	
PROGRAM APPROVAL AND FUNDING			$\langle \rangle$						ĺ							Ĩ	
ENGINEERING DESIGN AND MOCK-UP	\Box			ζ	Σ	L		Ŋ		Ι				[]		Т	
INITIATE HARDWARE PROCUREMENT						Ι		–	14	1						Τ	
RE-ENTRY VEHICLE (90% ENG REL)	\square								Γ	Γ	ľ	[]		[]		Ι	
LUNAR LANDING STAGE (90% ENG REL)	Π											Γ				Ω	
FIRST MANNED ORBITAL FLIGHT													<u> </u>		ſ	Т	
CARGO PAYLOAD (90% ENG REL)	Π													Π	T	T	
LUNAR LAUNCH STAGE (90% ENG REL)			-											Π	Т	Т	
FIRST LUNAR LANDING (CARGO TEST FLIGHT)																T	
MANNED CIRCUMLUNAR FLIGHT															Τ	Т	
SPACE LAUNCHING SYSTEM FLIGHT QUALIFIED	Ι															T	
MANNED LUNAR LANDING AND RETURN																Τ	
PERMANENTLY MANNED LUNAR EXPEDITION								_							1]	_
LUNAR EXPEDITION FUNDING REQUIREMENTS (MILLIONS)			-			2	7	L_	-	11	2	Ц		35	0	╉	



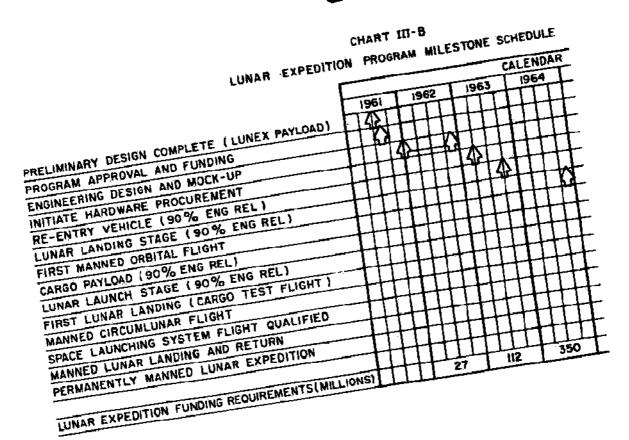
FILENTAL

CONFIGENTIAL

E C D E

- 7

تحذ



. .

ŀ

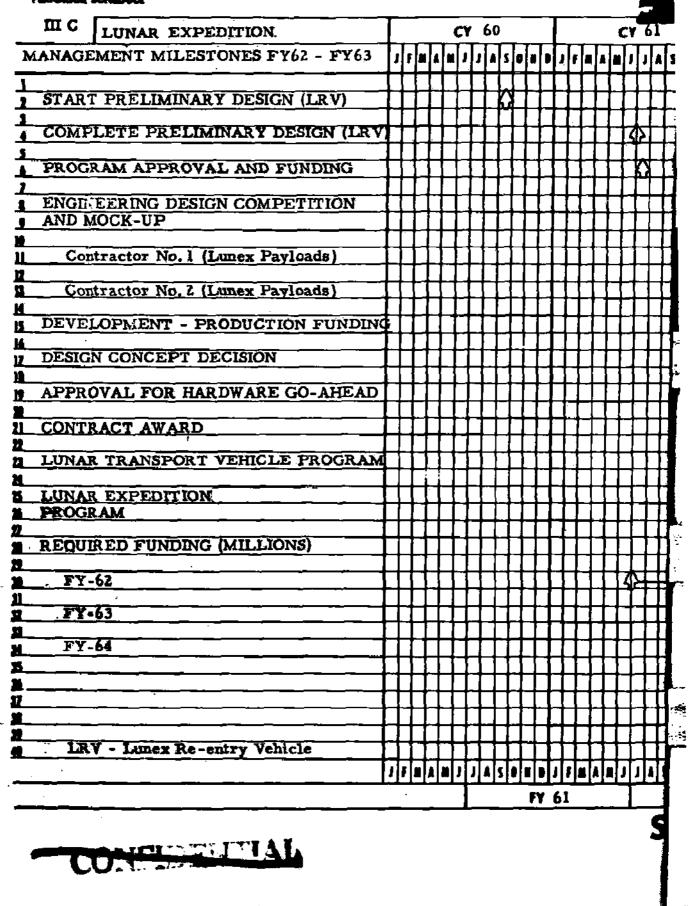
11.12

1

and have a set	

PROGRAM SCHEDULE

16



-C0	R	A FRANK	AL

Ç,

(

6

a series and a series of the s

III D LUNAR EXPEDITION				_	(:Y	-6	1				ĺ					Ċ¥	-(52
TEST SCHEDULE	J.	ļ,			ji ji	J	1	Ŋ	sli			Ţ	Ţ	1	1		J	J	A
HIGH SPEED RE-ENTRY TEST	-+	┢	╉┥			-	H	1	╈	+	-	t	╈	╈	╈	┢┑	Η	-	
25,000 - 35,000 ft/gec		╀	\mathbf{H}		H		┝╋	ϯ	╋	+	ϯ	╈	t	ϯ	ϯ	┢╴	Η		-7
(Sub-Scale)		┢	H				-+-	╋	╉	╋	╋	╋	╋	╋	┢	┢	Η		
35,000 - 45,000 ft/sec		┢	┢┥			-	+	╋	╉	╉	╈	╉	╈	╉	╀	┢	Η	-	
(Sub-Scale)		┢	H	Н	H	-1	╺╂	╉	╉	t	╋	t	╉	╋	┢	┢	H		H
		╉╌	╉┥			┥	+	╋	╉	╉	╋	╉	╉	╉	┢	┢			╶╋
LUNEX RE-ENTRY VEHICLE	-+-	ŕ	H	Η	┥	-1	╉	t	╉	╉	╋	t	╉	╉╴	+	Η	H	-1	-#
	-++	╋╌	Н		H	-	╈	t	╉	╞	╋	╉	÷	╋	╉┥		Н	-	-#
Static Test	╼╉┪	⊢		Н	┥	-†	╉	t	╈	╉	┢	╉	╉	╋	╉┥		H		-#
Eng., Lab., and Gnd. Test		┢	\vdash		┥		4	╉	╈	╉	╋	╉	╉	╉╌	╉┥	-	┝┥	-	-+
<u>Prototype Drop Test</u>	╼╂┤	┠╴	⊢┤		╉	┥	╉	╉	╉	╉	+	ł	╉	╀╴	H	Η	H	-	╶╢
Manned	╾╊┤	┢	H		╉	┫	-+-	╉	╋	╉	╋	t	╈	+	┫	Η	H	-1	╶╢
Orbital		┝	H	Ч	╉	┥	-†-	$^{+}$	╉	╀	+	t	╉	†-	H	Η	H	-	-#
Unmanned	╶╂┤	┝	H		┥	┫	╉	t	╈	t	┢	t	╋	╋╌	Η	Η		-	-#
Manned	-+-		┝┤	-	+	╉	+	ϯ	+	t	ϯ	┢	+	ϯ╴	H	Η	H	┪	-#
Circum Lunar	-++	-	╞╴╋	- +	╉	┥	╉	t	╉╴	┢╸	╋	ł	╋	╋╌	H		-+	1	-#
Unmanned	╼╊┨	-	┝┤	┫	╉	╉	╋	╉	╋	╋	╋	t	╈	╋╌	╉┥		┢	┥	
Manned	f-f		H	H	╉	f	╉	t	╋	f	t	ł	╋	f	H	-	╉	f	-#
Lunar Landing and Return	-++		┝─╋	┥	╉	╉	╋	t	╋	┢	╋	┢	╀	t-	H		╉	┫	-+
Unmanned	-++		┝╋	┥	╉	┥	╋	t	-∱-	t	╀	Ł	┢	┢	H	┫	4	╉	-#
Mained	╼╋╉			╡	╋	┥	+	t	╋	t	╋╴	t	┢	┢─	┢┥		╉	╉	-#
Lunar Expedition	-++		┝╼╋	4	╈	1	-+-	t	╈	t	ϯ╴	t	┮	t	-	+	╉	1	-11
	-++			╉	╉	1	╈	┢	╈	t	╋╌	t	t	┢╼	H	-	╈	1	-11
CIRCUMLUNAR PROPULSION STAGE	-++	÷	+	+	\dagger	1	+	t	╋	t	┢	t	t	1	H	-†	+	┥	1
Eng., Lab., and Gnd. Test	-++		H	╉	╉	┫	╈	╞	╋	┢	┢	t	┢	t	H	┪	╈	╉	-+1
Orbital Check-out	-++			┢	╈	1	+	t	╈	ϯ	1-	t	ϯ		H	-†	+	1	11
Circumlunar	-11			1	╈	╋	╈	t	╈	t	t-	┢	t	H	H	╉	╋	1	11
Unmanned	-††		H	+	╈	1	+	ſ	1	╞	t		t	Ħ	Ħ	-†	╈	1	11
Manned	-11		-	1	T	╋	1-	ŀ	┭	F	T	r	Г	П	H	┪	1	1	1
			T	Ť	T	t	╈	t	1-	t	T	1-	T	H	H	┓	↑	1	11
LUNAR LAUNCH STAGE	-††	1		t	T	t	1-	T	┮	F	М		T	П	M	Ť	T	Ť	1
Eng., Lab., and Gnd. Test			↑	Ţ		t	T	ſ	T	F			Г	H	H	_†	╡	t	
Earth Launch Test	-11	1	T	Ť	T	Ţ	1	Γ	Т	Γ	Γ	Γ	Ī	П	Π	T	T	T	1
Orbital Check-out	- 🕇 🕇		T	ţ	T	t	1	ſ	T	Γ			Г			1	T	T	1
Lunar Launch	-++	┫	1	1	1	1	1	t	1	r	t	r		Н	H	7	T	T	11
Unmanned	-††	1	╈	1	Ť	t	╈	ſ	T	Γ	t	F	T	Н	$ \uparrow$	1	t	T	† [
Manned	-11	1	1	1	Ť	t	\mathbf{T}	T	1	F	t		Г	Н	H	7	1	t	11
Lunar Expedition	-††	1	T	T	T	Ţ	1-	Γ	Г		Π		ſ		T	T	Ť	T	1
	-11	1	T	1	Ť	Ť	1	Г	T	Γ		Γ	Π	Π	T	1	Ţ	T	1
(Continued)	-11	Ť	T	t	T	T	Т	Γ	t		Г		Γ			T	T	T	T
		, İ		1,		,t	1	Ī.		,		,				Ţ	J.	Ţ	Ţ
	-1-1	<u>'</u>	-1'	1	1.	ť	1	Ľ			ι γ	_		-1	-1		4	1	4

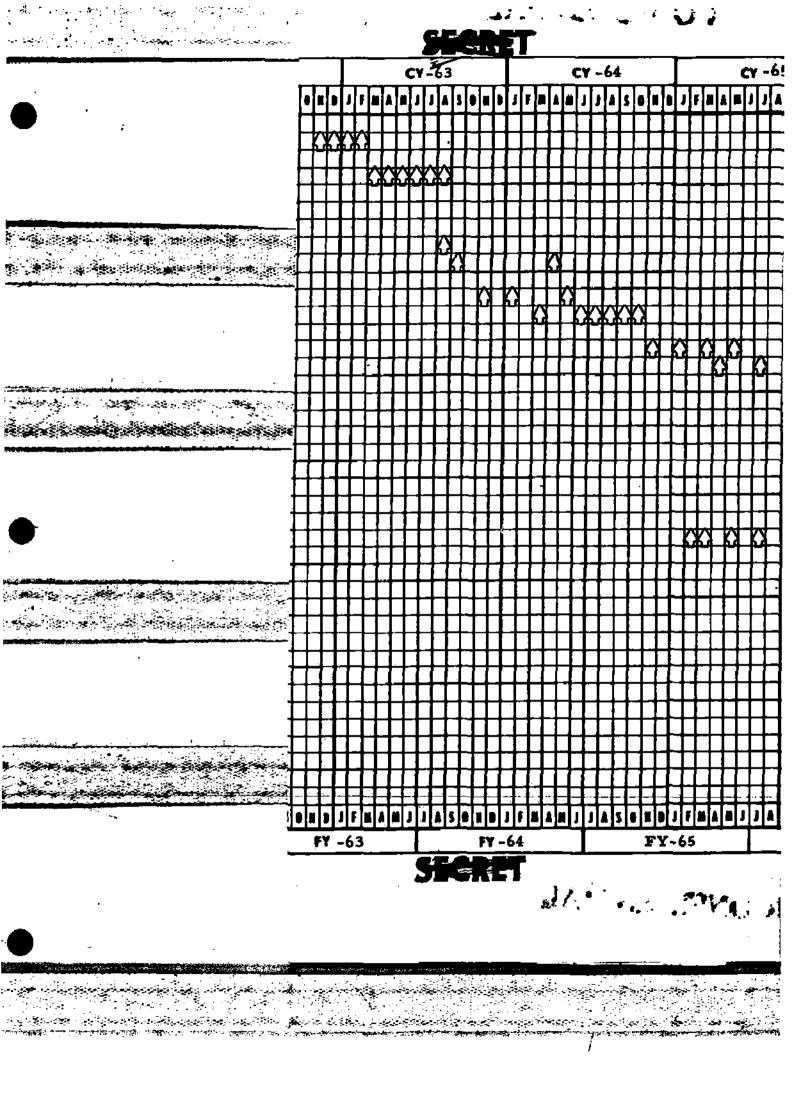



and the second
الم م مصنون من موادري

- -


.

-**T**





		+	┦	+			Ļ	+	Ļ		+	+	+	Ŧ	+	╉	┞	Ц	-
<u>A-X</u>			1	1	1	Ţ	L	T	T	Ţ	Ţ	T	1	t	Ţ	Ţ	1	П	
Recovery Ceiling Test		1	_†	1	1	ϯ	t	ϯ	t	t	t	T	t	\dagger	t	ϯ	┮	H	
A-X	-++	┫	1	╉	+	ϯ	t	╋	t	┢	t	\dagger	╋	+	╋	╋	┢	H	-
Powered Flt. Separation	-++	╉	╉	╉	╉	╋	╋	┢	t	╋	$^{+}$	ϯ	╉	╉	╋	╋	┢	╉┥	-
Pad Escape	{-†	-+	╉	╉	╉	╋	╋	╋	╉	┢	╉	╋	╉	╉	╋	╉╌	╋	⊢	┝
Abort Vehicle Flight Test	╶╂┦	┥	╉	╉	╉	t	╉	╉	t	╉	╉	╋	╋	╉	╉	╋	╉	┢	\vdash
BC-2720	╌╉┼	Ŧ	┥	╉	╋	╋	+	+	╋	╉	+	╋	+	╉	╉	╉	┢	╉┤	⊢
A-410 AB-825	-++	╉	╉	+	╉	╉	╉	╋	╉	╋	╉	╇	+	╉	╋	╇	╉	⊢	┝
	╶┨┦	┥	┥	┥	╉	╋	╉	╀	╀	╉	╀	╋	╉	╀	╉	╀	╋	┢╌	┝
Unmanned-Closed Loon	-{+	╉	╡	┽	╋	╉	╋	╉	╀	╀	╉	╋	╉	╋	╉	╉	╀	╋	┝
	╾╂╍╉	╡	┥	╉	╉	╉	╋	╉	╀	╋	╉	╋	╉	╉	╋	╀	╋	┢	-
	┥┤	-1	┥	4	╉	╉	╋	╋	╀	╋	╉	╉	╋	╉	╋	╀	╀	╀─	┝
A -410	╌╂┥	┥	-{	┥	┿	╉	╋	╋	╉	╀	╀	╉	╇	╉	╉	╉	┢	┢	┝
Inmanned-Open Loop	╌╂┦	⊢	┥	┥	╉	╉	╇	╋	╋	╉	╉	╇	╉	╋	╉	╉	┢	╉─	┞
Captive Firing Tests Flight Tests	_╂╂	4	-	┥	╉	╉	╀	╉	╀	╋	╉	╀	╉	╋	╉	╉	╋	┢	┡
Reliability Demo. Tests	╶╶╁╶┧	+	┥	┥	╉	╉	╉	╉	╀	╇	╉	╉	╉	╉	╇	╀	╀	╀	┞
Eng. Lab. Overstress Tests	-++	4	-	+	-	╇	╇	╋	╇	╀	╉	╉	╇	╉	╉	╉	╇	╉╌	┞
Auto. Sensing and Initiation Sys.	╺╌╉┦	4	_┨	4	-+	+	╇	╇	╀	╋	-[-		╉	╉	╉	╀	╉	┢	┞
ABORT	╶╼╋┥		┥	-+	╇	╉	╇	╉	╇	╇	╁	╇	-	╇	4	4	╀	╇	┞
		\mid		-	4	╇	╉	╋	∔	╉	∔	4	∔	╉	4	╇	4-	╇╌	Ł
Lunar Expedition		H	_	4	4	4	4	╇	4	+	4	4	4	╇	4	4	╇	╇	Ł
Lunar Landing		\square			+	4	∔	∔	╁	+	┦	∔	4	╇	┦	∔	╉	╀	Ļ
Orbital		Ц		\square	-	1	4	∔	1	+	4	1	1	∔	4	1	+	∔	Ļ
Eng., Lab., and Gnd. Test		\square		\square	4	∔	4	╉	∔	∔	╇	╞	┛	╇	4	+	╇	╇	Ļ
CARGO PACKAGE CONFIGURATION	{↓	Ц			-	┥	╇	╉	∔	╉	┦	╇	4	╞	4	∔	+	╀	╞
	 [.]	Н	\vdash		4	╀	╇	╇	╇	╇	┥	╉	╉	╉	4	╇	+	╀	Ł
Manned	-+-			\vdash	4	4	+	╉	╇	+	┦	╉	4	-+	-	╇	╉	∔	Ł
1 Cargo	╾╂┥	\vdash	┢╌┥		+	╉	-	╇	╉	╉	4	+	4	╉	-	╇	╋	╋	Ł
Lunar Expedition		H		\mid		╡	+	╇	4	╇	4	+	-	-+	4	╀	╇	╀	╀
Manned					\square	4	4	4	4	4	4	4	4	-1	4	_	∔	4	ļ.
Unmanned	╂-i	Η	\vdash	Н	⊢	4	+	╉	4	+	┦	╇	4	╉	_	4	╉	╉	╀
<u>Cargo</u>		H	\vdash	Ц	\square	╉	4	ᅪ	╡	4	4	4	_	4	4	4	╞	1	∔
Lunar Landing		Н		Ц	\square	+	4	╋	4	╇	┛	4	4	-+	4	4	╉	╀	╀
Cargo				\square	\square	4	\dashv	4	┥	╇	4	4	4	-+	_	4	4	∔	╀
Orbital	╶╼╇┙		\vdash	Ц	Ц	4	┥	-+	4	4	4	-[4	4	4	4	4	4	ł
1Drop Test	╾╄╴				Ц	4	-	-	4	∔	4	4	4	4		4	4	╇	∔
Eng., Lab., and Gnd. Test		⊢		Ц	Ц	4	4	-	4	4	4		4	-	_	4	4	+	Ļ
LUNAR LANDING STAGE		┢		\square	Ц	4	4	-+	4	4	4	┛		4		\square	4	∔	4
TEST SCHEDULE	+-	Ľ	ļ.	Ľ		-	1	4	4	4	4	4	4	4		-	-	4	4
			1			1	1	1	,	, I		,t	7				_		T
(Cont.) LUNAR EXPEDITION	1				1	Υ	-(51				- 1					C	γ.	- Ĉ



. ~ .


2017

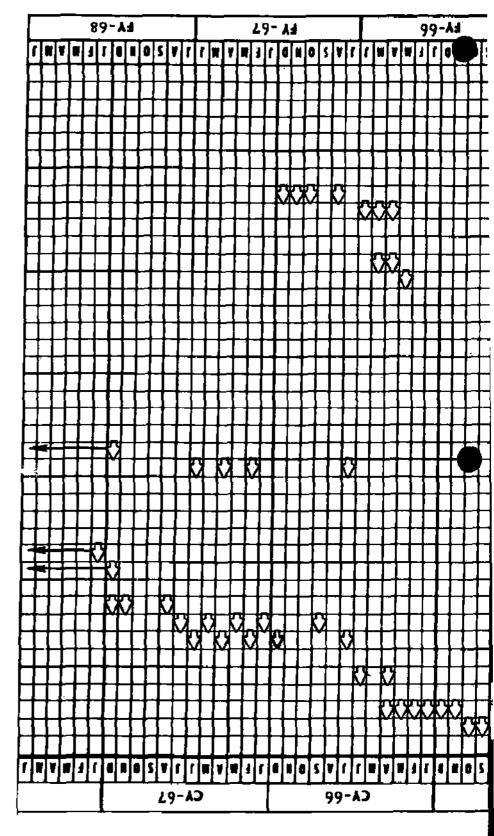
(

<u>.</u>

2

(





i San San San San I I

- -

. .

÷

854-8-AAAU

1. T. M. B.

and the second

•• **1**11

. .

the process of the second second

T

*

an an an

.

-1 -1

III E LUNE	X SPACE LAUNCHING					C	1-6	51							Ç	¥ -(62
REQU	IREMENTS	Ī	F	┛		1	1		s o			1	F M	4		1	
THOR-ABLE	STAR		\prod	+	╀	+	П	-	Ŧ	\vdash	\square	H				П	
Unmanne			╏┼	╉	╉	╀	Ħ	╉	╉	╏┓	\square	┝┫	╋	H	┝╋	11	
			\square	1	1	T	[]	1			П		1			\square	
SPACE LAUN	CHING SYSTEM		┟┼	╉	╉	╀	┟┤	╉	╀	╉╌	Н	-	╉	H		┼┤	
			IT	1	T		Π	1	T				T			\mathbf{T}	_
A Unm	anned	\rightarrow	┞┼	+	╇	╂─	┞┨	4	+	$\left\{ \right\}$	Н	-	+-	$\left \right $	-	+	
A Man-	Rated			╈	1	┢	H	1	┢		H	-	\pm				_
AB Unm			┝╁	┦	\square		H	╡		P	Ц	Ŧ	₽	\square	-	∏	_
AB Unm	GAMAGU	-+	┟╀	┦	╉	╉┥	H	╉	╀	H	Η	╉	╉	Ӈ	-	\mathbf{H}	-
BC Unm	anned		Π	Ţ	1	L	П	Ţ	T	П	\square	1	T	П	Ţ	П	۲ ۱
BC Man-	Rated	╌╌╂╺	┝╇	╇	╉	╉┥	┝┥	╉	╉	H	H	╉	╋	┝┤	╞	╀┦	4
BC Man-					\mathbf{T}		H	1	\mathbf{t}	Ħ	H		\mathbf{T}	H			_
			H	Ţ	\downarrow		\square	T	F	П		1	T	П	1	П	
				╉	╉╌	╂─	⊢	╉	┢	Η	H	╡	+	\mathbb{H}	┽	┽╀	-
·····				1	1			1				1	T		1	\square	
·				╇	╀		4	\downarrow	-			_	H		+		4
			╞┼	╋	╉		┝╋	╉	\mathbf{H}	H		╡	╉┤	\mathbb{H}	╉	┼╂	-
	·			Ţ	1	\Box		1	1	Ħ		1	\square		1	\square	-
			+	╀	╞		┝╺╋	╇	╉┥	┞┨	-+	╉	+	H	╇	┢┼	-
NUMBERS RE	PRESENT			╉	╋	┨┥	H	╋	\mathbf{H}	H	╉	╉	╉┥		╈	Ħ	1
LAUNCH VEH	ICLE NUMBER	\square	T	Ţ	T			1		Π	1	Ţ	\Box		1	П	
				╀	╀	+	$\left + \right $	╋	+	┝┤	+	╉	Н		╉	╀┼	-
			\pm	\dagger	\pm	H	H	1	F	H	╈	+			\pm	tt	-
		\square	Ŧ	Ţ	Ţ	П	I	Ţ	П	Д	Ţ	Ţ	П	Ţ	Ţ	ЦŢ	1
	—	-+	⊢	╀	╉	\vdash		╋	H	Η	┥	╉	╀┨	┝╋	╉	╂╂	-
			+	1		T	┢╋	十		H	1	╈	t		╈	H	-
· 		\square	Ŧ	Ŧ	F	П	I	1	П	Д	1	T	П	Ţ	T	Π	1
	······	-+	+	╀	╀	Н	╞╌╉╴	╉	╄┤	⊢┨	╉	╉	╂┨	┥	╉	╂╂	┨
				1	1-		Ħ	1	t	H	1	+	Ħ			tt	-
		J	F	1		J	J	A S	0		9	l		A	J	J	J
										F	Y -	-67	2				
			_														
	COMPLEX																

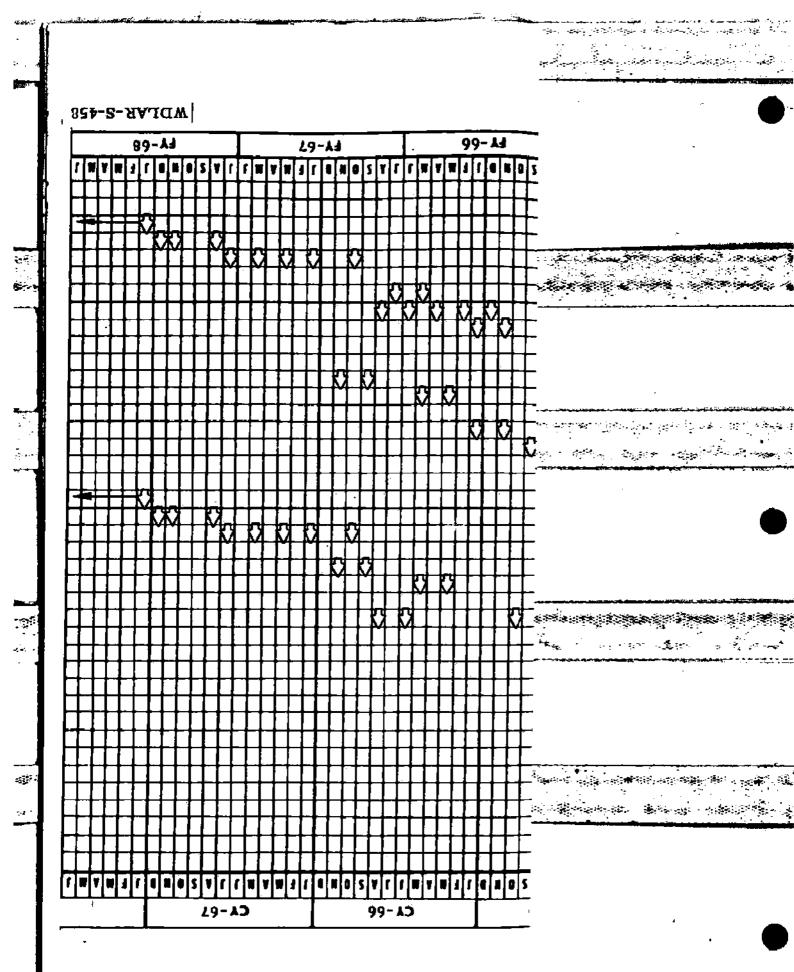
CO

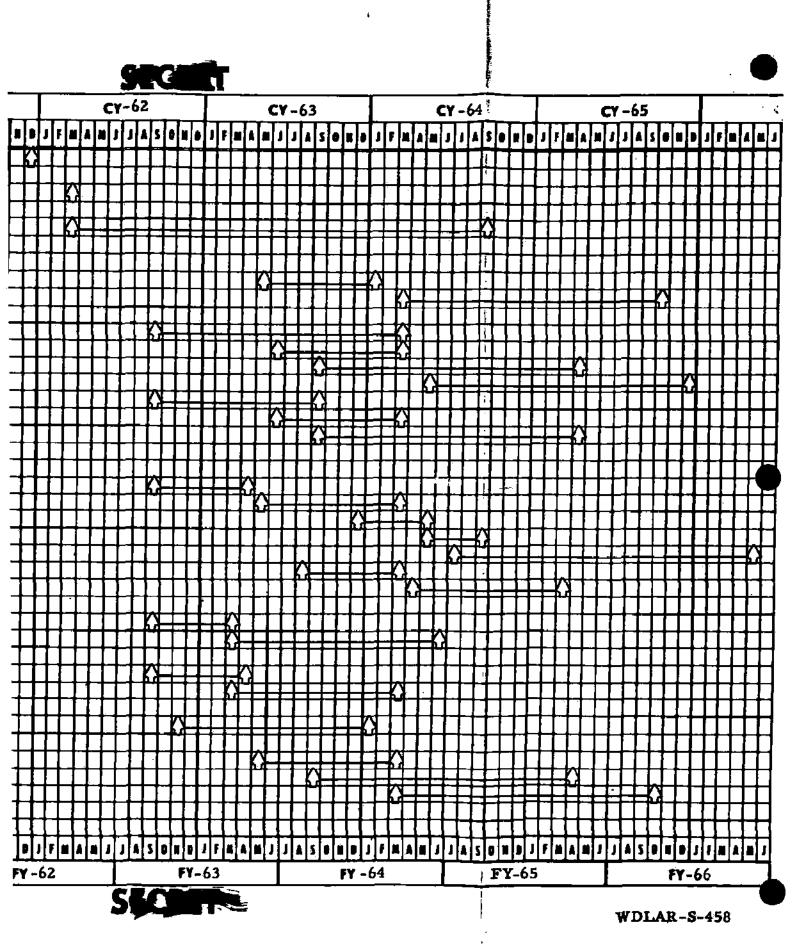
--

2

1 21.

AN 1 DAME





Testar a di sessi se

يتوافد فالمعدان

-

• •

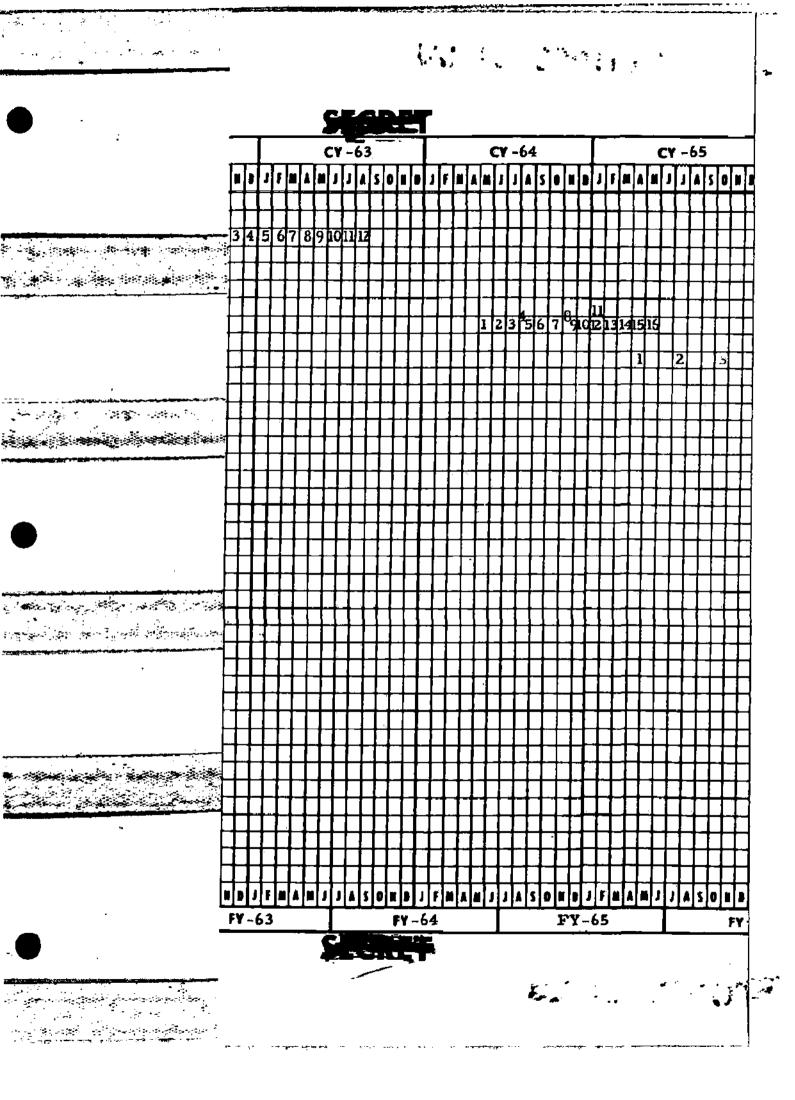
PROGRAM SCHEDULE - 6 Years		_							_	_						_		7	Ļ
III-F LUNEX CIVIL ENGINEERING	Ł,	_			-	<u>C1</u>	/ -	61	i 	- -	-	.	L				C	¥-:	62
FACILITIES DEVELOPMENT PROGRAM	1	F				1	ļ		S	0		Ľ	Į	F		A		ıļı	1
LUNEX LAUNCH SITE SURVEY	Π				L		L	T	K	¥_	L	Ľ					Ţ		I
	\square				L	L	Ļ	∔	1	1_	1	Ľ		\Box			4	┢	∔
AWARD A and E CONTRACTS	11				1	1	Ł	1	∔	∔	Ļ	Ł		\square	G		1	∔	Ļ
	H	_			┢	 	╞	∔	∔	∔-	₽	Į_		Ц	$\mathbf{\Lambda}$		∔	╊	∔
DESIGN INTEGR. LAUNCH COMPLEX	14				Ł	}_	₽	∔	∔	╄	₽			\square	L)	=	\$	‡	ŧ
	++	_			┢╌	┢	╞	╀	╀	∔	┢┙	\mathbf{H}	Н	Н			4	∔	∔
DECICIA C SOLID DETECT DI DO	H	4	4	_	}	┢	╀	┢	∔	∔-	┡		H	\mathbf{H}		4	4	4-	∔
DESIGN C and SOLID INTEGR. BLDG CONSTRUCTION	┝┥	4	╘	Ч			┢	╀	┢	╀╴	┢	H	Н	H		-	╉	╉	╀
CONSTRUCTION	\mathbf{H}	4	4	Ц			┢	╋	╇	╞	┢	Н	Н	H		4	+	╉	╞
DESIGN A/B and PAYLOAD INTGR. BLDG	┝┦	-	4	Ч	┢╌┥		┣	┢	╀	╞	┣	Н	Н	Н	-	-	╉	╋	╉
Constr. Payload. Intgr Bldg	H	┥	-	-	\mathbf{H}		╀╴	╋	╉	╀	┢	H	Н	Η	-	┥	╇	╋	┢
Modif. and Constr. A and Payload Bldg	H	┥	┫	-	\mathbf{H}		ł	┢	╉╸	╋	┢	Н	Н	Η	-	-ł	╉	╉	t
Modif. and Constr. B and Payload Bld		┫	-f	-7			Ł	t	t	t	t	Н	Н	Η	-	┫	╈	t	t
DESIGN A, B and SOLID INTEGR. BLDG	H	┫	ſ		H	H	t	t	t	t	t	Н	Н	Η	Į	┪	╋	╋	t
Constr. A and Solid Bldg	H	┫	-†	-1	H		f-	t	t	t		Н	Н	┝┫	-	┥	╋	╋	t
Modif. and Constr. B and Solid Bldg	H	f	1	-1	H		┢	t	t	t		Н		H		t	1	t	t
	H	1	1	-1		-	t	t	t	t		H	Η		1	┪	1	t	t
DESIGN LAUNCH PADS	H	7	7		Н		t	t	t	t		П		H	1	7	\uparrow	t	t
1 and 2	Π	1	1		Π		t-	t	t	t		П			Ţ	7	1	t	t
Construction		1	1				Γ	Г	t	t						T	1	Ť	ſ
3 and 4	Π	Ţ						Γ	Γ	Ţ				Π	T	T		Ţ	Γ
5 and 6 (If Required)	Π							Γ	ļ	Į				\Box	Τ	Ι	Ι	Ţ	
3 - 6 Construction		Ι						[]	İ.	L							Ι	L	[
DESIGN SOLID.FACILITY		1					L			Ŀ									L
CONSTRUCTION	\Box	_		_			L		L	L						1		L	L
	\square	1	4	_	Ц		L	Ļ		L				4	4	1		┢	L
DESIGN PROPELLANT MFG FACIL	Ц	1	_	-			L	4_	┟	┡	L			4	4	∔	╇	┢	Ļ
CONSTRUCTION	┝╋	4	4	_				┢	┡	┢╌				-	4	╉	╇	╇	Ļ
	┝╉	╉	-+	-	Н	_	-	┡	┟	┟╌	Н		-4	-	-	╉	╈	┢	┡
DESIGN HARBOR, DOCK and BARGE	┢╋	4	4	-				┡	Ļ	┟┈		-		4	-+	╉	╇	╇╌	┢
CONSTRUCTION		┽	-+	-		-		┢╌	┞					+	-	╉	╋	╀╌	┝
DESIGN FACIL AGE	┝╋	╉	┥	-	÷	-	┝	┢	┢╌	┞┙	Η	-		-+	-+	╉	╋	╋	┝
MANUFACTURE AND INSTALL.	-+	╈	-ł	4				┢╌	┟╌	┢┤	\vdash	-		-	╉	╉	╋	╋╌	┝
	-+	╉	┽	-	H	-	\vdash	┢	┢─	┢╌		Η	r-f	+	+	╉	┿	╋┙	⊢
B	⊢†	╉	┽	-	H	-		┢	┝	┢┤	Η		1	-+	+	╉	┽	╉┤	┢
Č	+	+	1	1	Η	-				H	Η	-		Ť	╋	╉	╈	M	┢
		1	+	1				t					1	1	1	1	╋	1	F
		1	1	1	Η	-				H			1	1	1	1	+	t	F
	1	, t		1		1	7	1	Ţ	5		F	1	1	1			1	Γ.
	-	. 1.	- 1	-1		4	-	17	-	-	_		12			1		ť	Ľ
			_	_							_F	Y	-6	Z			-	L	_
			_			-		-	-					-				S	l
· /																		-	1

. . . .

£7.5

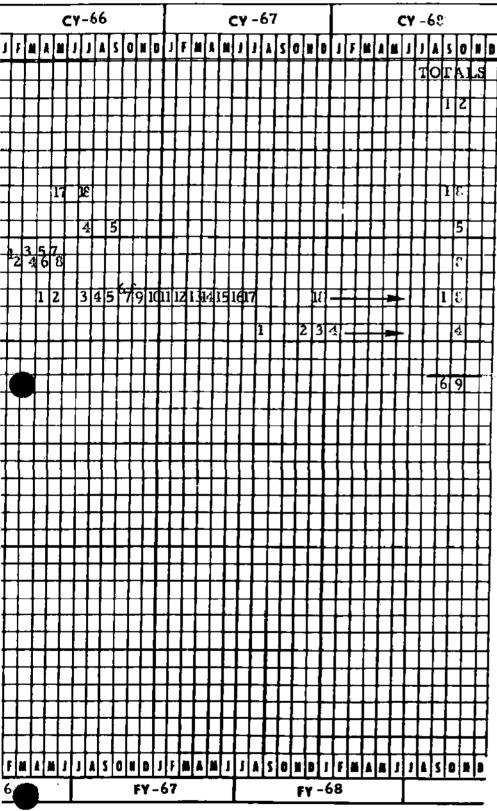
1 1.65

E



...

في المراجع



124

·

WDLAR-S-458

PROGRAM SCHEDULE - 6 Years

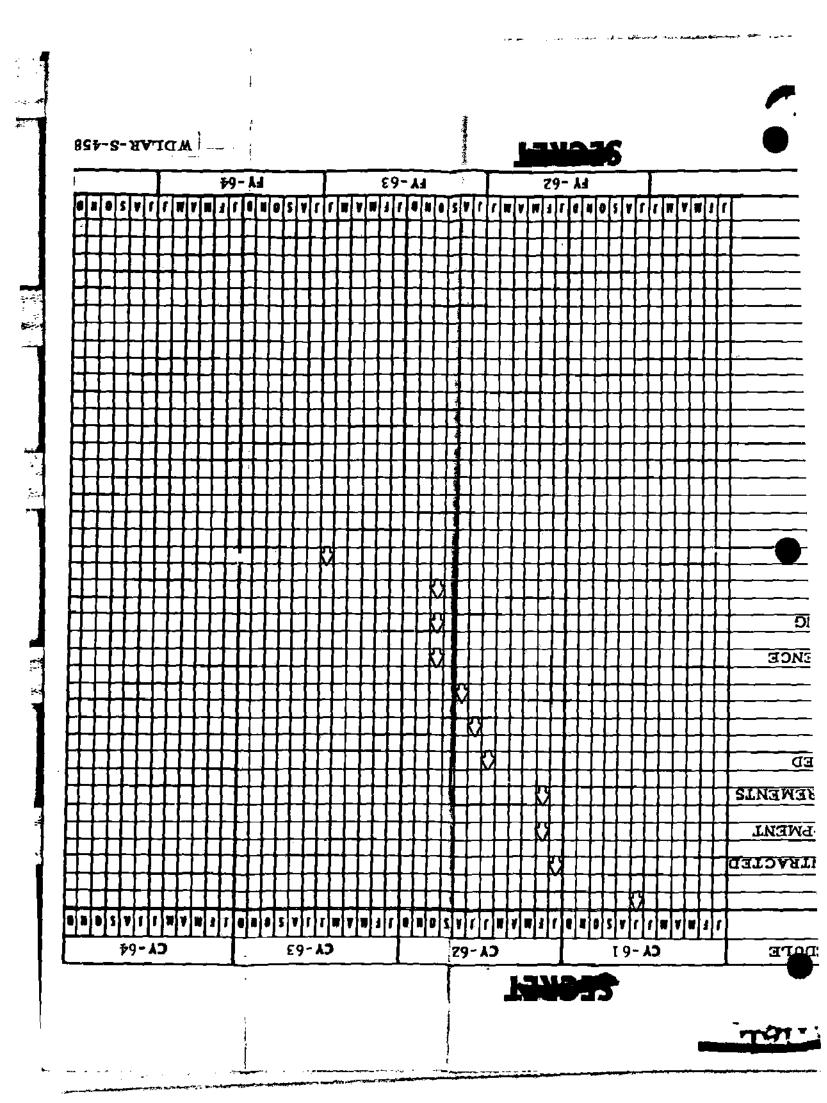
C

•

(



Chart III-G	r			-	-	-	_		_	_	_	_			_		_	
	1	I			ľ	1	1	Â	5	Ø			1	F		A		1
ATC SPO REP APPOINTED	1	T	L	L	L		ŝ			_[1	1	Ţ	1
	╀	∔	╀	╉	Į.	∔	Н		+	-{	4	_	М	╇	4	4	╉	4
PERSONNEL SUBSYSTEM CONTRACTE	4	╀	╀	╉	f	┢	Η	-	╶╂	┨	╉	-	4	╉	╉	╉	╉	╉
PROGRAM CONCEPT DEVELOPMENT	1	Í	Ĺ	t	Ĺ	Ĺ			1	1	1	1	K	1	1	1	1	1
	∔	╞	┟	╡	Ĺ	[4	┥	╡	_	-	ł	4	4	-	╀
TRAINING FACILITIES REQUIREMENTS	╉	╀	╀╴	+-	┝	╞	Н	┥	╉	┥	╉	┦	-	ł	╉	╀	╉	╀
TEST DIRECTIVE COORDIMATED	t	ţ	t	ſ					1	ţ	1	1	1	t	ϯ	t	Ż	\$
	Ţ	Ļ	Ļ	Ļ				4	1	Ţ	Ţ]	-	Ţ	Ţ	Ţ	Ţ	Ţ
FIRST OOPRI REVIEW	╉	╀╴	╞	╀	┢	┞	H	┥	╉	╉	╋	┨	╋	╀	╋	╀	╉	₽
TEST PLAN PREPARED	\mathbf{T}	t	t	╞	Ľ			_†	1	1	+	t	+	t	ϯ	+	╈	t
	⊥	Ļ	L			L		-	\downarrow		╀	ļ	Ţ	\downarrow	╇	Ţ		╞
TRAINING PROGRAM CONFERENCE	╀	┢	┢	┝		Н	⊢	┦	╉	┦	╋	┦	╋	╉	╉	╀	╉	╉
TRAINING PARTS PROVISIONING	t	t	t	Ľ				1	1	1	1	1	1	1	t	1	1	t
	₽	┟	┞	\downarrow		_		-+	╉	╉	╉	┦	╉	╀	╇	╞	+-	╀
CREW SELECTION	╉╌	╉╌	┝	┢	-	Н	╉	┥	╉	╉	╉	╀	╉	╉	╋	╉╸	╉	╉
SPECIAL TRAINING START	T	L	L	L			1	1	1	1	T	t	1	1	1	t	T	t
	∔-	┦┙		$\left\{ \cdot \right\}$			-	╉	╉	┦	╀	ł	∔	╀	4-	╉	╀	╀
	╀	╉┥	ŀ	H			╉	┥	╉	╉	╉	ł	╉	ł	╉	╉	╀	┢
				Π			1	1	t	1	1	t	T	t	T	t	Γ	Ĺ
	Į_	H		H	4		-†	4	∔	∔	4-	ŧ	╀	ł	╇	┢	∔	╞
	f	Н	┝╌┥	Η	Η		-f	Ŧ	╉	t	╉	f	╋	t	╋	f	t	f
	L	Д		Ц	Ц		Ţ	1	Ţ	Ţ	Ţ	ļ	Ţ	ļ	Ţ	Ţ	Ţ	Ţ.
	╞	Н	-	Η	$\left \right $	-	-+	╋	÷	╀	╋	ł	╋	╞	╀	╀	╀╴	┞
	1-	Ħ		Н				1		t	t	ł	\pm	t	\mathbf{T}	t	t	t
	L			Ц		_	Ţ	1	Ţ	T	1	Į			Ļ	Ļ		<u> </u>
	┢	H	-		-	-	╉	╀	╉	╋	╀	ł	╉	┞	╋	┞	╂─	┝
	ħ	H	Η	Η	-†		╈	1	╈	1	1	t	1	t	\mathbf{T}	t	t	t
	L	П		П	1	1	1	Ŧ	Ţ	Ţ	Ţ.	Į	1	L	F	Ĺ	F	L
	\mathbf{H}	Н		Н	┥	-	╉	╉	╋	╀	╉	ł	╉	┢	╀╴	┢╌	┢╴	┢
	t	Η					1	1	t	1	t	t		t		ŀ		
		F		A	-	1	1	1	5		10	ļ	I I F				1	1
						1					FY	-	62					
	-								9	ļ	C	1				ľ		
CONTRACT AT A																		
CONTAL																		



 $C \in \mathbb{R}^{n}$

•

• (

••••

A start At a Land


2.

SECTION IV

DEVELOPMENT - TEST - PRODUCTION

LUNAR EXPEDITION (U)

(LUNEX)





L

RECORD OF CHANGES

(

E

(

2 4-2-20

	Change NO.	IESCRIPTI	on of C	HANGE	DATE	OF (THANGE	REFER TO BAI PAR	SIC ·	
ł	_,	1 { !			<u>.</u>			j		1
					J 5 5				•	
•		1								İ
									•	
				1	ł	-				
		-								
•				i						
				ļ			•	-		
	Ē									
	4° € Base						:			
		:		1						•
ŀ		·							1	
						•	•			
	I I			· · ·						
ł										
						•				
-			•				•			
.	O B 1 m m m m m m m m m m		n with the s	4.2	1000	18 7 8	:#	WDLAR-	S-4 58	
			L		_					
					Б, I			-		
Th 2.0	is document contains i 9, U.S.C., Sociian 793 a	information affecting th and 296, the transmissio	h facitae m Mainterra M	alongo of the Un an all which in g	ited States w ty manner in	itain the an anan	meaning of the	ne Espiencept La n (s prohibited	vs, Tisle by Jaw.	
							-			

INDEX COMPANY

			1.
4.0	INTRODUCTI	TON T	4.3
4.1	DEVELOPMEN	T OBJECTIVES	4.4
	4.1.1 Hig	h-Speed Re-Entry	4.
	4.1.2 Man	ned Lunar Payload	4.(
	4.1.3 Car	go Payload	4.
	4.1.4 Abo		4.
	4.1.5 Spe	ce Launching System	4.4
4.2	SUBSYSTEM	LEVELOPMENT	4.9
		Entry Vehicle	4 .9
		Aerodynamics	4.
	4.2.1.3.2		4.
	4.2.1.3.3	Structures	4.
	4.2.1.3.4		4.
		Propulsion	4.
	4.2.3	Life Support	4.:
	4.2.4	Flight Vehicle Power	4.3
	4.2.5	Guidance and Control System	4.:
	4.2.5.2	Inertial Platform	4.2
	4.2.5.3	Star Tracker	4.2
	4.2.5.4		4.2
	4.2.5.5	Doppler Radar	4.2
	4.2.5.6		4.2
		Adaptive Autopilot	4.2
	4.2.6	Computer	4.2
	4.2.7	Communications	4.2
	4.2.8	Environmental Data	4.2
	4.2.9	Materials	4.
4.3	TEST PLAN		4.3
	4.3.1	Test Categories	4.
	4.3.1.1	Research Tests	4.
	4.3.2	Design Evaluation Tests	4.3
	4.3.3	Flight Testing	4.3
	4.3.3.1	High-Speed Re-Entry Flight Test	4.3
	4.3.3.2	Lunex Re-Entry Vehicle Flight Test	4.
	4.3.3.3	Innar Launch Stage Flight Test	4.1
4.4	PRODUCTION	PLAN	1

-

74205⁰⁰0005

530 8758 8868

 (

(

(

This document contains information affacting the national defaute of the United States within the manning of the Explorage Laws, Title 18, U.S.C., Section 793 and 794, the transmission or revelotion of which in any manner to an ensutherized person is prohibited by law.

Balanger Kare (1996) Birkers (1996)


.

2

. .

**. •...

× .



(-

(*

. .

7

.....



. .

LAL VAL LAN

ΓY Λ

This page intentionally left blank




WDLAR-S-458

.

SECRET

a - Real Dates

This document centrine information affecting the national delense of the United States within the meaning of the Espionage Laws, Title 18, U.S.C., Section 293 and 294, the transmission or revolution of which in any manner to an unauthorized person is prohibited by law.



4. DEVELOPMENT - TEST - PRODUCTION

4.0 INTRODUCTION

Implementation of the Lunar Expedition will require a completely integrated program involving the development, test, and production of items based on almost every known technical discipline. These technical disciplines are presently being investigated under a multitude of programs and organizations. The Lunar Expedition program will require these technical efforts to be immediately organized and re-oriented where necessary. This can best be accomplished by preparing a detailed development, test, and production program. When this program is completed each technical area can be evaluated by comparing its present program objectives and its required output to meet the Lunar Expedition program requirements. In the following paragraphs the Lunar Expedition development objectives and technical performance requirements are presented. The scope of the major existing technical programs and the necessary re-orientation is discussed.

4.1 DEVELOPMENT OBJECTIVES

1 A A

4.1.1 HIGH-SPEED RE-ENTRY

At the present time high-speed re-entry data in the velocity spectrum from 25,000 ft/sec. to 45,000 ft/sec. is non-existant. In order to meet the Lunex Re-entry Vehicle development schedule it will be necessary to have high-speed re-entry data during the engineering design program for the manned re-entry vehicle. Thus a compressed and coordinated test program for both ground test facilities and flight testing is necessary.

Immediate action is necessary to schedule and design the high-speed wind-tunnel test program. This will show the type of information that can only be achieved by means of flight testing.

The High-Speed Re-entry flight test program scheduled for the Lunex program is necessary to provide basic data on re-entry as well as to fly specific shapes in the later period of the test program. This selected shape program will be coordinated with the Lunex Re-entry Vehicle design effort.

In order to accomplish the High-Speed Re-entry flight test program it will be necessary to design and develop a test vehicle. This vehicle must use existing boost systems due to time limitations, but the payload will have to be designed especially for this program since none exists at this time. It is believed that the Atlas booster will prove adequate for these tests, but a decision must avait the test payload design.

WDLAR-S-458

4.5 セヒ

This document contains information attacting the national defense of the United States within the meaning of the Espionage Laws, Title 18, U.S.C., Section 793 and 794, the transmission or availation of which in any moment to an unauthorized person is prehibited by law. 4.1.2 MANNED LUNAR PAYLOAD

The largest single development objective for the HUNEX program is to provide a payload capable of transporting men and equipment to the lunar surface and returning them to a selected earth base. This payload would consist of a Lunar Landing Stage, a Lunar Launch Stage and a 3-man Lunex Re-entry Vehicle. F.

()

()

A typical Manned Lunar Payload is shown in a cut-away view in Figure 4-1. The characteristics and General Arrangement of the Manned Lunar Payload are shown in Figures 4-2 and 4-3. This payload is 52 feet 11 inches long, has the c.g. located 33 feet 8 inches from the nose of the re-entry vehicle and the interface diameter with the Space Launching System is 25 feet. The complete payload weighs 134,000 pounds at escape velocity, and a 20,205 pound Manned Re-entry Vehicle is returned to the earth.

The Lunex Re-entry Vehicle must be capable of entering the earth's atmosphere with a velocity of approximately 37,000 ft/sec. At the present time, basic re-entry information for velocities of this magnitude does not exist. Therefore, engineering design effort for this re-entry vehicle must be accomplished concurrently with other major sub-systems developments and integrated with the High-Speed Re-entry test program and the Abort System test and development program. This requires close management control of these programs by the IUNEX Program Office.

Another major problem facing the re-entry vehicle development program is the life support package. The planned schedule will require the manned life support package to be designed on the basis of earlier primate shots, Mercury shots and the Discoverer series. These programs lead toward a manned capability, but this re-entry vehicle requires the first truly space life support package.

The Lunar Landing Stage must be capable of landing the Lunar Launching Stage and the Lunex Re-entry Vehicle on the lunar surface. At the present time this is considered a difficult design problem because little is known about the lunar surface. Actually the best photographic resolution to date is approximately $\frac{1}{2}$ mile. Many theories exist on the formation of the moon and therefore, the characteristics of its present surface. When these two factors are considered the only practical design approach is to provide an alighting system capable of landing on an extremely rough surface. An automatic leveling, orientation and launching system is required for system check-out prior to manned flight. Therefore, any assumption that the Manned Lunar Payload can be moved about on the lunar surface or that the payloads might initially transfer fuel on the lunar surface, might be entirely erroneous and jeopardize the complete lunar Expedition effort. The landing stage will also have to be developed so that it is capable of landing the Cargo Payloads on the lunar surface.

> in affecting the notional defanis of the Un the transmission as revelation of which in a

Controlles intermeter Gen 793 and 794,

WDLAR-S

. United States within the meaning of the Explo in any mannet to an inputherized generatis of

The Lunar Launching Stage must be developed with a different philosophy than the previous sub-systems. First, it only operates in a. vacuum of space and on the lunar surface. Secondly, it will be required to function after it has been located on the lunar surface for an extended period varying from several days to many months. Therefore, the stage must be developed to launch the re-entry vehicle after being subjected to a better vacuum then available in our best earth laboratory facilities, following possible temperature variations of 400 to 500 degrees, following possible meteorite bombardment and from a less than optimum launch angle. Specifically the stage development must consider propellant boil-off, automatic check-out, self-erection and remote (earth-moon) launching procedures.

adverse and a strat had

and the second support of the second

المتحدين والمحيد المحيد

WDLAR-S-458

Sec. 19.79

States and a

United States within the meaning of the Espienage Lows, Title

The Lunar Launching Stage represents the major reliability problem of the system because an abort capability is planned for every phase of the LUNEX mission except during launch from the lunar surface. During the early lunar flights an abort capability for this phase is just too expensive payload-wise for the Space Launching System. An abort capability during Lunar Launch essentially requires a duplicate lunar launching capability because the man must still be returned to the earth by either this system, or a special rescue flight. Therefore, until lunar support facilities are available a separate system for abort during lunar launch does not seem practical. This creates the requirement to develop an extremely reliable lunar Launching Stage.

4.1.3 CARGO PAYLOAD

ſ.

. : : :

3 () **X**

.

The successful support of the lunar Expedition will require a capability to deliver relatively large Cargo Packages to the lunar surface. These Cargo Packages will be soft landed at the desired lumar sites by the Lunar Landing Stage. Each Cargo Package will weigh approximately 45,000 pounds and will be specifically designed to carry the items desired to support the expedition. Development of the Cargo Payload and the specific packages will depend upon the Lunar Landing Stage design and the receipt of lunar environmental data. The actual design of the Lunar Expedition Facility will only be possible when detailed information on the lunar surface is available. Then with the facility design information the required materials, equipment, and procedures can be determined and a payload delivery sequence derived. The required payload delivery sequence is essential before the individual payloads can be designed and developed, but timely development of major items of equipment must proceed as their individual requirements become known.

4.1.4 ABORT SYSTEM

states information affecting

and a second second

The philosophy of abort has been presented in the Program Description section of this document. The development of the abort equipment will require an integrated effort with the re-entry vehicle

الماري والمركز المركز في المركز المركز المركز المركز المركز المركز المركز المركز المركز المركز المركز المركز ال المركز المركز المركز في المركز المركز المركز المركز المركز المركز المركز المركز المركز المركز المركز المركز الم

4.7

The Lunar Launching Stage must be developed with a different philosophy than the previous sub-systems. First, it only operates in a vacuum of space and on the lunar surface. Shoondly, it will be required to function after it has been located on the lunar surface for an extended period varying from several days to many months. Therefore, the stage must be developed to launch the re-entry vehicle after being subjected to a better vacuum then available in our best earth laboratory facilities, following possible temperature variations of 400 to 500 degrees, following possible meteorite bombardment and from a less than optimum launch angle. Specifically the stage development must consider propellant boil-off, automatic check-out, self-erection and remote (earth-moon) launching procedures.

The Junar Launching Stage represents the major reliability problem of the system because an abort capability is planned for every phase of the LUNEX mission except during launch from the lunar surface. During the early lunar flights an abort capability for this phase is just too expensive payload-wise for the Space Launching System. An abort capability during Lunar Launch essentially requires a duplicate lunar launching capability because the man must still be returned to the earth by either this system, or a special rescue flight. Therefore, until lunar support facilities are available a separate system for abort during lunar launch does not seem practical. This creates the requirement to develop an extremely reliable Lunar Launching Stage.

4.1.3 CARGO PATLOAD

The successful support of the Lunar Expedition vill require a capibility to deliver relatively large Cargo Packages to the lunar surface. These Cargo Packages will be soft landed at the desired lunar sites by the Lunar Landing Stage. Each Cargo Package will weigh approximately 45,000 pounds and will be specifically designed to carry the items desired to support the expedition. Development of the Cargo Payload and the specific packages will depend upon the Lunar Landing Stage design and the receipt of lunar environmental data. The actual design of the Lunar Expedition Facility will only be possible when detailed information on the lunar surface is available. Then with the facility design information the required materials, equipment, and procedures can be determined and a payload delivery sequence derived. The required payload delivery sequence is essential before the individual payloads can be designed and developed, but timely development of major items of equipment must proceed as their individual requirements become known.

4.1.4 ABORT SYSTEM

The philosophy of abort has been presented in the Program Description section of this document. The development of the abort equipment will require an integrated effort with the re-entry vehicle

the street water of the

÷ŝ.

WDLAR-S-458

Sec. 18

s document contains information affecting the manage belong of the United States within the meaning of the Esplerope Laws. Title U.S.C., Section 713 and 794, the transmission or revelation of helps in any meaner to an unauthorized person is prohibited by law.

design and the test program must be conducted concurrently to provide a reliable and safe system for supporting manned operations.

It is essential that the re-entry vehicle development be conducted so that the life support capsule can also meet the requirements imposed by the abort system. Additional structural and propulsion items must be developed to provide for abort during the earth ascent phase of the lunar mission. The computing and control equipment on the Manned Lunar Payload must be capable of selecting the desired abort mode of operation and initiating the desired actions at any required time throughout the lunar mission.

4.1.5 SPACE LAUNCHING SYSTEM

David and

and a second second second second second second second second second second second second second second second Second second second second second second second second second second second second second second second second

.

14

6 S

The Lunar Expedition requires an extensive space launching capability. The development of this capability is a necessary part of the LUNEX Program. At present this development is being included under the Space Launching System program. It is designed to support the low altitude test, orbital, circumlunar, and full lunar flights.

The major problems facing the design and development of the LUNEX Payloads with reference to the Space Launching System, concerns the interface characteristics, trajectory considerations, and earth launch facilities.

The present prime interface characteristics for the Manned and Cargo Lunar Payloads are as follows:

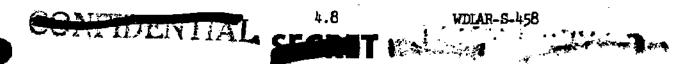
Interface Diameter300 inchesEscape Payload Weight134,000 poundsPayload Length635 inchesCenter of Gravity404 inches(Measured from top of payload)

The Space Launching System is required to provide timely launching capabilities for the Launar Expedition as follows:

Weight Pounds	Trajectory	Unmanned Flight	Manned Flight
20,000	300 mile orbit	Aug 64	April 65
87,000	300 mile orbit	Dec 65	
24,000	Escape Velocity	Dec 65	Aug 66
134,000	Escape Velocity	July 66	Aug 67

-

· · · ·



This document contains information affecting the national defense of the United States within the meading of the Esplayabe Laws, Title 18, U.S.C., Section 793 and 794, the transmission or revolution of which in any manner to an unauthorized person is prohibited by Jaw.

CONFIDENTIAL

4.2 SUBSYSTEM DEVELOPMENT

The development of a manned lunar payload and a cargo package requires the development of subsystems and applied research in many technical areas. Studies have established that the advances in performance in these technical areas can be accomplished to meet the overall program schedules and that no scientific breakthroughs are required. The important point is that items requiring development be identified, that necessary funds be allocated, and that effort be initiated without delay. The following sections discuss major subsystem requirements, present capabilities, and development required. Completed studies conducted by the Air Force and industry have established subsystem requirements in sufficient detail to outline development programs which should be initiated immediately. Present studies vill refine these specifications further.


4.2.1 RE-ENTRY VEHICLE

4.2.1.1

1224

· · · •

The manned re-entry vehicle is a critical item in the development of the manned payload packages. This vehicle must be capable of returning from the moon and re-entering the earth's atmosphere at earth escape velocity (37,000 ft/sec.). It must also have the capability of supporting three men on a 10-day round trip earth-moon mission. This mission would include boost from earth, coasting in earth orbit, ballistic flight to the moon, deboost and landing on the moon's surface, remaining on the moon for one to five days, launch from the moon's surface, re-entering the earth's atmosphere and landing at a pre-selected base on the earth. Structural requirements imposed by inertial and pressure loading during boost, abort, trajectory correction, landing, reentry, ground handling, and vind loading on the launch pad, have been considered in analyzing desired vehicle characteristics. These studies have also included the heating and its effect on vehicle design as well as the effects of space and lunar environment including particles and radiation, meteorite penetration, and hard vacuum. Present design studies have estimated the total re-entry vehicle weight at 20,205 pounds. The weight breakdown is as follows:



الاركن تسويل ورابع والمناطق والارتين فيستعمده والمالية المراجع والمتواري والمتوارية والمناطق والمناطق والمتقدين والمتقار المتراجع والمار

This document contains information affecting the national defense of the United States within the meaning of the Espionoge Lows, Title 18, U.S.C., Section 793 and 794, the transmission or revolution of which in any memory to an unauthorized person is prohibited by Jew.

Ċ.	Control System ************************************	600 175	775
d.	Environmental Control (1) Equipment Cooling (2) Structure Cooling (3) Cryogenic Storage	138 940 452	1530
¢.	Landing Gear		700
f.	Instruments & Displays		20 0
g٠	Electric Power System		60 0
h .	Guidance & Navigation		400
1.	Communications		250
j.	Furnishing & Equipment (1) Seats & Restraints (2) Decompression Chamber (3) Equipment Compartment (4) Miscellaneous	225 175 300 150	850
k.	Life Support		400
` 1 - _.	Crev (3 men)		800
<u>m</u> .,	Radiation		1200
а.	Abort System		3000

[-

....

4.2.1.2

IDL!

يه ۱۹۰

-

- 19 A

- 1 - S

Present re-entry and recovery techniques are outgrowths of the ballistic missile program utilizing ballistic re-entry and parachute recovery. They are not compatible with the velocities associated with re-entry from the moon, with controlled landing, or with manned operation. Present engineering data associated with high speed re-entry is not adequate for vehicle design.

4.2.1.3

A development-test program is required to obtain generalized data on re-entry phenomena and to test scale models

CONFIDENTIANO WOLAR-8-458

This document contains information affecting the national defaune of the United States within the mounting of the Espionings Laws, Title 18. U.S.C., Section 793 and 794. He transmission ar revolution of which in any monner to an unauthorized person is prohibited by Sec.

LESS TO DE LA LA LA CARLO DE LA CARACTERISTICA DE LA COMPANYA DE LA CARACTERISTICA DE LA CARACTERISTICA DE LA C



of selected vehicle configurations so that final selection and design of an optimum vehicle can be made. Concurrently with this test program the projects within the applied research program will be directed so as to carry out the following investigations to provide necessary data for the Lunex Re-entry Vehicle Design.

4.2.1.3.1 AERODINAMICS

والمراشد

(1) Study hypersonic-low density aerodynamics including dissociation and ionization, non-equilibrium flow phenomena, and the influence of radiation non-equilibrium on vehicle aerodynamic and heat transfer characteristics.

(2) Initiate an extensive ground based facility program directed at obtaining aerodynamic and heat transfer data up to Mach No. 25 (the maximum useable available capability). These tests would include the G.E. hypersonic shock tunnel in the M = 18 - 25 range; Cornell Aeronautical Laboratory hypersonic shock tunnel M = 12 - 18; Cornell Aeronautical Laboratory heated hydrogen hypersonic shock tunnel at M - 20; AKDC tunnel "B", "C", at M = 8 - 10; AEDC E-1 and E-2, M = 1.5 - 6; AEDC supersonic and subsonic facilities. This effort will be coordinated with the Lunex Engineering Design program and the High-Speed Re-entry test program.

(3) Correlation of wind tunnel tests in terms of prediction of free-flight vehicle performance characteristics in order to provide correlation between ground tests facilities and free-flight vehicles.

(4) Complete vehicle static end dynamic stability analysis.

(5) Investigate local critical heat transfer problems including those associated with flaps and fins. The use of reaction controls, in order to alleviate critical heating areas, for vehicle stability and control, will be investigated.

4.2.1.3.2 MATERIALS


•

(1) <u>Materials Development</u>

ment.

(a) Low conductivity plastic material develop-

(1) Uniformly distributed low conductivity.



This decement centraline information effecting the national defease of the United States within the meaning of the Explorage Laws, Title 18, U.S.C., Section 793 and 794, the transmission or revolution of which in any manner to an anouthorized person is prohibited by tow-

(2) Tailoring conductivity distribution in material in order to obtain high ablation performance at surface and low thermal conductivity in structure bond line.

temperatures.

INFIL

(3) Develop materials with low ablative

•

(4) Investigate bonding of materials to:

hot structure.

(b) Develop minimum shape change materials for serodynamic control surface and leading edge applications. These materials will include pyrolytic graphite, alloys of pyrolytic graphite, and ceramics.

(2) <u>Materials Analysis</u>

(a) For selected materials above, develop analytical model to predict ablation performance and insulation thickness.

(b) Experimentally study material performance under simulated flight environments with the use of high enthalpy are facilities ($h/RT_{c} = 700$ to 800).

(c) Study the influence of space environment on selected materials. This will include the influence of vacuum, ultraviolet radiation, and high energy particles.

4.2.1.3.3 STRUCTURES

(1) Primary effort will be in the development of load-bearing radiating structures. For this structure, the following areas will be investigated.

(a) Thermal stress analysis and prediction.

(b) Dynamic buckling

This document contains information afforting the national defaure of the United States within the meaning of the Espionage Lows, Title 18, U.S.C., Section 793 and 794, the transmission or revelation of which in any manner to an unautherized person is prohibited by faw:

(c) Strain gage applications to high tempera-

tures.

(d) Experimental simulation on large scale structures of load temperature distribution, and history. The WADD Structures facility would be the one most appropriate to these tests.

ANCIDEMT ALL AND V

WDLAR-S-458

.

-----5.24



4.2 1.3.4 DYNAMICS

(1) Analytical studies in the following areas should be undertaken.

(a) Unsteady aerodynamic forces at hypersonic speeds.

(b) Aeroelastic changes in structural loading and aerodynamic stability derivatives.

- (c) Flutter
- (d) Servoelastic coupling with guidance system.

• **T I * *** 7 *

12020

- (e) Fatigue due to random loading.
- (f) Transient dynamic loading.

4.2.1.4

Present projects within the Air Force applied research program will be reviewed and reoriented or effort increased, as appropriate, to provide the necessary data. Projects which can be used for this purpose are listed below:


- 6173'(U) Study of Controlled Final Deceleration Stages for Recoverable Vehicles.
- 1315 (U) Bearings and Mechanical Control Systems for Flight Vehicles.
- 1368 (U) Construction Techniques and Applications of New Materials.
- 1370 (U) Dynamic Problems in Flight Vehicles.
- 1395 (U) Flight Vehicle Design.
- 6146 (U) Flight Vehicle Environmental Control.
- 1309 (U) Flight Vehicle Environmental Investigation.
- 6065 (U) Performance and Designed Deployable Aerodynamic Decelerations

WDLAR-S-458

23 A.

- - -

÷1.



This document centrains information effecting the national defense of the United States within the meaning of the Espionage Laws, Title 18, U.S.C., Section 293 and 794, the transmission or revolution of which in any moment to an enouthorized person is prohibited by few.

4.13


الم الم المحمد المحمد المحمد المحمد المحمد المحمد المحمد المحمد المحمد المحمد المحمد المحمد المحمد المحمد المحم المحمد المحمد المحمد المحمد المحمد المحمد المحمد المحمد المحمد المحمد المحمد المحمد المحمد المحمد المحمد المحمد



4.2.1.5

. . .

In addition to the applied research efforts referred to in Paragraph 4.2.1.4 an intensive study of re-entry vehicle characteristics required for the Lunex mission is being accomplished under project 7990 task 17532. This study will define an optimum vehicle configuration and present the most feasible technical approaches to solving the various re-entry problems. For example, the desirability of ablative and/or radiation techniques for cooling will be determined.



4.2.2 PROPULSION

4.2.2.1

The Manned Lunar Payload requires a booster capable of placing a 134,000 pound package at escape velocity on a selected lunar trajectory. This booster development has been included in the Space Launching System Package Plan and its development will be done for the Lunex program.

4.2.2.2

.

÷.

Propulsion systems for the Manned Lunar Payload which will be developed under this plan are those required for the following operations:

> Luner Landing Luner Launch Trajectory correction Attitude control Abort

4.2.2.3

The Lunar Landing Stage must be capable of soft landing at approximately 20 ft/sec. a 50,000 pound payload on the moon. This payload consists of the Lunar Launching Stage and Lunex Re-entry Vehicle. Preliminary design data from studies completed to date show that the manned re-entry vehicle will weigh approximately 20,000 pounds and a launch stage of 30,000 pounds will be required. Similar estimates for the Lunar Landing Stage indicate that it will weigh 85,000 pounds. During lunar landing, if an initial thrust to weight ratio of .45 is assumed as consistent with the deceleration desired and time of deboost, an initial retro thrust of 60,000 pounds is required. At final touchdown on the moon, with all A v cancelled and assuming essentially all deboost propellant consumed, approximately 10,000 pounds of thrust is required: Some throttling or gimballing of the engine may be required at the 10,000 pound level to reduce the axial component of thrust. The requirements on the landing engine are for a 60,000 pound engine with a 6 to 1 throttling ratio, or a cluster of four engines of 15,000 pounds thrust and at least one with a throttling range of 1.5 to 1. Assuming a thrust to weight ratio of 1.5 (Moon weight) for the Lunar Launch Stage, a 12,000 pound thrust engine is required for lunar launch. An engine of the

WDLAR-S-458

4.15

cument contains information attacting the notional defease of the United States within the meaning of the Espionoge Laws, Title .C., Section 793 and 794, the transmission or revaision of which in any mammer to an unauthorized person is probibited by law:

A DECK 7 IR-115 type will meet these requirements with some development. Minor development will be necessary if the range of throttleability is 20 to 30%. If the range of thrust control is 50% or greater, a more extensive program will be required. 4.2.2.4 5. S. S. S. In addition to the deboost and launch, it is necessary to provide a trajectory and attitude control propulation capability. A velocity capability of 300 to 1200 ft/sec. will be required for trajectory corrections during midcourse, lunar landing and return. Attitude control will be required during lunar landing and launch, and midcourse, with specific methods to be determined by optimization studies during vehicle design. There do not appear to be any major development problems to be overcome to provide trajectory correction or attitude control capability 4.2.2.5 Sec. 2 An abort system to provide safe removal of the crew in the event of failure before, or during launch must be developed. -A propulsion system with an extremely short reaction time is neces-4.2.2.6 Specific engine sizing, throttleability requirements, propellant and oxidizer selection, nozzle type, etc., will be determined upon completion of a preliminary design in which such trade off comparisons as range of throttling versus use of verniers brade off comparisons as range of throttling versus use of verniers have a continue calentions made have use of verniers will be made and optimized selections made. Development work will be initiated within present projects in the Air Force applied research program to reise the level of technology in areas such es throttleability. Projects which can be utilized for this purpose are: 3085 (U) Liquid Rocket Engine Technology 3148 (U) Development of Liquid and Solid Rocket 6753 (U) Rocket Propulsion Subsystems 6950 (U) Propulsion Attitude Testing NELLER WDLAR-S-458 This document entrains intrastion effecting the national defense of the United States within the 18, U.S.C. Section 793 and 74, the transmission or revelation of which in any manage to an unc nen anlandet terretury an a sa good he meaning of the Espionage Laws, Tille newthorized person is prohibbed by law. · and a second a second second

4.2.3 LIFE SUPPORT

4.2.3.1

The life support package for the Manned Lunar Payload will be required to function for a minimum of 10 days. This is based on the premise that a one-way trip to the moon will require $2\frac{1}{2}$ days, and the stay on the lunar surface will be on the order of 5 days. The life support system must be capable of supporting three men during high acceleration boost, approximately $2\frac{1}{2}$ days of weightlessness, one to five days of 1/6 earth weight, $2\frac{1}{2}$ days of weightlessness, re-entry deceleration and return to full earth gravity. At the same time it must provide a shirtsleeve cabin environment under the space and lunar environments, including extreme temperature gradients, absence of oxygen, radiation, etc.

-1.1-1 12

4.2.3.2


.

18. (No.

Studies of the life support system weight requirements indicate that the life support package can be provided within the weight allocation for the 20,000 pound Lunex Re-entry Vehicle. The life support system weight analysis was based on physiological experiments under simulated space flight conditions such as confinement, special diets, reduced pressure, etc. At the present time approximately 65 to 70 percent of the knowledge required to design the three man package is available. However, to obtain the additional data experimental laboratory and flight testing is required. Most information is presently obtained by piggyback testing aboard experimental vehicles but to support the Lunex program and to meet the desired schedules the BOSS primate program must be initiated and adequately supported.

4.2.3.3

Most of the data available today consists of physiological support (nutrition, breathing oxygen, pressure suits, and restraints for limited periods), but there is a lack of knowledge on prolonged weightlessness and the biological effects of exposure to prolonged space radiations. The BOSS program initially will support a chimpanzee for periods up to 15 days and has been programmed to provide a life support package of sufficient size and sophistication to support a man. Thus, with the BOSS program the data will become available so that the Lunex program can design and construct the life support package as required for April 1965.



4.2.3.4

 \Box


Throughout this development all life support knowledge and techniques will be fully exploited. Techniques, learned in the work with the Discoverer package were utilized in building the Mercury package. In turn, experience and knowledge gained from Mercury is being fully exploited in the development of the present BOSS package. f

4.2.3.5

The life support program (BOSS) is vital to meet the objections of the lunex program. However, other AFSC programs must be considered for possible application to Lunex and the following are now being evaluated:

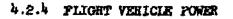
6373 (U) Aerospace Life Support

7930 (U) Bio-Astronautics



.

7



4.2.4.1

Rectrical power will be required to operate the Lunex Recentry Vehicle subsystem such as life support, navigation and guidance, instrumentation, and communications. The power requirement for these subsystems has been analyzed and determined to be approximately 3 kw average during a ten-day manned trip to the moon and return. Peak power requirements will be approximately 6 kw.

4.2.4.2

Solar, nuclear, and chemical powered systems were evaluated against these requirements. While all of these systems may be capable of meeting these requirements the chemically powered systems have been selected for early adaptation into the program. Specifically, fuel cells and turbines, or positive displacement engines appear to offer the most advantageous solution. The final selection will be made during the final re-entry vehicle design when a detailed analysis of the tradeoffs between various available systems considering relative weight, efficiency, reliability, and growth potential is available. The optimum system may be a combination of fuel cells and chemical dynamic systems with one system specifically designed to supply peak demand. With this approach the system to provide peak load capacity, will also provide backup power in the case of equipment malfunction during a large part of the mission. A battery supply may be used to furnish emergency power required for crew safety during critical periods in the flight.

4.2.4.3

العظيروهما وجودا الحارب المراد المرتبي والمتها المراد الم

Present level of technology is such that a satisfactory flight vehicle power system will be available when required for the LUNEX mission. Additional development effort should be initiated in certain specific areas, such as a reliability evaluation program for fuel cells and an investigation of the problems of operating chemical dynamic systems in a zero "G" environment.

Close coordination must also be maintained with the manager of project 3145 (U) Energy Conversion, to insure the availability of the required secondary power sources.



This document contains information attacting the pational defines of the United States within the mauning of the Explorate the states little 18, U.S.C., Section 793 and 794, the transmission or revolution of which is any sonner to an unsultarized person is prohibited by low.

.



4.2.5 GUIDANCE AND CONTROL SYSTEM

4.2.5.1

÷

A study of the guidance and control requirements for the lunar vehicle indicates that the mission can be accomplished by reasonable extensions of present state-of-the-art equipment. The complete lunar vehicle guidance package should be capable of furnishing guidance and control during the following phases of the lunar mission. ÷-

Ascent and Injection

Outbound Mid-course

Lunar Landing

Lunar Ascent

Inbound Mid-course

Earth Re-entry

Earth Landing

Present state-of-the-art equipment is capable of handling portions of the guidance and control problem associated with the above phases of flight. However, in order to obtain a complete guidance and control system, it is felt that development of the following items should be undertaken.

4.2.5.2 INERTIAL PLATFORM

Guidance requirements for both the manned and unmanned vehicles can be met with the use of guidance concepts based on the use of inertial and corrected inertial data in a combination of explicit and perturbation computations of present and predicted trajectories. Consequently, an inertial platform configuration suited to the space environment is needed. This platform should be light in weight, highly reliable, and capable of maintaining a space-fixed reference over a long interval of time. Present gyroscopic devices and accelerometers are neither accurate nor reliable enough to accomplish the space mission. An inertial platform which holds great promise for use in lunar missions is one utilizing electrically suspended gyros in conjunction with advanced accelerometers capable of operating in a space environment. Present electrically suspended gyros are capable of operating with a drift rate of .0005 deg/br/g, and it is anticipated that by 1966, a drift rate of .0001 deg/br/g

the United States within the meaning in max meaning to an unsufficient

تسادية المجاري فتتحار المواجعة إلى المراجعة المحاوي المحاوي المحاوي المحاوي المحاوي المحاوي المحاوي ا

VDLAR-S-458

will be attainable. Also, no difficulties are foreseen in maintaining suspension of the rotating member in an acceleration field of 15 g's with 30 g's being possible. Development of a small inertial platform utilizing electrically suspended gyros will be required for the lunar mission.

4-2-5-3 STAR TRACKER

-;

Ŧ

×

In order to increase the reliability and the accuracy of the inertial platform, a compact star tracker for use with the platform during the outbound and inbound mid-course phases of the lunar flight is desired. Also, the star tracker should be capable of operating in a lunar environment so that it can be used for stellar alighment during the lunar launch portion of the mission. The accuracy of present solid state star trackers is approximately 10 seconds of arc and their weight is approximately 15 pounds. However, these trackers are untested in a space environment and must be developed for the lunar mission and for use with the small inertial platform. In particular, the star tracker must be capable of furnishing accurate stellar alighment information to the inertial platform during the lunar ascent portion of the mission. If it is possible to develop a controllable thrust engine in time to meet the launch schedule, the boost and injection guidance problem for the lunar ascent will be simplified as it will be possible to time-control a predetermined velocity path. This development could possibly reduce the accuracy requirement of the star tracker.

4.2.5.4 LONG BASELINE RADIO NAVIGATION .

Since manned as well as unmanned flights are planned for the lunar mission, it is necessary to have a navigation system to back-up the inertial system and to increase the over-all accuracy of the guidance and control techniques. Long baseline radio/radar tracking and guidance techniques offer great possibilities for tracking and guiding vehicles in cislunar space. Present studies show that there are a number of problems yet to be solved to give the long baseline radio navigation technique the desired accuracy. Among these problems are 1) the accuracy with which coordinates can be determined for each tracking station, 2) the accuracy with which corrections can be made for tropospheric and ionospheric propagation effects on the system_ measurements, and 3) the accuracy with which "clocks" can be synchronized at the several stations. Reasonable extensions of the state-of-the-art should be able to overcome these problems however, and it is felt that the development of a long baseline radio navigation system will be necessary for the lunar mission.

WDLAR-S-458

4.21

This document contains information affecting the national defense of the United States within the maching of the Espisionage Laws, Title 18, U.S.C., Section 793 and 794, the signification or revelation of which in any manhar to an unsulhadized person is prohibited by law. 4.2.5.5 DOPPLER RADAR

Anticipation that radio beacons will be in place on the lunar surface has somewhat simplified the lunar landing phase of the mission. The use of mid-course guidance will enable the vehicle to approach the moon within line-or-sight of at least one of the radio beacons, and the beacon can be utilized for the approach phase of the lunar landing. However, for final vertical velocity measurement, a sensing technique particularly sensitive to small velocity changes is required. A small CW doppler radar is ideally suited for this requirement. Therefore development of a small, reliable doppler radar which can operate in the lunar environment is needed. In order to decrease the power requirement for the radar it should not be required to operate at a range of over 300 miles. E :

4.2.5.6 RE-ENTRY GUIDANCE

Major emphasis must be placed on the guidance requirements for the re-entry phase of the lunar mission. Position, velocity, and attitude can be measured by the inertial system, however, other measurements initially required will be temperature, temperature rate, structural loading and air density. Extensive further study is needed to define these measurements with any accuracy. Early earth return equipment should furnish the data necessary to develop the required re-entry guidance package for the lunar mission.

4.2.5.7 ADAPTIVE AUTOPILOT

The control of the re-entry vehicle will require an adaptive autopilot due to the wide variation in surface effectiveness. Adaptive autopilots such as used in the X-15 are available, but extensive development is needed to ready them for use in the lunar mission.

4.2.5.8

UNTIDE

This document contains information of 18, 13.5.C., Section 793 and 794, the h

The following projects or specific tasks within these projects can be utilized to provide the development required for the LUNEX program.

> 4144 (U) Guidance and Sensing Techniques for Advanced Vehicles

40165 (U) Data Conversion Techniques

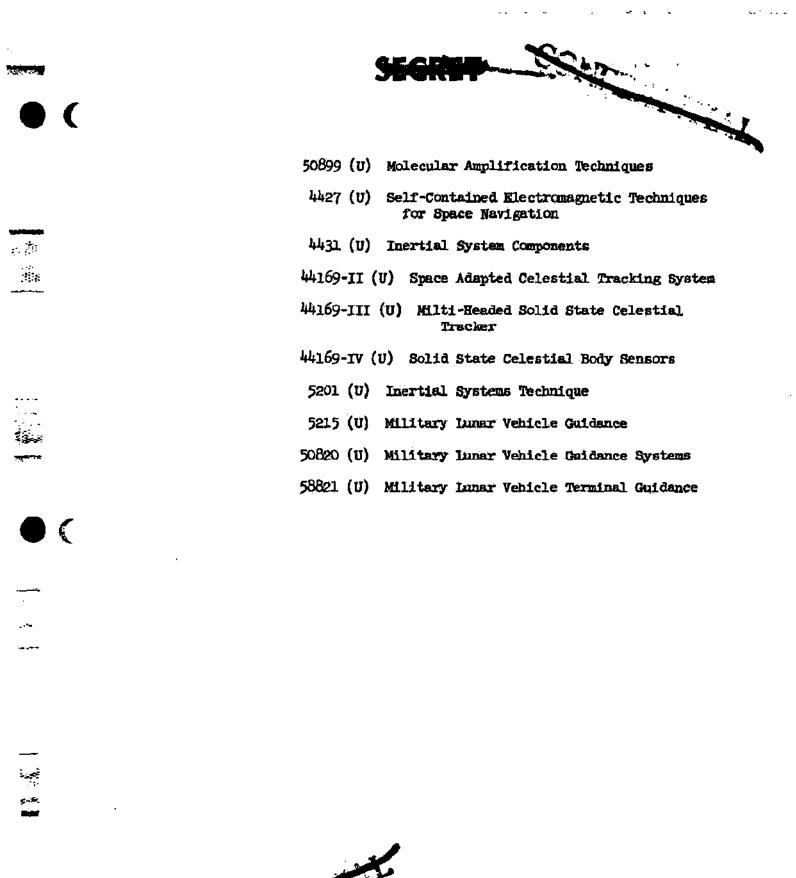
50845 (U) Guidance Utilizing Stable Timing Oscillators


16 A 🗧

effective the antional defease of the United States within the meaning of the Explorage Lews, Title a honomistic or periodulism of which in any memory to an apositionized person is prohibited by how.

WDLAR-S-458

Same and the second second





This decument contains information allocting the national defense of the United States within the mouthing of the Espionego Lawe, Thio 18, U.S.C., Section 793 and 794, the transmission or revelation of which in any manner to an unoutherized person is prohibited by tow.

an en skra**ut**er

JINT IEJEN THALS

4.2.6 COMPUTER

4.2.6.1

The United States has the ability to provide a suitable computer facility at the present time to support the LINEX mission. As the milestones in the program are realized and requirements become more complex, the computer capability will improve to meet these more stringent requirements. Detailed studies on the specific needs of the missions, time-phased, will be conducted to determine trade-offs among possible techniques to insure that machine sophistication does not become an end unto itself. The following guidelines providing adequate flexibility, have been followed in arriving at the required development recommendations;

a. Manned vehicles will require extensive data reduction to give an operator real-time display of the conditions around him and solutions to problems such as, velocity and attitude corrections, etc.

b. Sensor control (aiming and sampling rate) and data processing will be accomplished on the vehicle either on ground command, or by operator direction.

c. Mid-course and terminal guidance requirements will make severe demands upon vehicle-borne computational systems.

d. Redistion hexards and effects which are unknown at present could influence the technology that will be utilized for lunar missions.

e. Emergency procedures must be available in the event that the operators become incapacitated and incapable of returning to earth at any time during the mission.

4.2.6.2

there is

The Computer Capability can be expanded in two basic ways by improved hardware, or new concepts. Examples of new approaches which will be reviewed prior to selection of the final vehicle design are the following:

a. Standardized computer functions incorporated into nodules so that they can be used to "build" the capability each mission requires. Such a concept would allow a vehicle designer to fabricate a computational Yacility without resorting to extensive redesign and/or re-packaging. The modularized concept noted above is particularly adapted to unmanned missions.

ſ



his document contains information affecting the eatimed defense of the United States within the meaning of the Eustenage Lews, Title 8, U.S.C., Section 793 and 794, the transmission or revolution of which in any meaner to an enautherized person is prohibited by few.

b. For a manned mission two fixed programs could be permanently placed in storage; these would be an overall command, or executive routine to direct the sequences of operation, and the other would be an emergency return-to-base routine that could be actuated by the master control. Thus a 5-pound tape unit would replace a larger core memory and provide a higher degree of flexibility. The principal advantage in this system is that the computer is general-purpose in design and therefore useable on a large variety of missions and unnecessary capabilities will not be carried on a particular mission.

c. An optimumized hybrid of analog and digital devices combined to use the better features of each, i.e., speed of problem solution from the analog and precision, flexibility, and data reduction from the digital.

4.2.6.3

٠

-

Substantial improvements in computer capability, developments, reliability, volume, weight, and power consumption will be available for the LUNEX program by effort expended in the following areas:

a. Core-rope memories to be used in fixed memory applications.

b. Functional molecular blocks. By 1963, the date of earth orbit, it is expected that more than 80% of all computer functions can be performed by this method. Advantages are numerous; high memory densities, extremely small size, small weight and proper consumption.

c. Self-healing, or adaptive programming techniques as a means for back-up on component reliability.

d. Electroluminescent-photoconductive memory devices should be considered for their radiation and magnetic invulnerability. In this regard, pneumatic bi-stable elements should be considered for the same reason.

e. Photochronic storage devices have advantages in high storage densities, 1 billion bits/cubic inch. Certain applications, such as semi-permanent storage could benefit from this feature.

4.2.6.4___

The following projects in the Applied Research Area will be utilized to obtain improvements in computer technology:

3176 (U) Space Borne Computation & Control Techniques

الالعية الدينية والمائم ومصيحا الأرار المسم

4421 (U) Digital Computation Methods & Techniques



This decement contains information affecting the national delease of the littled States within the meaning of the Explorage Lews, Title 18, U.S.C., Section 793 and 794, the transmission or revolution of which in any meaner to an unorthorized person is prohibited by law. UNIVER IN TAL

4.2.7 COMMUNICATIONS

4.2.7.1

The manned lunar mission will require communications channels between the vehicles and earth and on the lunar surface for telemetry, T.V., voice, and vehicle control. Specific system parameters will depend on the characteristics of the ground tracking network and communications stations which will be used to support the lunar missions.

4.2.7.2

There are no significant technical problems associated with the development of equipment to perform the required communications operations. One exception to this general statement is that during re-entry radio transmission may not be possible at the lower frequencies utilized elsewhere in the mission because of the plasma shield set up by aerodynamic heating. One possible solution may be to provide a separate system operating at 10,000 mes for re-entry. Overall savings in equipment weight, and power requirements will result from careful analysis and identification of requirements for information transfer and maximum utilization of system components in a dual role. This will be done during the vehicle design phase. While not a requirement for early missions the capability to provide a secure communications link is desirable and will be considered during final design of the communications systems. A secure communications link will be a sequirement in later missions. Throughout all phases, communications links critical to mission success should incorporate a high degree of protection against natural or man-made interference, or deliberate jamming.

4.2.7.3

The following Air Force projects will be reviewed and used to provide the necessary results required for the lunex mission:

- 4335 (U) Applied Communications Research for Air Force Vehicles
- 4519 (U) Surface & Long Range Communications Techniques
- 5570 (U) Communications Security Applied Research

4.26

WDLAR-S-458

÷.



his decument centains information atlacting the national defanse of the United States within the meaning of the Exclonege Laws, Title 8. U.S.C., Section 793 and 794, the transmission or revolution of which in any manner to an unsutharized person is prohibited by Law.

1.1

الريار المتجود متجمع متروديكم

4.2.8 ENVIRONMENTAL DATA

4.2.8.1

Present knowledge of the lunar environment is extremely limited and it is necessary to obtain detailed information concerning the lunar composition, subsurface structure, surface characteristics, meteorite flux, level of solar and cosmic radiation, and magnetic field. This knowledge is required to design the equipments for the Lunex program so that personnel may be protected and the mission accomplished.

Linaid

4.2.8.2

The importance of lunar composition in manned exploration of the moon lies largely in the ability of the moon to provide fuel for vehicles and secondary power, as well as to supplement life support systems with additional water, radiation shielding material, and semi-permanent shelters. Of these lunar resources, water appears to be of major importance both as a fuel and in life support. Water will probably be present both as ice in permanently shadowed zones and as water of hydration in certain minerals such as serventine.

4.2.8.3

.


Present knowledge of lunar composition is almost entirely theoretical. The relatively low lunar density (3.34) indicates low metal content. By analogy with the compositions of meteorites it is generally assumed that the moon is composed of chondritic (stony meteorite) material. That this assumption is only partially valid is demonstrated by the fact that chondritic meteorites would have to lose about 10% of their iron contentin order to attain this lunar density.

4.2.8.4

The Air Force and NASA are presently trying to determine th lunar composition indirectly through study of textites, which may be fragments of the moon, and through study of micrometeoritic dust captured above the atmosphere. (Air Force efforts are funded under Project 7698).

4.2.8.5

The Air Force is trying to determine the lunar composition directly by means of spectrometric analysis of the natural X-ray fluorescence of the moon due to the bombardment of the lunar surface by solar radiation. The first knowledge of lunar composition is anticipated in March of 1962. (This work is also funded under Project 7698).



many and a ment of the second

This decument contains information affecting the national defense of the United States within the meaning of the Espionage Sows, Title 18, U.S.C., Section 793 and 794, the transmission or revelation of which in any meaner to an enauthorized person is prohibited by Sow.

4.2.8.6

TVV

MITTENT

الم المحمد المحمد المحمد المحمد المحمد المحمد المحمد المحمد المحمد المحمد المحمد المحمد المحمد المحمد المحمد ا المحمد المحمد المحمد المحمد المحمد المحمد المحمد المحمد المحمد المحمد المحمد المحمد المحمد المحمد المحمد المحمد

This document contains information affective the mational defense of t 18, U.S.C., Section 793 and 794, the transmission or revelation of which

NASA intends to measure the lunar composition directly by means of its Surveyor lunar probe now scheduled for mid 1963. Č2

•

and the second second

and a second second second second second second second second second second second second second second second

4.2.8.7

Neither Air Force measurements of overall lunar composition, nor NASA measurements of spot compositions will satisfy the requirement for location of lunar resources. The NASA Prospector vehicle scheduled for 1966 will obtain more widespread data, but what is urgently needed is detailed knowledge of the variation of lunar composition over the whole surface. This can only be accomplished by a lunar orbiting vehicle with appropriate instrumentation. NASA presently has this planned for 1965 and the appropriateness of their instrumentation remains in doubt. Also this is too late to meet the requirements of the LUNEX program.

4.2.8.8

The importance of lunar subsurface structure in exploration of the moon lies largely in a possible collapse hazard under vehicles and personnel, and in the possibility of utilizing subsurface structures as shelters and storage facilities.

Present knowledge of lunar subsurface structure is based on a theoretical extrapolation from the presumed origin of the surface features. The majority of lunar geologists believe that lunar craters were formed by means of the impact of large meteorites, and that only limited volcanism has occurred in the lunar highlands. The maria, on the other hand, are thought to be giant lava pools; although the melting is assumed to have been triggered by asteroidal impact.

Based on these theories of origin for the lunar surface features, it is thought that the subsurface structure of the lunar highlands will consist largely of overlapping layers of debris ejected from the impact craters. The collapse hazard of such material is negligible. The maria should be covered by no more than 40 feet of vesicular (bubble filled) lava, with maximum vesicle (bubble) size about six feet in diameter. Such terrain could present a collapse hazard, the severity of which will depend upon actual (rather than maximum) vesicle size.

It should be noted, however, that a rival theory for the origin of lunar craters holds that they were produced by volcanism as calderas. Should this theory be correct, the collapse hazard in the highlands would probably exceed that on the maria.

والمحافظ والمح

WDLAR-S-458

hin the meeting of the Esciences Laws, Title on ensetherized person is prohibited by Jaw.

4.28

×** -



In order to determine the lunar subsurface structure, it is necessary to place instruments on the moon. Thus, the Air Force, although contributing theoretical evaluations as described above (under Project 7698), has no program for directly determining lunar subsurface structure. NASA plans to place seismometers and a coring instrument in the Surveyor vehicle in mid-1963 to determine these parameters. Again, point measurements are not sufficient, and geophysical instrumentation adequate for determining subsurface structure from the lunar orbiting vehicle (1965) should be developed.

4.2.8.9

The importance of lunar surface characteristics lies in their critical importance in design of both rocket and surface vehicles and in lunar navigation. Critical surface characteristics include gross topography, microtopography and the nature of the lunar dust. Of these characteristics, knowledge of gross topography will be important in overall rocket design and in design and operation of rocket landing and navigational equipment. The microtopography (relief less than 20 feet) will be important in the design of rocket landing equipment and the vehicle for surface exploration. The nature of the surface dust will be nost important in design of the vehicle for surface exploration.

Present knowledge of gross topography shows that slopes are generally gentle, and topographic profile have been determined over a limited amount of terrain. Present knowledge of microtopography is very limited. Radar returns, once thought reliable indicators of low microrelief, are now considered by most space scientists to be so poorly understood that conclusions may not be drawn from them. Photometric data appears to indicate a rather rough surface, but this data is also subject to more than one interpretation. Present knowledge of the nature of the lunar dust is entirely theoretical. The leading school of thought holds that the dust is compacted and sintered. An opposing school holds that the dust bears an electrostatic charge. Should the dust bear an electrostatic charge, it would be very loose and probably subject to migration. The hazard to surface vehicles and even personnel is apparent.

Gross lunar topography on the visible face is presently being mapped by the Aeronautical Chart and Information Center based on techniques developed under Project 8602. Maximum resolution is about 1/3 mile, and average resolution is about one mile. Higher resolution photography and photography of the back side of the moon will be obtained by the lunar orbiting vehicle planned by NASA for 1965. A cooperative effort by ACIC and NASA is presently envisioned to produce the necessary topographic lunar charts.

WDLAR-S-458

This decement contains information effecting the national defense of the United States within the mounting of the Espisonal Lews, Title 18, U.S.C., Section 793 and 794, the transmission at revolution of which in any monner to an unauthorized person is provibilited by taw.

Microtopography is being studied by the Army Corps of Engineers through radar experiments. (The Air Force work is being done on the Millstone radar equipment) The nature of the lunar dust is being studied primarily by the Air Force under Projects 7698 and 8602 by means of radiometric studies from high altitude unmanned balloons and results are anticipated early 1962. NASA anticipates obtaining at least partial data on the nature of the dust from Surveyor (mid 1963) by television observation of the lunar surface and by the landing characteristics of the vehicle.

العواري الرادية كالمسيعينية بالحا

•

4.2.8.10

MICIENTY

Ś.,

The meteorite flux and level of solar and cosmic radiation near the lunar surface are important for the survival of personnel either on the lunar surface or in vehicles and shelters.

Present knowledge of these parameters is fairly precise as a result of satellite and deep space probe experiments by NASA and the Air Force. Only the radiation environment within the first few meters of the lunar surface is still speculative as a result of uncertainties in our knowledge of the interaction of solar and cosmic radiation with the lunar surface materials. It seems likely that a cloud of ions will be produced by radiation bombardment as well as secondary X-rays. The density of the electron cloud is unknown, and may be critical for lunar communications.

The Air Force is studying the lunar and cislunar radiation environment under Projects 6687, 6688, 7601, 7649, and 7663 bh means of satellites, deep space probes, and vertical sounding rockets. The NASA Surveyor vehicle (mid-1963) should give detailed knowledge of the radiation environment at the lunar surface.

4.2.8.11

The lunar magnetic field may be important to space and lunar surface navigation, and in its effects on ionized lunar materials.

The Russian Lunik II indicated that the lunar magnetic field must be very small. The Russians were not clear on how small, but it is generally thought that the moon does not possess a magnetic field. Thus, all magnetic effects should be derived from the very low intensity interplanetary field and magnetic fields, "frozen" into solar plasmas.

WDLAR-S-458

CRITTORNI L. 30

A second second second second second second second second second second second second second second second seco

This decument contains information affecting the national defense of the United States within the meaning of the Espionogo Laws, 1744 18, U.S.C., Soction 793 and 794, the transmission of probability of which in any manner to an unauthorized person is prohibited by taw:

4.2.9 MATERIALS

4.2.9.1 The Lunar expedition imposes rigid requirements on materials to maintain their characteristics while subject to radiation, vacuum, temperature extremes, and meteorites. This problem must be considered by the individual subsystem design. It is intended to point out here the overall material problem and programs which will contribute to its solution.

4.2.9.2 The absence of an atmosphere on the moon increases the radiative flux (particle and electromagnetic) from the sun and as such potentially increases the possibility of damage to man and light-weight plastic structures through the formation of free radicals and subsequent depolymerization. The need for light-weight shielding is apparent. The vacuum conditions of the moon would aggrevate the problems associated with noderately volatile constituents of plastics, lubricants, etc. For instance, the relatively volatile plasticizers in a plastic material could evaporate and interfere with the plastic function. Finally, the results of impact of micrometeorites on structural materials must be determined. All desirable properties must be acquired without penalty of weight. In addition to the problems encountered on the Moon, similar. problems are encountered while in transit. In particular the heating encountered on re-entry into the earth's atmosphere at 37,000 feet per second presents a severe material problem.

4.2.9.3 Some of the specific material requirements that can be identified are:

a. Inbricants that will function for long periods of time in a vacuum and temperature conditions such as exist in the moon.

b. Materials that will not sublimate in a vacuum at moon temperature.

c. Light-weight shielding material against meteorites.

e. Shock-absorbing material that will function at

d. Light-weight radiation shielding.

330**°F.**

÷÷;

14 - A 14

VDIAR-S-458

F

This decement contains information effecting the notional defense and United Sector Williams meaning of the Explorage laws, Title 18, U.S.C., Section 793 and 794, the interestistion or revelation of which is any manner or an enartherized person is prohibited by law

مىيىنى بىرى بىرى بىرى يېڭى ئىرى ئېرىنى ئېچىنى ئ ئېچىنى ئېچىنى ئېچىنى بىرى ئېچىنى ئېچىنى ئېچىنى ئېچىنى ئېچىنى ئېچىنى ئېچىنى ئېچىنى ئېچىنى ئېچىنى ئېچىنى ئېچىنى ئ





f. Coatings that will resist radiation, especially during periods of solar flares.

د جر الد

. . g. Glues and adhesives that will function with lunar materials.

4.2.9.4 Present projects to raise the level of technology in materials are listed below. They will be supported as required to insure success of the lunar mission.

- 7312 (U) Finishes and Materials Preservation.
- 7320 (U) Air Force Textile Materials.
- 7340 (U) Non-Metallic & Composite Materials.
- 7351 (U) Metallic Materials.
- 7371 (U) Applied Research in Electrical, Electronic, and Magnetic Material.
- 7391 (U) Energy Transmission Fluids.

4.2.9.5 While work in the basic research program cannot be counted on to provide technical break through within the time schedule of the LUNEX program, materials study of this type will be monitored so that all technical advances can be integrated into the LUNEX program. Specific examples of projects of this type are:

- 8806 (U) Research on Materials at High Temperature.
- 7022 (U) Surface and Interface Phenomena of Matter.

CALL LAND

9760 (U) Research in Properties of Matter.

4.33 WDLAR-S-458 SECTION FOR A CONTRACT AND A CONTRACT AND A CONTRACT AND A CONTRACT AND A CONTRACT AND A CONTRACT AND A CONTRACT A

4.3 TEST PLAN

6 X -

The development and production of the equipments for the Lunar Expedition will require a concurrent and detailed test program.

The test program will be carried out on the basis of research tests to establish design criteria, materials, tests, component tests and finally, a progressive series of tests as components are assembled into subsystems and major systems and structures. Integration tests for flight suitability will be conducted for all functioning systems and the complete vehicle. Payload effects on the booster structure will be determined with a simulated payload. Subsequently, a flight-type payload will be used to demonstrate booster-payload system compatibility, reliability, crew safety, and mission performance.

Emphasis will be placed early in the program on research tests to derive basic design criteria, define the configuration and determine aerodynamic parameters.

Tests are to be run at progressively higher levels as the design evolves. Thus, entire subsystems, combined subsystems and complex major structures are to be subjected to evaluation tests as necessary to investigate component and subsystem interactions, or to prove out complex structural designs.

A captive-test-vehicle firing program will be the culmination of ground development testing. The over-all objective of the captivefiring program is to demonstrate satisfactory integration of the propulsion system with other vehicle systems that have an interface, direct or indirect, with the propulsion system. The early tests will be conducted in a simulated vehicle with the airborne vehicle systems installed on a heavy-wall propellant tank section. The tanks will be supported by a test stand structure which will also restrain the tanks against propulsion system thrust forces. For final testing a flight-type configuration will be used during captive tests.

Flight testing of the High-Speed Re-entry Test Vehicle, the Abort System and Orbital, Circumlunar and unmanned Lunar Landing and Return Vehicles will complete the development program.

4.3.1 TEST CATEGORIES

4.3.1.1 RESEARCE TESTS

Tests will be run in appropriate research laboratories to define basic design criteria in at least the following technical areas:

WDLAR-S-458

THE TOTAL 4,34

This secondary contains information affecting an actional defenge of the United States within the maaning of the Explorage Lews, Title 18, U.S.C., Section 793 and 294, the transmission or revolution of which in any manner to an unsuthatized person is prohibited by law.

- a. Propulsion
- b. Heat transfer
- c. Aerodynamic forces and pressures
- d. Materials

2.2

30 v

1

e. Statics (structures)

4.3.1.1.1 Propulsion Tests--Wind and vacuum tunnel tests will be conducted to investigate the problems of multiple re-start in a vacuum environment, to develop throttleable techniques, to determine lunar landing problems, and to determine the desirability of using the same engines for lunar landing and lunar launching.

Tests will be made to evaluate the propulsion stage for the circumlunar flights and to determine the capability of the abort propulsion system to accomplish its objective.

4.3.1.1.2 Heat Transfer Tests--Testing will be required on the insulation for the liquid hydrogen tanks to determine:

- a. Optimum material thicknesses and weight
- b. The amount of liquid hydrogen boiloff
- c. The air leakage through seals
- d. The airload effect on structural integrity
- · e. The thermal bowing of insulation panels
 - f. The separation distance between panel and tank skin

Scale-model or modified full-scale air-conditioning tests will be conducted on engine compariments, adapter sections and flight equipment storage areas.

Heat transfer characteristics for selected materials, structures, and surfaces will be required to support the engineering design.

4.3.1.1.3 Aerodynamic Force and Pressure Wind-Tunnel Tests--Windtunnel model tests of the launch vehicle and payload configuration will be required to accurately determine the aerodynamic forces and moments imposed on the vehicle during the boost trajectory.

Contraction AL	4-35	S.C.	WDLAR-S-458
			the strength of the state of th
	CECHEE		• 1.

This decumpint canteles: Information affecting the noticeal defense of the United States within the meaning of the Espionage Laws, Title 18, U.S.C., Section 793 and 794, the transmission or corolotion of which is any manner to an unsucharized parsen is prohibited by law.

ten hunde til som at som ander som ander som ander ander at som ander at the source of the

These tests will provide data for determination of structural design criteris, aerodynamic stability and control parameters, and the performance penalty incurred by aerodynamic drag. The test program will include both force and pressure measurements through the flight Mach number range for which these effects are significant.

Wind tunnel testing of selected shapes at velocities never before studied will be necessary to determine re-entry vehicle characteristics. Particular emphasis will be placed on control surface capability and heating problems. Maneuverability limits, g loadings, re-entry corridor characteristics and subsonic landing characteristics must be determined in support of the engineering design program.

Integration and correlation of the ground wind-tunnel testing with the high-speed re-entry flight test program is essential.

4.3.1.1.4 Material Tests--A materials development test program will be undertaken to determine the allowable design strength values and provide design information on the selected structural materials over the appropriate temperature ranges for the base metals, ablative surfaces, and welded joints. Farticular emphasis will be placed on tendency toward brittle fracture under service conditions and in selecting materials for re-entry at 37,000 ft/sec. The testing program will consist of at least the following:

a. Smooth and notched static tensile tests of the selected materials.

b. Static tensile tests of welded joints, both fusionand resistance-welded, for the selected joint configuration for each type of sheet material.

c. Smooth and notched static tensile tests of the selected extrusion and forging materials.

d. Notched impact tests of the extrusion and forging materials.

e. Low-cycle, high stress fatigue tests of welded joints made by the fusion and resistance methods for the selected joint configurations in sheet materials.

This data will be accumulated for the appropriate temperature ranges, i.e., from elevated re-entry temperatures to the cryogenic temperatures in the tanks, as dictated by the projected environmental requirements. In addition, supporting tests such as metallographic examinations and chemical composition determinations will be made as required.

WDDAR-S-458

[].

This document contains information affecting the national defense of the United States 18, U.S.C., Section 743 and 764, the transmission or revelation of which in any manner t e meaning of the Espionade Laws, Title authorized person is prehibited by low.

4.3.1.1.5 Static Tests--The static-test program will include design and structural substantiation testing to demonstrate structural integrity of the Manned Lunar and Cargo Payloads.

Structural substantiation testing to design loads and temperatures will be accomplished on a full-size stub tank, identical (except for length) to the Lunar Landing Stage tank. This will ensure that load introduction and takeout will be representative of the flight article.

One complete interstage adapter will be tested to ultimate design loads under appropriate environmental conditions. The adapter will be attached to a stub tank identical to the Lunar Launching Stage tank section in every respect except length, to ensure realistic load introduction and takeout.

A stub tank will also be used to demonstrate the integrity of the Lunar Launch Stage tank construction under design loads and environments. Methods of introducing the payload vehicle loads into the adapter section and thus the Lunar Launch Stage tanks will be determined.

Tests will also be run on full-size tank bulkheads. These will be attached to a segment of typical tank structure, adequate to allow the bulkhead behavior to be representative of that of the flight article under design conditions. These bulkheads will be tested to ultimate design loads to ensure their structural reliability at all points within the flight regime.

Ground handling equipment tests will cover critical fittings and joints for structural substantiation of these items under design conditions.

4.3.2 DESIGN EVALUATION TESTS

C

-

Component design evaluation testing is defined here as informal testing conducted by the vehicle contractor, or vendor test labs, for the purpose of basic design evaluation prior to production release, and to pinpoint critical areas in prototype packages.

Qualification testing is defined as those formal tests performed on flight-type hardware to demonstrate compliance with design specifications. A qualification test plan will be prepared approxi-<u>mately 90 days after engineering go-shead outlining the qualification</u> test conditions. The qualification tests are to be performed in strict accordance with written and approved detailed test procedures, and witnessed by the Air Force, or an approved representative.

WOLAR-S-458

·····

-• ;

This decement contains information attaction the national defense of the United States within the manning of the Espionage Laws, 1716 18, U.S.C., Section 793 and 794, the transmission or sevelation of which in any mennes in a mouthering parson is prohibited by law.

The vehicle contractors test laboratories will conduct these tests, or subcontract and supervise them at an independent testing agency. Components to be tested will be determined during the engineering design effort.

Controlled environmental conditions will simulate conditions that airborne and ground support equipment are expected to experience during manufacturing, shipping, storage, preflight and flight.

Environmental testing conditions will be established based on data already obtained in research and development programs on large rocket-powered vehicles and associated support equipment. Conditions for shipping, storage and handling environmental tests are established in current military and commercial specifications. Subsystem, combined subsystems, and structural evaluation tests will be run in appropriate laboratory facilities to investigate component and subsystem interactions, and to prove out structural designs. Acceptance test procedures will also be developed for use in the factory on deliverable hardware.

A test plan describing the basic conditions and test objectives of each factory system test, along with the checkout parameters and recorded evaluation data, will be prepared.

A final acceptance test will be required t the time the contractor delivers the vehicle to the Air Force. Test conditions will be as close to the flight conditions as is feasible and safe. All systems will be energized and operated simultaneously.

A final acceptance test evaluation document will be prepared for use by the Air Force and the contractor in determining compliance with test requirements.

Systems acceptance test procedures will be based on all critical parameters required to determine proper functioning of each system in accordance with design specifications and drawings. This will assure a coordinated effort of vehicle design, test equipment design and factory acceptance testing.

4.3.3 FLIGHT TESTING

The LUNEX flight test program represents a long and expensive effort leading to the first manned landing on the moon. It requires basic research flights, equipment checkout flights, capability_______ demonstration flights and finally the manned and cargo lumar Expedition flights. This type of effort can only be achieved efficiently and at a minimum cost if the end objective is always clear and the program is designed to meet this objective.

WDLAR-S-458

•

This document contains information effecting the mational defense of the United States within the meaning of the Espionogia Laws, Tit 18, U.S.C., Section 793 and 794, the transmission or revolution of which in any mathem to an unauthorized person is prohibited by law

n en de la service de la service de la service de la service de la service de la service de la service de la se La service de la service de la service de la service de la service de la service de la service de la service de

4.38

The Lumar Expedition flight test program will provide many side, but important space capabilities. For example: in April 1965 the first orbital flight capability in a true space vehicle will be possible; in September 1966, man will make his first flight around the moon in a fully maneuverable and recoverable re-entry vehicle; and in August 1967 the first man will land on the moon. Essentially these can all be called test flights, but in each case the system is only at the beginning of its capability instead of being a dead-end item. Each of these capabilities may readily be expanded to provide a military capability if necessary.

The flight test program is summarized on the Lunar Expedition Test Schedule. The following major objectives will be accomplished in the indicated part of the test program.

4.3.3.1 HIGH-SPEED RE-ENTRY FLIGHT TEST

.

. . .

Since present wind-tunnel capabilities are limited to approximately 18,000 ft/sec., it is necessary to perform re-entry flight testing at velocities that range from 25,000 to 45,000 ft/sec. The major objectives of this test program are to:

a. Verify or disprove present theories on basic re-entry techniques as extrapolated to the stated velocity range.

b. Determine problem areas and develop new fundemental theory, numerical procedures and testing techniques where required for this re-entry range.

c. Identify the following:

(1) Items that can be investigated further on a laboratory scale.

- (2) Specific laboratory facility requirements.
- (3) Additional flight tests that must be rerformed.

d. Support the engineering design program for the LUNEX by providing the above data and special shape testing if required.

4.3.3.2 LUNEX RE-ENTRY VEHICLE FLIGHT TEST

The Lunex Re-entry Vehicle will be flight tested by various techniques and in varying environments. Each test will be designed to allow the vehicle to proceed to the next more

4.39 WDLAR-S-458

This decement cuntoise information affecting the national defense of the United States within the meaning of the Espionage Lows, Title 18, U.S.C., Section 793 and 794, the transmission or revealion of which in any monner to an unauthorized person is prohibited by few. difficult step. The major testing steps are presented below with the major test objectives for each step.

a. Prototype Drop Test

Contract of the second

OT

Prototype vehicles will be drop tested from a B-52, or equivalent, in both an unmanned and a manned series of tests. Each series will be designed to:

(1) Establish landing characteristics.

(2) Measure inherent subsonic, transonic, and hypersonic stability and control characteristics of the vehicle.

(3) Explore the flight characteristics of the re-entry vehicle in every possible portion of the Mach number spectrum.

(4) Train LINKI Crevs.

b. Orbital Test:

Maximum use will be made of SAINT orbital test information and unmanned and manned flights will be accomplished. These tests will demonstrate:

(1) The capability of the Lunex Re-entry Vehicle to operate in the orbital area.

(2) Re-entry capability at velocities of 25,000 ft/sec.

(3) The maneuversbility of the re-entry vehicle and its capability to land at a preselected earth base.

c. Circumlunar Test

This flight will use the Circumlumar Propulsion Stage and the Lunex Re-entry Vehicle. The major test objectives are:

(1) To send an unmanned and then a manned vehicle around the moon and return for an earth landing at a selected base.

(2) To check out guidance, flight control, communications and life support sub-systems in a true space environment prior to landing on the lunar surface.

(3) To perform manned reconnaissance of the lunar

surface.

WDLAR-5-458

a so you want the second second second second second second second second second second second second second s

-

This decoment contains information affecting the national defense of the United States within the meaning of the Explanage Lews, Title 18, U.S.C., Section 793 and 794, the transmission or revolution of which in any meaner to an unauthorized person is prohibited by law.

4.40

d. Lunar Landing and Return

The unmanned vehicle flights will check out the Manned Re-entry Vehicle and related systems to provide a completely automatic system before man first tries the most difficult step in the LUNEX program. The major test objectives for these flights will be to:

(1) Check out the Lunar Landing and Lunar Launching Stages.

(2) Check out the Cargo Payload's ability to deliver cargo packages to a preselected site on the lunar surface.

(3) Place three men on the lunar surface so that the initial surface reconnaissance can be accomplished prior to the arrival of the lunar Expedition.

4.3.3.3 LUNAR LAUNCH STAGE FLIGHT TEST

4.74

The Lunar Launch Stage will be initially checked under orbital conditions to:

a. Demonstrate space environment operation.

b. Demonstrate engine restart after "soaking" in space for an extended period.

c. Demonstrate automatic checkout, communications, and remote control capability.

The Lunar Launch Stage will then be flight tested with the complete Manned Lunar Payload for the unmanned and manned Lunar Landing and Return Missions.

4.3.3.4 LUNAR LANDING STAGE FLIGHT TEST

The lunar landing Stage will be initially checked out by drop testing. These tests will:

a. Demonstrate landing techniques and the capability of the selected landing system.

b. Evaluate the effects of unexpected terrain variation.

c. Determine the effects of malfunctioning equipment during the landing maneuver.

4.41

WDLAR-S-458

and a price in

This document contains intermation affecting the national defense of the United States within the meaning of the Esclosopy Laws, Title 16, U.S.C., Section 793 and 794, the transmission or periodics of which in any manner to an enoutherized person is prehibited by law.

d. Evaluate the effects of engine blast on landing surfaces similar to the predicted lunar surface.

The Lunar Landing Stage will receive its first space evaluation in orbit. The major objectives are:

a. Correlate drop-test data with orbital or space operations.

b. To determine the effects of space environment on the stage.

The first Lunar Landing with the Lunar Landing Stage will be accomplished with a cargo package as the payload. When this has been completed a Lunex Re-entry Vehicle will be landed unnanned. The test objectives are to:

a. Demonstrate the feasibility of landing large cargo packages on the lunar surface.

b. Demonstrate the feasibility of automatically lending a "manned vehicle" while unmanned.

c. Provide a man-rated system for the Lunar Expedition.

4.3.3.5 CARGO PACKAGE CONFIGURATION FLIGHT TEST

Various configurations for the Cargo Package of the Lunex Cargo Payload will be tested. The objectives are to:

a. Determine the Cargo Payload aerodynamic characteristics.

b. Demonstrate that the Cargo Packages can be delivered where desired on the Lunar surface.

4.3.3.6 ABORT SYSTEM FLIGHT TEST

The Area and

..... -11

ينجوس

The fact that a system of this magnitude must possess some measure of "unreliability" is recognized and a "fail safe" abort system is required to insure the survivability of the crew. The test objectives for the Abort System Flight Test Program are to:


a. Demonstrate that crev members in the manned Lunex Re-entry Vehicle can be recovered safely in the event of a malfunction.

3

b. Demonstrate that the Space Launch System is capable of shut-down, or thrust vector change, so that crew abort is possible.

CONFIDENTIAL WDLAR-S-458 4.42

This decomment contains interaction affecting the notional defense of the United States w 13. U.S.C., Section 793 and 794, the transmission or revolution of which in any mother to within the supervise of the Espionage Laws, Title a en unauthorized person is prohibited by law.



4.3.4 CHECKOUT AND TEST EQUIPMENT

4

The test equipment will be fully automatic with quantitative readout capability for all critical functions. The Lunex checkout equipment will be the same, or compatible with the Space Launching System checkout equipment. The equipment will be capable of checking out the complete booster and payload system as well as any individual, or isolated component, or subsystem. It shall be fully capable of checkout of any one stage, or the re-entry vehicle, as an isolated unit, and will mate with the stage interface functions and furnish appropriate operational or simulated error inputs to the stage systems.

For the time period of interest, it is entirely practical to incorporate malfunction prediction capability for preventative maintenance. This will entail a computer function which will accurately control and record the input and output signal values to each system or component. Variations in operation will be recorded and compared to predetermined failure values, or characteristics and will forecast the remaining service life of the system under test.

The checkout equipment shall be installed in each blockhouse and it may be used in conjunction with the launch area. This same equipment shall be utilized in the vehicle manufacturing checkout and test functions, as well as in the launch complex, receiving, inspection, and maintenance facilities.

The blockhouse equipment will monitor the launch control system commands and inputs as well as those of the payload. Because the launch control equipment will display only go/no-go signals, the checkout and test system will furnish quantitative displays of any function under question for human appraisal and decision.

When the systems are flown unmanned and on the early manned lunar flights it will be necessary to provide automatic checkout where appropriate via a telemetry link. As an example, prior and during lunar launch the checkout procedures will be monitored at the earth control station via the telemetry link.

(4.43 WDIAR-S-458						
	SDOROD						
	This document colligies information affecting the national defense of the United States within the meaning of the Espionage Laws, Title 16, U.S.C., Section 793 and 794, the transmission or retelation of which in any monner to an unarthorized person is prohibiled by faw.						

4.4 PRODUCTION PLAN

At the present time a detailed Production Plan is not available. However, the present preliminary design study will be completed on 30 June 1961 and the final report to be provided by six independent contractors will include their proposed Production Plan. When the study results have been evaluated a Production Plan for the Lunar Expedition will be prepared.

Several points are apparent at this time and they are presented for completeness in this plan.

4.4.1 QUANTITY

× • •

Limited quantities of early equipments will be required until the test program improves and increases the capability of each item and production quantities become possible. Thus, as development and testing proceeds the equipments will become more standardized and production techniques will become more applicable. When the Lunar Landing and Return flights are initiated it will be necessary to launch vehicles at rates that vary from one to two flights per month. When the Lunar Expedition is actually underway the launch rate will remain at a rate of two per month for an extended period. Considering the size, weight, complexity and importance of these vehicles this represents production rates even when compared to past aircraft or missile production programs.

4.4.2 QUALITY

TERRATTA

U.S.C., Section 793 and 794, th

The inherent reliability of the systems required for the Lunar Expedition program will be maximized by good design practice. Reliability testing represents a major effort of the test program, but the achieved reliability of these systems can only be maintained during production by an excellent quality control program. This means that good organization, adequate manning and early recognition of the quality control problem is essential. Close coordination is required between the quality control personnel and the reliability personnel in the design, development, and test program if the reliabilityprogram and the test results are to provide the proper guidance so that quality can be maintained throughout the production effort.

4.44

- T - R

n alfecting the notional defense of the Unite he transmission or revelation of which in any

ವರ್ಷ-ಅವರ್ಷ, ಪ್ರತಿಕ್ಷೆ ಪ್ರಕ್ರಿಯಲ್ ಪ್ರಾಹಿಷ್ಟಲ್ ವಿಶ್ವೇಷ್ಟ್ರಿ ಕೊಡಲಿಗೆ ಗ್ರಾಂಡಿಕೊಡಲಿಗೆ ಗ್ರಾಂಡಿಕೊಡಲಿಗೆ ಸಂಸ್ಥೆಯಲ್ಲಿ ಸಂಗ ಹಾಗೂ ಕಾರ್ಯ

WDLAR-S-458

المحصيفية لوالمستستوي

d fitates within the meaning of the Espionogy La manner to an unsutherized person is prohibited 4.4.3 LOCATION

1


• •

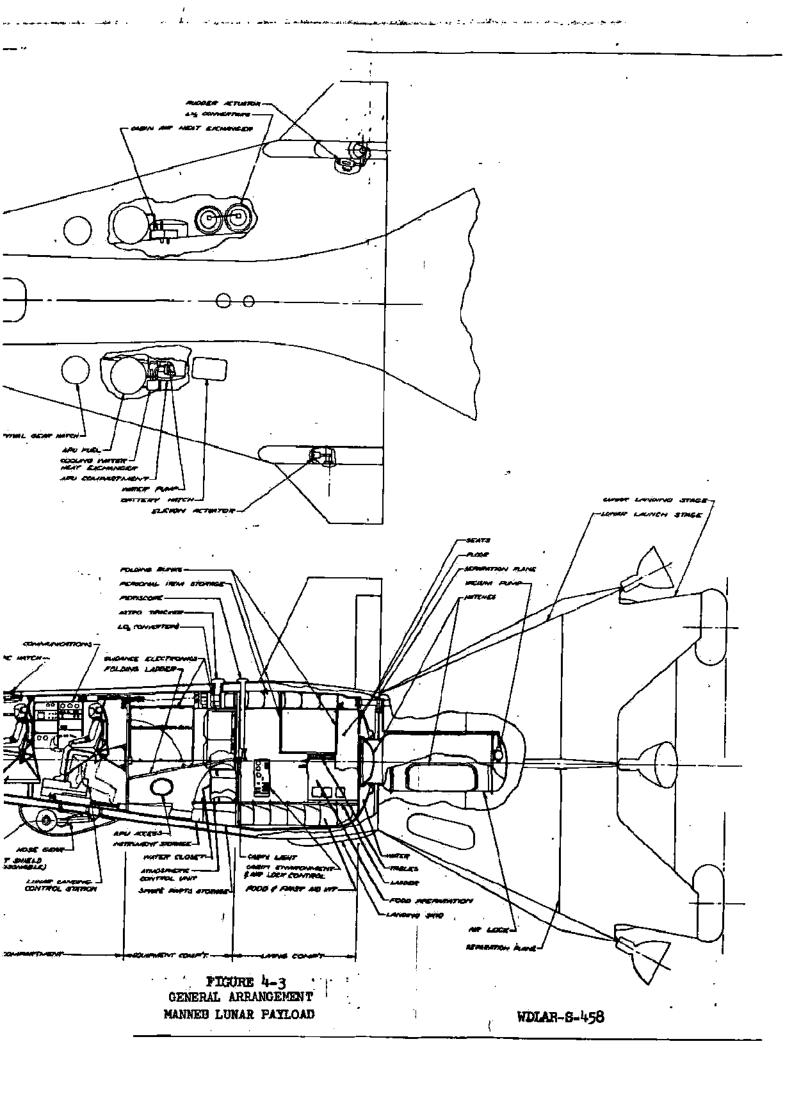
(

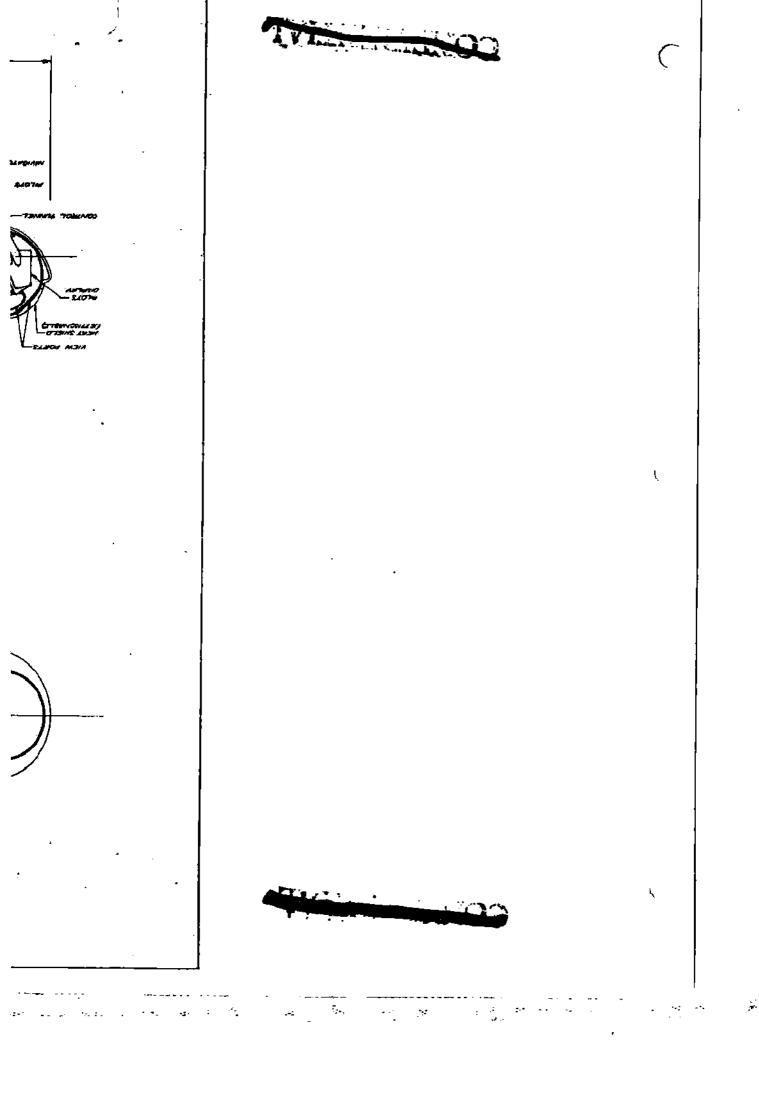
It is anticipated that most of the major systems and sub-systems can be manufactured at facilities, or locations presently in existence and available to the aerospace industry. However, the possibility does exist that certain items, such as the first stage solid propellant stage, may be manufactured at the lunar Launch Complex due to its size and transportation limitations. These particular items have not been specified at this time, but this will be done as soon as possible.


AL REAL

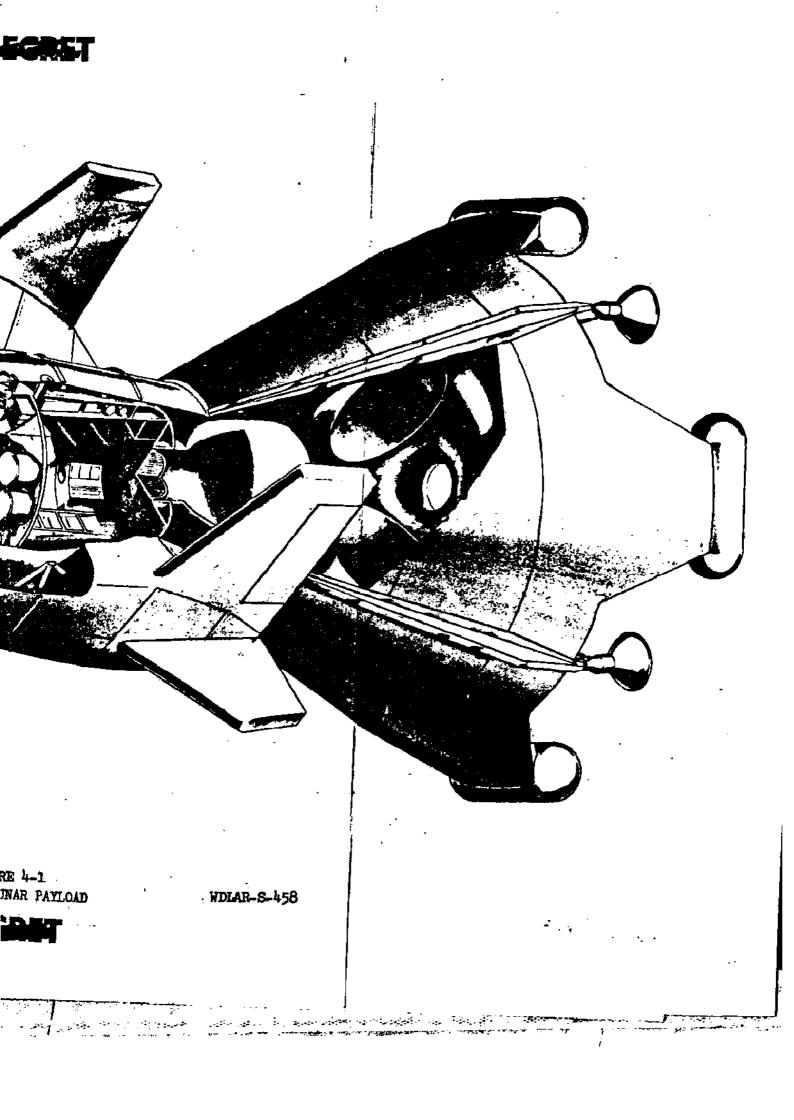
. .













BUDGST AND FINANCIAL


SECTION V

(

......

(

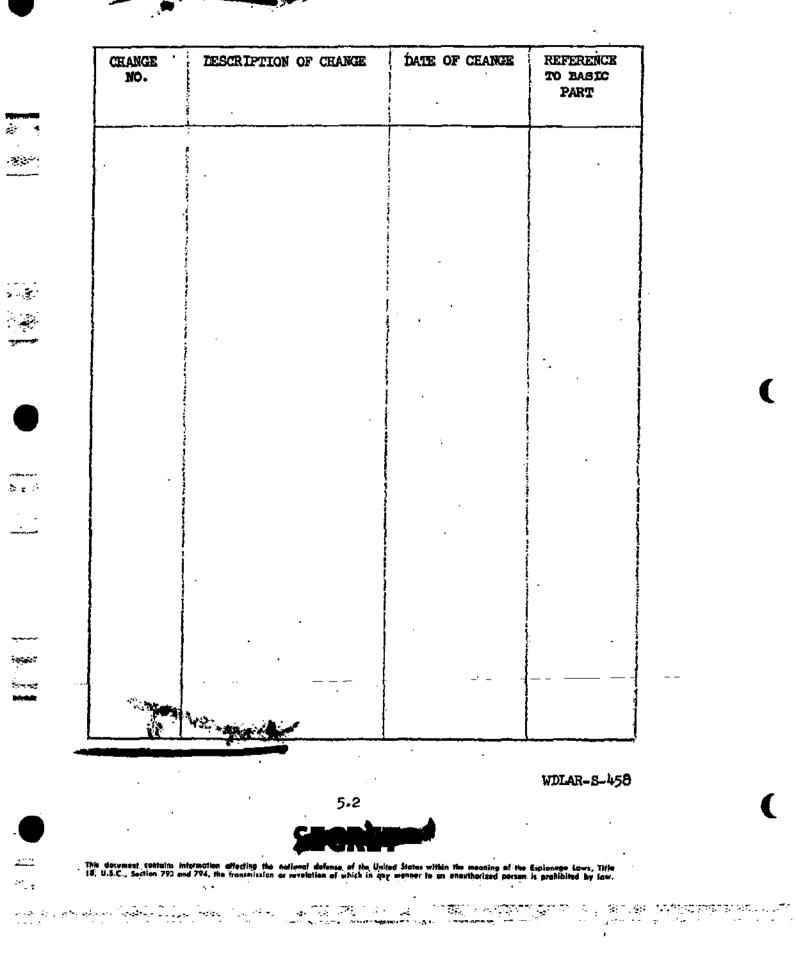
LUNAR EXFEDITION (U)






C

RECORD OF CHANGES







INDEX

TITL	e pagi	3.	•	•	•	•	•	٠	٠	•		•	5.1
RECO	ri) of	CHÂI	NGES	•	.=	•	•	•	•	•	•	-	5.2
INDE	x.	٠	-	•	•	•	•	•	•	•	•	•	5.3
5.0	INTRO	DDUCI	FION	•	•	•	•	•	•	•	•	•	5.5
5.1	BUDGE	CT ES	STIMA	TE	AND	FINAN	CIAL	PIA	1.	•		•	5.5
5.2	COST	esti	IMATE	s.	•	٠	•	•	•		۰	•	5.6
5.3	FY 62	2, 63	3 FIN	ANC	IAL	PLAN	•						5.7

ويعته

 (





•

~ •..

the state of the production of the



1

WDIAR-S-458

CONTRACTOR OF THE REPORT OF MAN

5-3



This document contains information affecting the national defense of the United States within the meaning of the Espionage Laws, Title 18, U.S.C., Section 703 and 704, the transmission of swelation of which in any manner to an exactivarismic serson is prohibited by law.

and the second second

Arthur - ۲۰۰۰ بنه کالک م

ngangaganan in si na si na si na si na si na si na si na si na si na si na si na si na si na si na si na si na Na si na si na si na si na si na si na si na si na si na si na si na si na si na si na si na si na si na si na s



ويعيقونه يستحل والترجيس ولووران

(

(

1 .

...

1.441





...



. Ligen

ſ

13.

-3-

<u>_</u>2

_

This page intentionally loft blank

5.4 WDLAR-S-458 SECONDER This document contains information of stating the noticeal defense of the United States within the averting of the Espisacous Lewis, Title It U.S.C., Sociales 773 and 785, the transmission or revisation of which in any memory to an unautivatized parson is prohibined by isre-

. . . .

5. BUDGET AND FINANCIAL

5.0 INTRODUCTION

- -

The funding estimates for the Lunar Expedition Program are based on results obtained from previous concept, feasibility, and preliminary design studies. These results were published in the Lunar Observatory Final Report, Volume I - Study Summary and Program Plan, numbered AFBMD TR 60-44 and dated April 1960. The costing of this program was accomplished by the Rand Corporation and was based on a completely integrated program.

The funding estimates for the Lunar Expedition represent all the costs of establishing a habitable facility on the moon except the cost of developing the Space Launching System.

This funding would include a Lunar Transport Vehicle development program that would give the U.S. the capability of using the moon and space. Then if the need should develop in the future, the Lunar Expedition Facility could be expanded to support military operations. Studies have shown that the moon possesses real military potential and it could support a recallable deterrent capability. The development of the Lunar Transport Vehicle represents a minimum program for the Air Force to obtain control of the cislunar volume and the lunar surface.

5.1 BUDGET ESTIMATE AND FINANCIAL PLAN

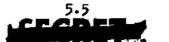
A preliminary design for the Lunar Transport Vehicle is presently being accomplished by six contractors on an active study program. This program was funded for \$300,000 in FY 61 and three of the contractors are each performing the design under a \$100,000 contract. The other three contractors are participating on a voluntary basis. The final reports for this preliminary design will be submitted to the SSD on 30 June 1961. Evaluation of these reports will follow immediately and the results will be used to revise this document where necessary. The LUNEX program has an Engineering Design competition scheduled for initiation in January 1962. This competitive effort would be evaluated and a decision on the manufacturing approach would be possible by January 1963. To accomplish this program the following funds will be required:

> Year \$



<u>FY-63</u>

Should the above funds not be made available, the schedule for establishing the lunar Expedition will be delayed proportionally to the delay in funding.



WDLAR-8-458

CONTRACTOR

This document contains information attenting the antional datance of the United States within the meaning of the Explorage Laws, Title 18, U.S.C., Section 743 and 784, the transmission of version of which in any manner to an estauthorized person is prohibited by law.

.....

5.2 COST ESTIMATES

e. .

ده من ال

1. The second second second second second second second second second second second second second second second

The funding requirements for the complete LUNEX Program are as follows:

F.Y. COSTS (In millions)

	1962	1963	1964	<u>1965</u>	<u>1966</u>	, <u>1967</u>	1968	<u>1969</u>	1970	1971
R & D	26.9	104	335	660	1084	1608			 	
Launch Facilities		8	64	64		i 				
Expedition Costs					 	·	1135	1023	798	631
Annual Total	26.9	112	399	724	1084	1608	1135	1023	<u>798</u>	631
Program Total										_7541

To accomplish the INNEX Program, additional information about the lunar surface is required at an early date. This means lunar surface photographs from a lunar orbiting vehicle and the delivery of a radiolight beacon to the lunar surface by a soft landing vehicle. Present NASA programs will provide some information and capability. However, to meet the INNEX program schedule, the following additional funding will be required by either the MASA or the Air Force:

Unmanned Vehicles

F.Y. COSIS (In millions)

	<u>1961</u>	1962	1963	1 <u>964</u>	1965	1966	1967
Innar Photographs and Radio-Light Beacon	15	75	85	15			
Recovery of Lunar Core Sample	_12_	35	85	2 85	265	85	24
ANNUAL TOTALS	27	110	175	<u>300</u>	265	85	24

5.6

WDLAR-S-458

Roman and Charles State (1977) An ann ann ann ann ann ann ann



This document contains information affecting the national defense of the United States within the meaning of the Espionage Laws, Title 18, U.S.C., Section 793 and 794, the transmission or revelation of which in any manner to an unawhorized person is prohibited by law.



5.3 FY 62, 63 FINANCIAL PLAN

• • •

1.85

- - -

----------- (

(

ſ

		ousands
	<u>FY-62</u>	<u>FY-63</u>
MANNED LUNAR PAYLOAD		-
Lunex Re-entry Design & Mockup	16,000	80,000
(2 cont'r, 8 M ea)		
Lunar Landing Stage	2,000	10,000
(2 cont'r, 1 M ea)	2 000	10,000
Lunar Launching Stage (2 cont'r, 1 M ea)	2,000	10,000
SECONDARY POWER		
Manned Vehicle Power System	600	1,000
Surface Vehicle Power System (15 kw)	100	300
Nuclear Lunar Facility Power (300 kw)	1,000	1,500
(Spur Program Support)		_,,,
JUIDANCE		
Mid-course System	200	450
Lunar Terminal System	300	450
Lunar Ascent System	100	300
Earth Return System	200	500
IFE SUPPORT	_	
Crev Compartment Design	400	1,000
Ecological System	1,000	1,200
Moon Suit or Capsule	500	800
COMMUNICATIONS & DATA HANDLING,		
Manned Vehicle Video System Design	400	1,000
Wide Band Moon-Earth Link Design	200	400
Secure Narrow Band Link Study	100	300
Man-Man Lunar Surface	300	650
aterials and Resources		
Re-entry Materials Research	1,000	1,300
Lunar Natural Resource Dev.	500	1,000
	26,900	112,150

MAURENT

5.7

WDLAR-8-458

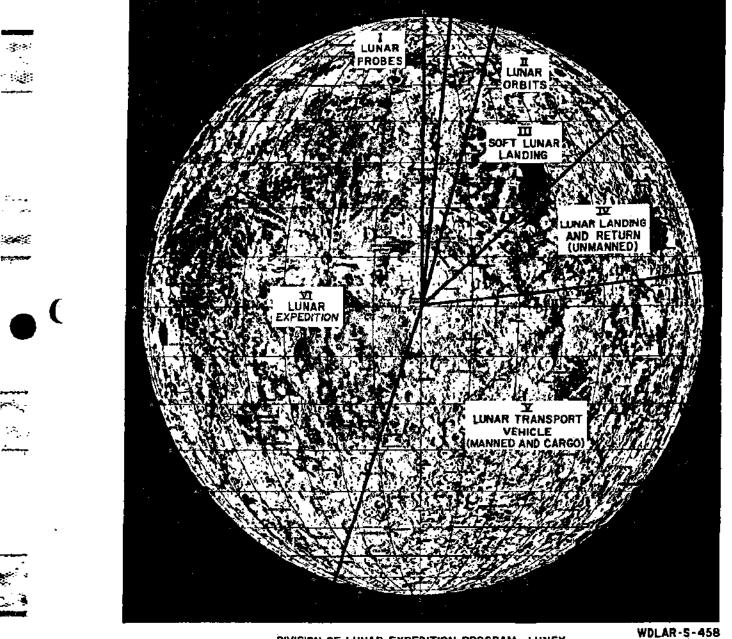
This document contains information affecting the national defense of the United States within the meaning of the Esplemage Lews, Title 18, U.S.C., Section 793 and 794, the transmission or revolution of which in any monner to an unoutherized sector is grahibited by law.

المان الماني المراجع المحلي المستلك المراجع المحلية المستلك المراجع المستلك . الحك الجور المراجع الحالة المحلة الموضوع المانية المحالة المحلية المول المحلية المحلي المحلي المحلومية المحالية المحلومية المراجع المحالي المحلية المحلية المحلية المحلية المحلية المحلية المحلية المحلية المحلومية المحلومية ا



-

CONFIDENTIAL

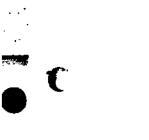


DIVISION OF LUNAR EXPEDITION PROGRAM - LUNEX

.



۰, <u>ج</u>ر ب




(



SECTION VI

PROGRAM MANAGEMENT

LUNAR EXPEDITION (U) (LUNEX)





GARNT.

RECORD OF CHANGES

,


÷

6.2 WDLAR-S-458	NA . MALE AND AND AND AND AND AND AND AND AND AND	CHANGE MO.	DESCRIPTION OF CHANGE	DATE OF CHANGE	REFERENCE TO BASIC PART	
All a reliance in the second sec	6.2 WDIAR-S-458 SECONDER decement contains information attacting the notional defense of the United States within the meaning of the Exploraged Lowic, Title U.S.C. Section 773 and 776, the transdission or sevalation of which in jay manner to an unsufferized person in prekibiled by low.					
An a second de la constante de la constante de la constante de la constante de la constante de la constante de	6.2 WDIAR-S-458 SECONDER decembert contains information attacting the meliocal defense of the Explorated Lows, Title U.S.C. Section 773 and 774, the transdission or revalution of which in boy manner to an unsufferized person in prohibited by low.					-
And a section of the second second second second second second second second second second second second second	6.2 WDIAR-S-458					
And a section of the second second second second second second second second second second second second second	6.2 WDLAR-S-458					
And a second second second second second second second second second second second second second second second	6.2 WDLAR-S-458					
And a second second second second second second second second second second second second second second second	6.2 WDLAR-S-458					
	a decement contains information affecting the mational defense of the United States within the meaning of the Explorated Laws, Title U.S.C., Section 793 and 794, the transmission or revolution of which in bay manner to an unsutherized person is prohibited by law.	ا ــــــــــــــــــــــــــــــــــــ	and the second second second second second second second second second second second second second second second		WDIAR-S-458	




. .

. Agrees (



INDEX

TITI	JE PAGE	6.1
RECO	DRD OF CHANGES	6.2
INDE	X	6.3
6.0	MANAGEMENT FOCAL POINT	6.5
6.1	RESPONSIBILITIES	6.5
6.2	PROGRAM OFFICE MANNING	6.6
6.3	ORGANIZATIONAL RELATIONSHIPS	6.7
6.4	AIR FORCE DEVELOPMENT AND SUPPORT	6.7
6.5	OTHER AGENCIES	6.8
6.6	MANAGEMENT TOOLS	6.8
6.7	PEP	6. 8







 $\sim c$

_

<u>چ</u>ھیا

*

. А. 4.

Intentionally Left Blank

6.4 WDLAR-S-458 1 1 A A

information effecting the national defense of the United States within the meaning of the Espionage Lavis, Title and 794, the transmission or revelation of which in any moment to an ensutherized person is praktished by faw. This document contains 16, U.S.C., Section 793

6. PROGRAM MANAGEMENT

6.0 MANAGEMENT FOCAL POINT

The focal point for management of the Lunar Expedition Program will be a Lunex Program Office within the Space Systems Division, AFSC. The Director of the Program Office will coordinate, integrate, monitor and direct all activities of the Lunar Expedition Program. Subordinate to the Director will be managers for major parts of the program. A tentative organizational chart for the Program Office is shown in Figure 6-1.

6.1 RESPONSIBILITIES

 $\mathcal{S}_{\mathcal{O}}$

a. The Earth Launch Complex Office will be responsible for the civil engineering aspects of building up the earth launch base. The immediate problem of this office will be a site selection survey.

b. The Earth Launch Vehicle Office will be responsible for all earth launch boosters required for this program.

c. The Lunar Landing and Launch Vehicles Office will be responsible for all development and testing of the Lunar Landing Stage and Lunar Launch Stage.

d. The Manned and Cargo Payloads Office will be responsible for the development of the 3-man Lunex Re-entry Vehicle and the Cargo Package. This will be one of the key offices in the entire program since it will be concerned with such major technical areas as life support equipment, re-entry problems, secondary power and structures.

e. The Communications and Data Handling Office will be responsible for establishing the communications network and centralized data handling organization. It will also concern itself with communications problems between the earth, the moon, and the Lunex Re-entry Vehicle and point-to-point on the lunar surface.

f. Guidance and Flight Control Office will be responsible for developing: ascent, mid-course, terminal, lunar ascent, and re-entry guidance equipment.

g. The Lunar Expedition Facility Office block (shown in dotted outline) indicates that that office will be established at a later time since the problems associated with the expedition facilities are not of immediate concern.

6.5 WDLAR-S-458

42.4

This decument coaloins information affecting the national defense of the United States within the mountag of the Espienege Laws, Title 18, U.S.C., Section 793 and 794, the transmission or revelation of which in any manner to an unauthorized person is prohibited by low.

معتانه المركز المراجعة المماركة، في المراجعة المركز المركز المعتان المركز المركز المركز المركز المركز المراجع ا الإسلام المركز المركز المركز المركز المركز المستقدية المعتمانية من أول مركز المركز المركز المركز المركز المركز ا

h. The Plans Office will be responsible for examining other potential uses of equipment developed for the Lunex Program. For example, the same equipment could be used for sending men around Mars and Venus, or perhaps effecting a landing on Phobos. Considerable planning also needs to be done regarding the exploratory phase of the Lunar Expedition.

CUNT

i. Programming Office will be responsible for scheduling and budgeting of the entire program. This office will have under its control a network of computers designated as the PEP program.

j. The Technical Integration and Support Office will be responsible for insuring the technical compatibility of all components of the system, such as, that the vibration is within tolerable limits during the boost phase when all components of the system have been put together. This office will also provide technical assistance to each of the main component offices. The component office such as the Manned and Cargo Payloads Office will not rely entirely on the Technical Integration and Support Office for assistance, but will be free to obtain the best technical advice available in the nation from whatever source is necessary, such as other government laboratories or universities. This Technical Integration and Support Office will be manned by Air Force officers who will be responsible for the various disciplines and for technical support from the Aerospace Corporation.

k. The Reliability Office will insure that a strong reliability and safety program is followed by all contractors throughout the program. Since reliability and safety is of such extreme importance in this program every effort must be made to insure the reliability of the final equipment. This can only be done by giving proper recognition to the problem at a high organisational level where policies and recommendations can be recognized and implemented.

6.2 PROGRAM OFFICE MAINING

A Program Office must be established immediately after program approval if planned schedules are to be met. It is estimated that an initial buildup to 72 officers plus 35 secretaries will be required. A requirement for 100 MIS will be established with the Aerospace Corporation. In view of the magnitude of the program, which will build up to more than one billion dollars a year, a larger Program Office will be required. Planning for these increased manpower requirements will be accomplished by the Program Office, after it is established. Suggested initial distribution



This document contains information affecting the national defense of the United Status within the mouning of the Espisnage Laws, Title 18, U.S.C., Section 793 and 794, the transmission or constation of which in any monner to an unanthorized person is prohibited by law

) of personnel within the Program Office is as follows:

Lunex Program Director 4 Plans. 4 h. c. Programing 6 Technical Integration and Support d. 20 Reliability е. 2 f. Earth Launch Complex 5 Earth Launch Vehicle 5 Lunar Landing and Launch Vehicle h. 5 1. Menned and Cargo Payloads 15 <u>J</u>-Communications and Data Handling 3 Guidance and Flight Control 3 k.

6.3 ORGANIZATIONAL RELATIONSHIPS

÷.

There will be a continual and energetic exchange of direction and information between personnel of the Lunar Program Office and development contractors. Because of the complex nature and magnitude of the program, the Program Director will be required to deal with many contractors from diverse technical areas. It is envisioned that an associate contractor will be selected for each major portion of the program, who will, in turn, use many supporting contracting various technological capabilities. Technical integration and support will be accomplished by the Aerospace Corporation under the overall guidance and control of the Program Office.

6.4 AIR FORCE DEVELOPMENT AND SUPPORT

AN DUTIN

جمعته مآدانها أيبتجه الالتباج لوأ التركرين الأ

2

The Lunex program office will work with the Technical Area Managers within AFSC. The Technical Area Managers have project responsibility for development of solutions to technical problems such as those associated with guidance, materials, rocket engine propulsion, life support, etc. Each Technical Area Manager will identify and emphasize those critical technical problems to which specific effort must be directed in order to attain a capability required by the lunex program.

and ant contains jolormotion affecting the aptibled defense of the United States within the manine of the Espienope Laws, Ti , Darwy Section 793 and 794, the transmission or severation of which is any manner to an exouthorized person is prohibited by la

6.7

WDLAR-S-458

🔨 di la seguri di selatori

6.5 OTHER AGENCIES

Specific arrangements will be made with other agencies as requirements arise in the development of the Lunex program.

STREEL PARALEST STATE

6.6 MANAGEMENT TOOLS

The basic philosophy of developing all elements of this program on a concurrent basis introduces rigid scheduling requirements. Specific tasks must be defined and scheduled. However, when development problems dictate that many factors be varied to keep abreast of advancing state-of-the-art, concurrency and even the end objectives are affected and possibly delayed. A management tool which uses an electronic computer will be used to support the Program Director in planning, operating, and controlling the Lunar Expedition Program. It will be initiated in the early stages of the Program and will continue to be used throughout the expedition phase. This management tool called Program Evaluation Procedure' (PSP) will assist the Director by providing:

a. A method of handling large masses of data quickly, efficiently and economically.

b. The capability to locate, identify and this correct trouble spots.

c. A capability of integrating the many varied and complicated facets of the Lunar Expedition Program.

6.7 PEP

يورد البيحة فكالا ليتحدون كالبراج

.

1

ķ

The HEP management tool is made possible through the use of an electronic digital computer. The scheduling and monitoring of many thousands of items required in the lunar Expedition Program make the use of this computer technique imperative. The PKP approach employs linear programming techniques with a statistical concept in conjunction with the electronic computer. This procedure facilitates the analysis of interrelationships of many thousands of program elements. The results are presented as program summaries upon which the Director can base decisions. (See Fig. 6-3)

·:#:75

The first step in using the PEP management tool is to make a detailed analysis of the overall Lunex Program. Each major event, milestone, or accomplishment that must be achieved is listed in chronological order. The events must be well defined and should occur at an instant of time which can be identified. A network, or a program plan chart, is laid out in which the events are shown as points or circles whose positions roughly represent their chronological order. Interrelationships between the events (circles)

6.8




WDLAR-6-458

الحيدي بالمراجعونة الفطاء

This decrement contains information affecting the patienal defense of the United States within the meaning of the Explorance Laws, Title 18, U.S.C., Section 793 and 794, the transmission or revelation of which is any moment to an unantherized person is prohibited by low.

الإسلام مرجلة المعصية والمحاوش والمستعم والمحاصر في المحاد المجمع المحق المحق المحقة المحقة المحقة



and sequence of events are shown by connecting lines. The line between the events represents work that must be done to proceed from one event to the next (See Figure 6-4). The computer then totals all of the expected activity times along every possible (in the thousands) route of the network from start to the end event. The PKP computer then examines the total times of the large number of paths in order to find the longest which is called the critical path. The critical path defines the sequence of events which will require the greatest expected time to accomplish the end event.


(.,

4

 \mathbb{R}^{n}

.....

The effects on a delay for any particular milestone or event on the entire program or on any other event can be quickly and efficiently determined so that corrective action can be taken if required.



م محمد وقد محمول المحمول المعلمة المحمد المحمد المحمد المحمد المحمد المحمد المحمد المحمد المحمد المحمد المحمد ال

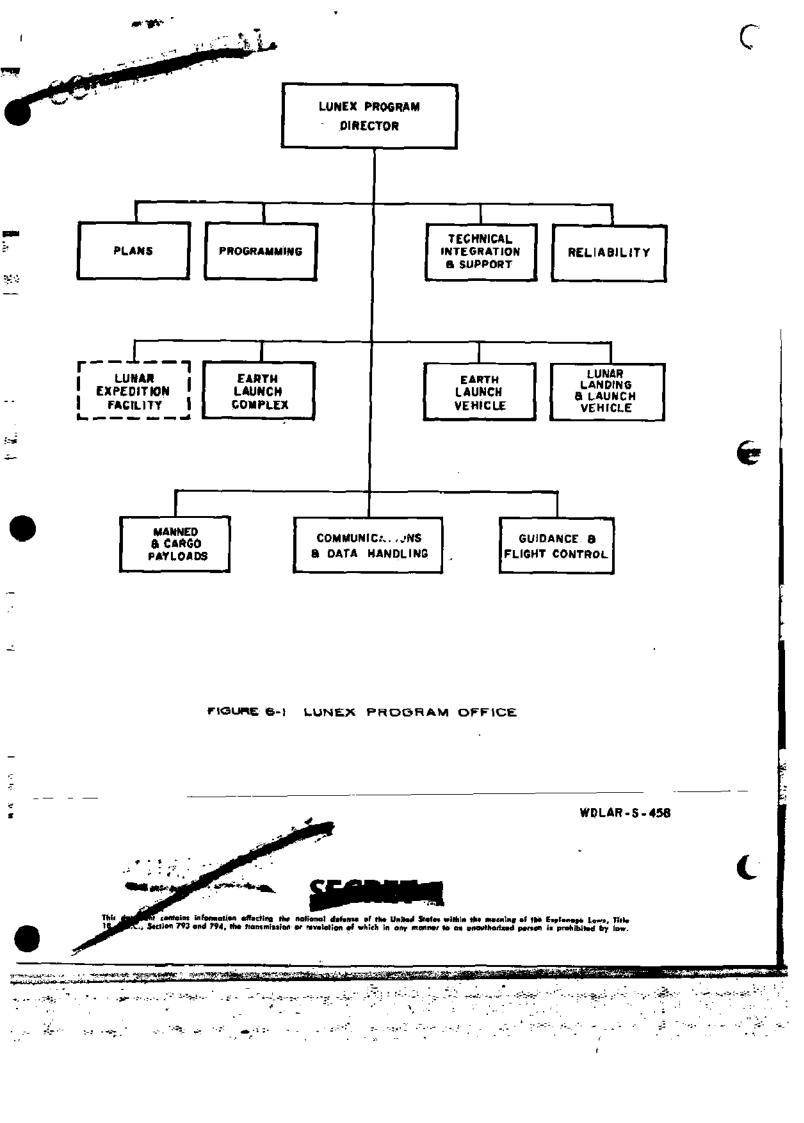
. . .

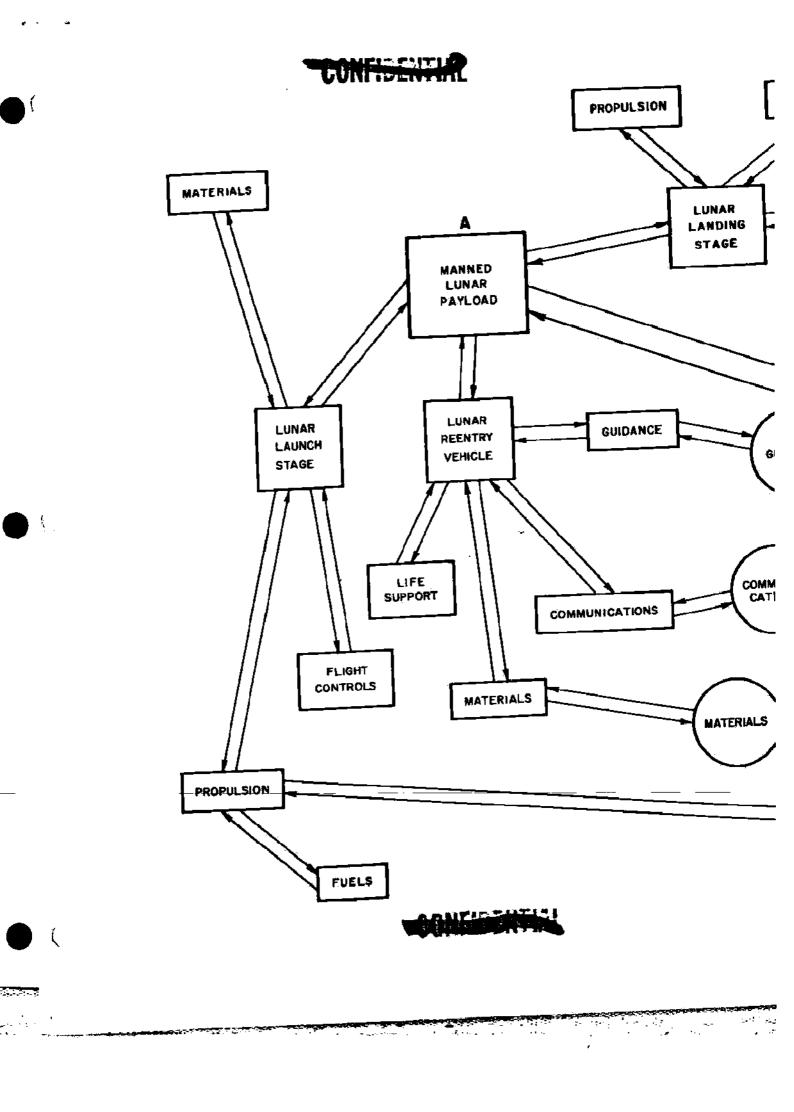
-

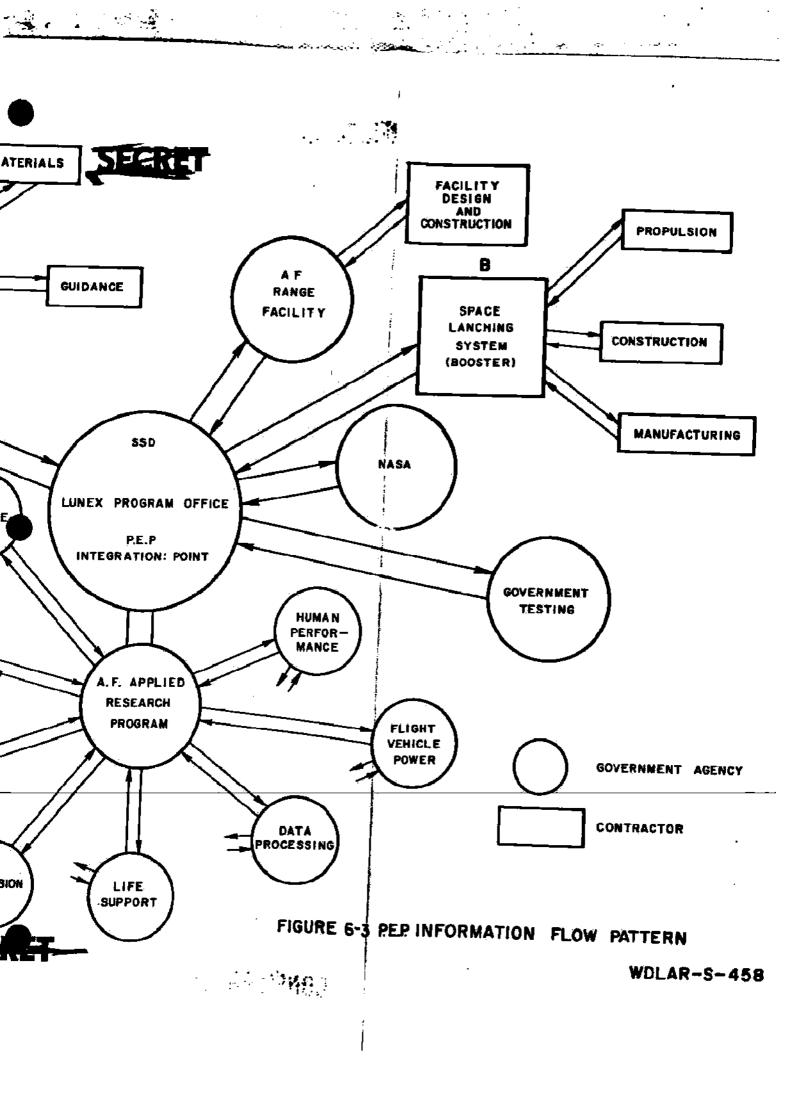
-

2014 - M2 - 44

≇ En en









. ..

<u>ې</u>

ं

- - E

(


(



SECTION VII

MATERIEL SUPPORT

LUNAR EXPEDITION (U) (LUNEX)







RECORD OF CHARGES

•

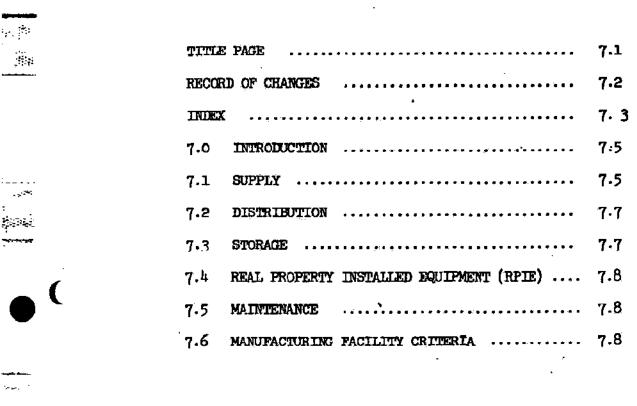
£


(

Change No.	DESCRIPTION OF (Jeanges	DATE OF CE	AAN 25 7 7	EFERENCE O BASIC PART
		·			
					•
		ł	,		
		• • •			
		4 1 1			
		Î.			
				ļ	
:		i i		Ì	
					•
	•		1		•
		- 5			
				ł	
					ر .
			N .	l	
	·				
2	19 A				
					•
<u> </u>		ł		_	
100		7.2		W	DLAR-S-458
ALC LOS	BINE	1.5	•		•
TITI	CI CI	E		•	
	information effecting the national a and 794, the transmission or revelati				



INDEX





This document contains information affecting the sectional defense of the United States within the 18, U.S.C., Section 793 and 794, the transmission or revolution of which in any manager to an even meaning of the Espionogy Laws, Title Merized person is prohibited by law.

ೆ ಕೆಲ್ಲಿ ಕೊಡೆದಲ್ಲಿ ಸ್ಥಾನ ಬೇಡಿದ್ದಿ ಬೇಡಿದ್ದರೆ. ಅವರ ಸಂಗ್ರಹಿಯ ಸಾಕ್ಷಿಯಾಗಿ ಮಾಡಿದ್ದರೆ ಎಂದು ಸಂಗ್ರಹಿಯಲ್ಲಿ ಕೊಡೆದಿದ್ದರೆ. ಸ ಕೆಲ್ಲಿ ಕೆಲ್ಲಿ ಕೊಡೆದಿಂದ ಸ್ಥಾನ ಸಂಗ್ರಹಿಯ ಕೊಡೆದಿದ್ದರೆ. ಸ್ಥಾನಗಳು ಸಾಕ್ಷಿಯಾಗಿ ಮಾಡಿದ್ದರೆ ಸಂಗ್ರಹಿಯಲ್ಲಿ ಕೊಡೆದಿದ್ದರೆ. ಸಂಗ್ ಕೆಲ್ಲಿ ಕೆಲ್ಲಿ ಕೆಲ್ಲಿ ಕೆಲ್ಲಿ ಸ್ಥಾನಗಳು ಸಂಗ್ರಹಿಯ ಕೊಡೆದಿಂದ ಸಾಕ್ಷಿಯಾಗಿ ಮಾಡಿದ್ದರೆ. ಸ್ಥಾನಗಳು ಸಂಗ್ರಹಿಯ ಕೊಡೆದಿಂದ ಸಂಗ್ರಹಿ




:

Intentionally left blank.

••••••

F



7. NATERIEL SUPPORT

7.0 INTRODUCTION

It is intended that this program use two significant concepts that will result in better management of the materiel support program. These are the Delayed Procurement Concept and the Responsive Production Concept. Under the Delayed Procurement Concept, the ordering and delivery of high-cost insurance-type spares is deferred until the final production run must be made, allowing for the accumulation of maximum operational experience with the new item before a final spares order must be placed. Under the Responsive Production Concept, a portion of the requirement for high-cost operational spares is procured in unfabricated, unassembled form. When the spares demand can be more reliably predicted, based on actual usage experience, additional complete spare items can be produced within a very short lead-time period. When experience fails to justify a requirement for additional complete spares, the materiels and parts involved can be utilized in end article production. The policy shall be to buy minimum quantities of high-value spares and maintain close control over their transportation, storage, issuance, and repair until they finally wear out, or are no longer required. Simplification of procedures and relaxing of restrictions on low-value items will provide the means (man-power, machine time, etc.) for more precise management of high-value items.

7.1 SUPPLY

Maximum utilization will be made of existing assets. Where practical, equipment and parts will be reclaimed from completed test programs, repaired, modified and overhauled to suitable condition for use in later tests and operational tasks. The procedures and paperwork involved with procurement of spare parts must be streamlined to permit maximum flexibility in planning and responding to a continually changing configuration. Immediate adjustment of inventories and reorder points must result from test program and engineering changes. Selection of spare parts should be made at the time of initial design to enable procurement of spare and production parts concurrently to eliminate reorder costs resulting from separate procurements.

WDLAR-S-458



This decement centaies information attesting the sational defense of the United States within the meaning of the Explorage Laws, Title 18, U.S.C., Section 793 and 794, the transmission or revelation of which in any manner to an unauthorized person is prohibited by law.

7.5

Determination of quantities, reparable-overhaul-modification planning, control etc., shall be accomplished and directed by a permanently organized and active group composed of personnel representing the engineering, production, materiel, reliability, quality control, procurement and contract departments, and the various affected sections within these departments such as design, test, planners, etc., attending as required. The AFFR will have a member assigned to this group for surveillance purposes and to provide logistic guidance on problems which may require advice from the Air Force.

Persons assigned to the group shall be well qualified by reason of experience and technical ability.

CONGIDENTIAL

÷.

 The procedures and paperwork involved shall be streamlined, taking due cognizance of the powers and capabilities of the above group to permit maximum flexibility in planning and the quickest possible response to changes and emergency situations.

The group will pay particular attention to control of hi-value items and items critical to the needs of the expedition and test program. Such items, particularly those potentially subject to imminent redesign, will be rigorously screened to assure economical inventory and the best possible repair, overhaul and modification planning at all times.

The group shall be responsible for the following:

a. Immediate adjustment of inventories and reorder points resulting from changes to the delivery schedule, the test program, and for engineering changes.

b. Inventory review and adjustment of initially established stock levels and/or reorder points in light of latest experience gained from the test program every time reorder or minimum stock levels are reached.

c. Review of stock levels, and adjustment and/or disposition of non-moving items on a continuing basis, but at intervals not to exceed sixty (60) days for any individual hivalue items and 180 days for other items, or at other intervals as agreed upon by the Contractor and the Contracting Officer. This is to include the return to production of any surplus quantities for rework to later design requirements.

7.6

WDIAR_S

This document contains. Information officating the motional datasets of the United Static within the meaning of the Esplanged Lows, This 18, U.S.C., Section 793 and 794, the transmission or revolution of which in any manner to an unauthorized porcen is prohibited by fou d. Control of repair-overhaul-modification planning.

7.2 DISTRIBUTION

The Contractors shall develop internal working procedures which encompass the following requirements:

a. Inventory levels shall be programmed to vary with anticipated utilization. Shipments in advance of estimated requirements will not be made except when it is clearly in the best interest of the program to do so.

b. Stock levels shall be minimized by maximum economical reliance on repair, overhaul, and modification of reparable items. Repair, overhaul, and modification turnaround time will be a prime determinant in establishing the minimum stock-level period for each item.

c. Where feasible (with particular emphasis on hi-value and critical items), inventory cost will be minimized by stockage of repair, overhaul and modification bits, pieces and components (relatively low-cost items) in conjunction with a pre-planned and flexible expedited repair, overhaul, and modification program, as opposed to stocking sub-assemblies and end items themselves (the relatively high-cost items).

d. Stock levels will be determined on basis of overall program needs and will be independent of the site location of the stock. Maximum utilization will be made of available contracted air transportation to minimize "pipeline" time.

7.3 STORAGE

1

Parts whether required for the test or expedition programs should not be segregated from production stock. This merely adds an unnecessary stockage cost-burden. By combining storage facilities with a co-mingling of stock, considerable cost savings can be effected. Spares and production stock serve as buffer stocks for each other. If multiple activities such as manufacturing, test, and the expedition are supplied from a single storage facility the chance of stockout would be



This document contains information affecting the national defense of the United States within the mooning of the Espienage Laws, Title 18, U.S.C., Section 792 and 794, the transmission or revolution of which in any manner to an unauthorized person is prohibited by few.

minimized.

7.4 REAL PROPERTY INSTALLED EQUIPMENT (RPIE)

Each contractor is charged with the responsibility of identifying, as well as determining the criteria for all items required for successful mission accomplishment. When the requirements have been determined the responsibility for accomplishing the required RPIE materiel support program will be assigned. This materiel support will include the necessary selection of spare parts to be stored at the manufacturing facility or at the launch site.

7.5 MAINTENANCE

The proposed operational mode of the LUMEX program is unique in that it retains all the features of a research and development program. In the time period designated as "expedition", it can be expected that in addition to a variety of missions the systems will be modified and improved, the launch facilities and support equipment may require modification, and technical development may force program changes. Since the expedition period is actually a continuation of the development and test program it is apparent that the systems and techniques developed during testing may also be continued for the Expedition.

An evaluation will be made to determine the feasibility of having contractors support the program throughout its entire life. However, in determining the total task, consideration must be given to the available Air Force manpower, equipment and facilities that may be used to support the LUNEX program.

7.6 MANUFACTURING FACILITY CRITERIA

THEFT

The equipment production facilities will preferably consist of an existing large aerospace plant convertible to LUNEX production with a minimum modification program. It may be necessary to find a facility that is adjacent to, or easily accessable to navigable waterways. The facility should obviously be located in an area containing an abundance of skilled manpewer. Manufacturing Test Facilities adjacent to the manufacturing facilities would be very desirable to reduce transportation problem.

WDIAR-S-458

this document contains information atfacting the national defense of the United States within the meaning of the Explorage Laws, Tithe 18. U.S.C., Settion 793 and 794, the transmission or revolution of which in any menter to an unauthorized person is prohibited by law.

and a stand of the second of the second and the second of the second second second second second second second An end of the second second second second second second second second second second second second second second

7.8

. .



• (

Certain items, such as the large liquid and solid boosters and propellant, will probably be assembled at the Luner Launch Complex and special facilities for manufacturing these items will be required at the launch complex. Thus checkout and acceptance test facilities will also be required at the launch complex.

JUNITIVEN

COMPANYANY AND

WDIAR-S-458

Many major manufacturing items, such as the lanar Landing Stage and the Lunar Launch Stage, will be produced at the manufacturers' facility. This will require propellant storage, or a propellant manufacturing capability at the plant, plus various test and check out facilities to support manufacturing.

As an example, the following test facilities will be required to support the manufacturing of the Lunar Landing and Lunar Launching Stages:


a. Configuration--For each of the two stages a Propulsion Test Vehicle Test Stand and two Flight Acceptance Firing Stands will be required. In addition, cold flow test facilities consisteing of one pad and three structural towers will be required.

Two separate test complexes will be needed - one for each of the two stages. There will be only one centrally located blockhouse with control and instrumentation carability for operating both complexes. Each hot firing stand would be located in accordance with a 2 psi explosion overpressure criteria. An explosive force calculated on equivalent IH₂ caloric content to TNT, shows that the hot stands should be no closer than 2000' to any other hot or cold stand.

b. Test Pad Configuration and arrangement - - Each hot test pad will consist of a concrete pad containing the launcher structure. The stage is erected by a mobile commercial type crane, and personnel access for maintenance is by work stand and ladders, or a cherry picker. No service tower will be required.

c. Thrust Level Measurement - - Thrust levels will be determined by measuring the chamber pressure and applying the result to the engine manufacturer's calibration curve. Tanking level is determined by the Propellant Utilization System.

7-9



his document contains information affecting the mational defense of the United Status within the magning of the Explanage Laws, Title 8, U.S.C., Section 793 and 794, the transmission or revolution of which in any monner to an enauthorized person is prohibited by law.




.

22



.

TITI	E PAGE	8.1	
RECORD OF CHANGES			
INDE	X .	8.3	
8.0	INTRODUCTION	8.5	
8.1	LUNAR LAUNCH COMPLEX	8.6	
8.2	LOGISTICS	8.7	
8.3	AEROSPACE GROUND ENVIRONMENT	8.7	




TTVI

d. Altitude Simulation Unit - - A plenum chamber, containing steam jets up stream of its exhaust bell, shall be attached to each engine for altitude simulation.

e. Flame Deflector ~ - The design is a conventional configuration elbow shaped shield cooled with a firex water injection system.

f. Propellant Storage and Handling Equipment - - A central IO₂ storage and transfer facility shall be provided for each of the two test facilities. The Junar Landing Stage facility shall store 350,000 lbs. of IO₂. Spherical, vacuum insulated dewars shall be used. The transfer unit shall be a motor operated centrifugal pump with 500 gpm and 100 psi discharge head capacity. The Junar Launch Stage Test Facility IO₂ storage shall contain 18,000 gallons in spherical dewars with a transfer pump capability of 200 gpm and 100 psi discharge head. Distribution lines for both complexes would be prefabricated, static vacuum, insulated steel pipe.

An IH₂ storage and transfer facility will be provided at each hot firing test stand and the cold flow test pad. The transfer system is an IH₂ gas generator system with air being the thermal source. Pressuring level in each tank would be 100 psi. The IH₂ storage capacity requirement for each Hunar Launch Stage facility is 15,000 lbs. and at each Landing Stage Site is 35,000 lbs. Again the storage facilities would be spherical dewars with segmented, prefabricated, static vacuum insulated stainless steel pipe distribution lines.



This document contains information effecting the national defense of the United Status within the newsing of the Explorage Laws, This 18, U.S.C., Section 793 and 794, the transmission or revelation of which in any memory to an exactly interior of probability laws,


a Saray Saray Saray

. تۇرىھىدە

≥:

<u>- 187</u>





× ***

SECTION VIII

• (

 $\mathbf{r} \in \mathcal{F}$

....

.`

(

CIVIL ENGINEERING

IUNAR EXPEDITION (U) (LUNEX)

,

8.1 WDLAR-S-458 Sec. A This document containt information effecting the pational defense of the United States within the 18, U.S.C., Section 793 and 794, the transmission or revolution of which in any mariner to un unaut meaning of the Espionage Li therized person is prohibited rs, Title by Sere. an an internet and the state of the Source and the Source and the state of the stat

,

τ.



(•

ſ

(·

TONFILMENT


2.5

- -.

Sé i ----

·-' - - - - -

This page intentionally left blank



8. CIVIL ENGINEERING

8.0 INTRODUCTION

As part of the lunar Transport Vehicle study, consideration was given to the facilities required for the launch and support of the Space Launching System and the Lunar Payloads. It was assumed that the manufacture of all boosters and the payload would be accomplished at existing factories. Facilities and equipment required for the manufacture of large boosters may be readily installed at factories having clearance sufficient to handle the booster. Large boosters such as required for this program must necessarily be transported over long distances by specially constructed barges. By selecting manufacturing facilities and launch sites adjacent to navigable waters, a minimum of overland transport would be required. A significant savings may be effected by providing launch capabilities at selective areas where existing support facilities, personnel housing, and assured tracking capabilities are available.

The logistic support for the launch rates indicated in this plan dictates that new propellant manufacturing facilities be constructed at the launch site and that transport barges and other vehicles be available to transport vehicle components from the manufacturing plants.

A modified integrated Transfer Launch System is envisioned for the lunar Transport Launch System. The size and weight of the Space Launching Vehicle, designated the BC2720, precludes the transfer of the entire Lunar Transport Vehicle after assembly, but the integrated transfer of upper stages and lower stages separately with a minimum mating and checkout on the launch pad may provide increased reliability and appreciable cost saving.

In order to achieve the highest launch pad utilization possible and to make maximum use of specialized capital equipment and highly skilled manpower, the application of operations research technology will be required. To handle the test load and the complex sequencing requirements presented by the three-stage Space Launching Vehicle plus the Lunar Payload, a computer controlled, integrated launch sequencing and checkout system will be needed. It is desirable to accomplish the maximum amount of systems testing in a protected environment prior to locating the vehicle on the launch pad, and to use the launch pad, in so far as is possible, for its prime purpose, that of preflight servicing and launching the vehicle.

8.5 VDIAR-S-458

his document contains information officiling the national defense of the United States within the mouning of the Espisnage Laws, 1746 8, U.S.C., Section 793 and 794, the transmission or revolution of which in any manner to an assurbuitzed person is prohibited by Jaw. 8.1 LUNAR LAUNCH COMPLEX

The Lunar Transport Vehicle System has a requirement for launch and support facilities suitable for manned lunar flight of a vehicle using a BC 2720 Space Launching System. Investigation of the launch pad requirements for a launch rate of two per month indicates that from 4 to 6 launch pads would be necessary depending on the launch site location and the means available for handling the booster. There are no existing launch pads capable of handling this vehicle, nor are there, at this time, facilities capable of conducting static testing of the "C" booster and the launch of the complete Lunar Transport Vehicle. It is possible that by combining the capabilities for both static firing and launch in two of the pads required, a significant cost saving may be gained and an accelerated test program may be effected. This would provide a capability for the launch of the "C" booster with or without solid boost during R&D flight test and for early test missions of the Lunex Re-entry Vehicle. The development and flight test of the "B" booster is planned at AMR during the development program.

It was assumed in the Lunar Transport Vehicle study that the manufacture of all boosters and the payload would be accomplished at existing factories. New and added facilities and equipment such as large forming brakes, special welding jigs, fixtures and machines, and large processing facilities would be required. In plants of sufficient size these facilities and equipment could reauly be installed. Further investigation comparing the relative economics of manufacture at the launch site versus manufacture at existing facilities is required to insure an economical choice.

Assemblies having a diameter exceeding 12 feet or weighing over 200,000 pounds cannot be transported over United States railways. A load of 78,000 pounds is considered to be the limit over selected highway routes. In as much as both the "B" and "C" boosters of the Space Launch Systems have diameters in excess of 14 feet, transport from manufacturing plant to the launch site must be by barge. The large quantities of boosters and the special environmental protection required suggest that specially designed barges be constructed to transport these assemblies. Harbors and docking facilities would be required near the manufacturing facility and at the launch site.

By locating the launch facilities at or near Cape Canaveral for an easterly launch significant savings may be



- -

WDLAR-S-458

Approximat centrics information effecting the sectional dyland of the United States within the meaning of the Espionant Laws, This are used to be a section 703 and 704, the treasmission or revolution of which in any manner to an unsutherized person is prohibited by law.

SEGRET

Cost I was to serve

ų,

effected. The use of existing administrative capabilities, personnel housing, assured tracking facilities, and technical support areas will provide a saving in costs and in leadtime required for construction of support facilities. Similar gains may be made by locating launch facilities at Point Arguello for polar launch. This does not mean that Cape Canaveral and Point Arguello are the only reasonable locations for the launch site. In fact, by extending the Atlantic Missile Range in a westerly direction across the Gulf of Nexico it is conceivable that a launch site in the vicinity of the Corpus Christi Naval Air Complex would provide the full use of AMR Range facilities with minimum overfly of foreign land masses. Likewise, extension of the AMR Range in a northerly direction to the coast of South Carolina would provide a similar accommodation.

8.2 LOGISTICS

• •

مدور الجش

11

ŧ

The logistic support for the launch rates indicated in this study dictates that new propellant manufacturing plants be constructed at the launch site. Existing propellant manufacturing plants are inadequate and the launch rates mentioned would use the full capacity of a separate propellant manufacturing facility.

a. Propellant use rates for a 2 per month launch rate are estimated as follows:

(1)	Liquid Hydrogen manufacture	50 tons per day.
(2)	Liquid Hydrogen storage @ launch pad	1.5x10 ⁶ pounds.
(3)	Liquid Oxygen/Nitrogen Manufacture	120 tons per day.
(4)	Liquid Oxygen storage @ launch pad	4 x 10 ⁶ pounds.

Barges will be required for transport of boosters from the manufacturing plant to the launch complex.

8.3 AEROSPACE GROUND ENVIRONMENT

A modified Integrated-Transfer-Launch System is envisioned for the Lunar Transport Launch System. This approach would allow the complete integration and checkout of the "B" booster together with the Lunar Transport Payload in a protected

	🗶 s 2
8.7	WDLAR-S-458
SECRET	Part Barelative

This decusion) contains information affecting the national dolonge of the United States within the meaning of the Exploringe Laws, Title 18, U.S.C., Section 793 and 794, the trapsmission or sensitive of which in any manner to an unauthorized person is prohibited by law.

n en la servici de la completa de la completa de la completa de la completa de la completa de la completa de l La completa de la completa de la completa de la completa de la completa de la completa de la completa de la comp

environment simultaneously with the assembly and checkout of the C2720 booster combination at the launch pad. The size and weight of the BC2720 Space Launching Vehicle precludes the transfer of the completely assembled Lunar Transport Vehicle from an integration building to the launch pad. It is feasible. however, to mate and integrate the "B" booster with the Iunar Transport Payload inside the protected environs of an integration building and when completed transfer the "B" booster and payload assembly to the launch pad for mating with the C2720 assembly. (See Figures 8-1 and 8-2). This can best be accomplished by a cliffside location or extending a ramp from the integration building to an elevation at the launch pad approximately equal to the height of the C2720 stage. The assembly and checkout of the "C2720" vehicle may be accomplished in two ways depending on the specific location of the launch ped and its accessibility to navigable waters. For a launch pad having no direct access to navigable waters, the assembly and mating of the solid segmented motors to the "C" booster would be accomplished at the launch pad. The extended time necessary to accomplish this assembly and checkout accounts for the difference in the numbers of pads required. It is estimated that 6 launch pads would be needed for this plan. For a launch pad having direct access to mavigable waters, the assembly and mating of the solid segmented motors to the "C" booster could be accomplished at an interim integration building located some distance away from the launch pad. After assembly and checkout, the "C2720" combination would be transported by a barge to the launch pad and mated to the "B" booster and payload assembly. By using this approach it is estimated that 4 launch pads would be adequate for the 2 per month launch rate. Final confidence checks and integration of the booster and facility interface would be accomplished at the launch pad.

ONFIDENTIAL

e L

The TNT equivalent of vehicle propellants was estimated in the following manner. The TNT equivalent of the liquid propellants was taken at 60% of the total LOX/IH₂ load for all stages. This is the figure currently used at AMR for TNT equivalence for LOX/IH₂. In this case, because of the great quantities of propellant involved, this degree of mixing is unlikely and the 60% figure would be conservative. Solid propellants are taken at 100% of the propellant weight. It is also considered that detonation of the solid propellants may cause the subsequent detonation of liquid propellants and vice versa; but, the simultaneous detonation of all propellants

This document contains information affecting the national defense of the United States within the meaning of the Explorated Laws, Title 18, U.S.C., Section 793 and 794, the transmission or revolution of which in any manufort to an unauthorized person is prohibited by law.

المانية المراجعة من من المراجعة المراجعة المراجعة المراجعة المراجعة المراجعة المراجعة المراجعة المراجعة المراجع المراجعة المراجعة المراجعة المراجعة المراجعة المراجعة المراجعة المراجعة المراجعة المراجعة المراجعة المراجعة الم المراجعة المراجعة المراجعة المراجعة المراجعة المراجعة المراجعة المراجعة المراجعة المراجعة المراجعة المراجعة الم

8.8

WDLAR-S-458

1.1.1

and the state of the

وشيعهما الترجا


SECRET

is not likely to occur. This philosophy resolves to consideration of INT equivalents of liquid propellants and solid propellants separately and they are not additive. The TNT equivalent of one of the four segmented solid assemblies is 680,000 pounds. The 60% TNT equivalent of the total liquid propellant load is approximately 1,300,000 pounds. Using the highest TWT equivalent (1,300,000 pounds) the inhabited building distance must be approximately 2¹ miles from the launch pad and minimum pad separation must be approximately 1 mile. For an inhabited pad adjacent to a launch operation, pad separation would be $2\frac{1}{2}$ miles. It is obvious that the real estate problem will be extensive. For a coastal location of "C" launch pads up to 18 miles of continuous coast line would be required for a distance of 3 miles inland. These distances can be decreased by creating a buffer between the pads. Locating the launch pads in ravines or indentations in cliff side launch locations might substantially reduce the land areas required. The selective location and orientation of the integration building and other support facilities to take best advantage of topography would do much to decrease distances and reduce costs.

The repeated launching of similar payloads in the Lunar Transport Launching System and the extended time between Launches from each pad indicates that a central launch control for all pads might be desirable. To avoid analog signal line driving problems and to allow greater distances than normal between the pads and the common blockhouse it is possible to use digital control for launch pad checkout and launch. Analog to digital conversion would essentially be accomplished at each launch pad and transmitted to the blockhouse via digital data link. With vertical mating, assembly and detailed checkout in the vertical assembly integration buildings, only gross, survey type testing or a simulated countdown and launch would be performed at the launch pad, since test and vehicle subsystem sequencing systems could be installed in both areas. Present day checkout methods, because of the many manual controls and long-time spans involved would not provide sufficient assurance of the high reliability of the complex integrated systems expected in the Lunar Transport Vehicle.


8.9


WDLAR-S-458






his decoment contains information officiting the notional defause of the United States within the mooning of the Espisnope Laws, 1996 In 1997 - Carlon 1997 and 2014 the American second and a birth and any analysis to an unsubschedule and an in termbolished by laws






CONFIDENTIAL

WDLAR-S-458



a se transfer de la segue de la seconda de la seconda de la seconda de la seconda de la seconda de la seconda s





. Эле

Neg. 13

-

(






Contraction of the second second

SECTION IX

PERSONNEL AND TRAINING

LUNAR EXPEDITION (U) (LUNEX)



SECRET MA

Contraction of the second states

TELEVISIONICIA I

l

-

2.51 W 14

CON

RECORD OF CHANGES

C

CONFERENCE 9.2 WDIAR-S-458	



INDEX

.

S.N.

	TITLE PAGE
	RECORD OF CHANGES
	INDEX
	9.0 INTRODUCTION 9-5
	9.1 PERSONNEL
	9.2 TRAINING PROGRAM
u .	9.3 PLANNING FACTORS AND GROUND RULES
	9.4 TRAINING
23.00 7	9.5 TRAINING PERSONNEL
4.7 /	9.6 TRAINING EQUIPMENT PACKAGE
	9.7 FACILITIES
•	9.8 BUDGET AND FINANCE
	ATBACHMENT
	IX - A PROJECTED MANNING AFSC'S
an an an an an an an an an an an an an a	IX - B LUNEX/SPACE LAUNCHING SYSTEM
	IX - C RE-ENTRY VEHICLE
	IX - D HUNAR LANDING STAGE
	IX - E INNAR LAUNCH STAGE AND CARGO PAYLOAD PACKAGE
1997 	IX - F INTEGRATED SYSTEMS
. (9-3 WDLAR-S-458
	SECREL
4:05 5. 48 wateria	This document contains information effecting the notional defense of the United States within the meaning of the Explanage Laws, Title 18, U.S.C., Section 793 and 794, the transmission or revolution of which is any manner to an expetherized person is prohibited by low.

1105 - 48 1207 - 48 1007 - 48 10000 - 48 1007 - 48 1000 1000 - 48 1000 - 48 1000 - 48 1000 - 48 1000 - 48 1000 - 48



.



Intentionally Blank

9.4 WDLAR-S-458

CONFIDENTIAL میں میں در میں 5.

.

(

€

. .

PERSONNEL AND TRAINING 9.

9.0 INTROJUCTION

This section of the lunar Expedition Program Plan (lunex) includes estimated personnel requirements to support the program and presents the training required to accomplish the end objective.

The personnel requirements were derived on the basis of the scope of the complete program and the personnel would be comprised of civilian and military personnel.

The training program was prepared by the Air Training Command and based on the Lunar Expedition Program Plan.

9.1 PERSONNEL

The accomplishment of the Lunar Expedition Program will have a manpower impact on the Air Force that is quite different than previous programs. The number of personnel actually on the expedition will be relatively small compared to the number of personnel required to support the operation. The actual contractor "in-plant" personnel required to accomplish this program are not included in the following figures. However, a general estimate of the total contractors' effort, based on the average estimated annual expenditure for the complete lanex program, would be the equivalent of one of our larger manufacturing companies with 60 to 70 thousand personnel. It should also be stated that this effort would undoubtedly be spread throughout the industry and not concentrated in one company and the previous statement is only for comparison.

The military and civilian personnel required to support the Lunex program is estimated as follows:

Space Personnel

145

145 Lunar Expedition (21 men at expedition facility, crew rates of 5)

9.5

Ground Personnel

يحاجد مرمد بالإخاص 3677


Lunar Squadron	100
Launch Squadron	873
Instrumentation Squadron	293
Assembly & Maintenance Squadron	860
Supply Squadron	562
Base Support Units	639
Administration	350



....

100

WDLAR-S-458



and states and a second states The second states are as a second state state states and a second states are as a second state state states are s

يرجعون وا

ONFIDENTIACOTE		
(Space plus Ground)		<u>3822</u>
Overhead		<u>1287</u>
Range Tracking Logistic Support Organization	940 347	
Grand Total Personnel		5109

9.2 TRAINING PROGRAM

1973

1.5

The remaining portion of this section of the Lunar Expedition Program Plan (Lunex) presents the Training Program. It is based on the limited data and information available at the time of preparation. The knowledge gained from the state-of-the art development of this program will of necessity have to be applied directly to the training areas to insure "concurrency" of the programs training development. Further, the training knowledge and experience acquired from current research and development programs must be studied for application to this program.

The concepts and plans projected in this part of the PSPP will be subject to constant revision and/or updating. Use of various simulators and synthetic training devices must be a part of the training program. Identification of the required training equipment and real property facilities to house them must be accomplished early in the program development to insure training equipment and facilities being available to meet the training need dates.

The unique mission of the Lunex program requires a comprehensive and timely source of personnel equipment data (PED). This information is required for space crew and support positions required to operate and maintain the space vehicles and support equipment. Development of such data must be initiated as part of the design effort to reduce the time element for follow-on personnel sub-system requirements.

No effort is made in this section to specify requirements for the Space Launching System since they are delineated in the Space Launching System Package Program.

This section of the Proposed System Package Program was developed under the premise that Air Training Command would be assigned the individual aerospace crew and technical training responsibilities for this program. Therefore, ATC must develop their capability concurrent with hardware development through the engineering design phases to support the expedition.

	9.6	WDLAR-S-458	(
	SEGNE	* ³⁷ **	
<u>铁切班</u> : ,	CONTRACTOR		



9.3 PLANNING FACTORS AND GROUND RULES

a. <u>Scope</u>:

This section is conceptual in nature at this time and embodies the basis for the training to be accomplished in support of the Lunar Expedition Program. It includes guidance for individual, field, unit and crew training.

b. Definitions:

.

E

(1) Aerospace Crew Personnel:

Personnel performing crew duty in the Lunar Transport Vehicle.

(2) Cadre Personnel:

Those personnel necessary for logistic planning, AFR 80-14 Testing Programs, and ATC instruction and preparation of training materials. The requirements for participation in the testing programs will include test instruments for category testing in accordance with paragraph 5 a (1) and (2), AFR 80-14, and Job Training Standards for the Integrated Systems Testing Program in accordance with paragraph 8 g (3), AFR 80-14.

(3) Main Complement Personnel:

Personnel employed in the receipt, check-out, installation, repair, maintenance and operation of the system.

(4) Support Personnel:

Air Force Logistic Command personnel required for support functions as well as other agencies' supervisors and planners:

(5) Types of Training:

(a) Type I (Contract Special Training). Special training courses conducted by contractors at an ATC installation, contractor facility or any other designated site.

(b) Type II. (ATC Special Training) Special Training Courses conducted by ATC training centers' instructors at an ATC installation, contractor facility, or any other designated site.

(c) Type III. Career training.

9.7

The second second second second second second second second second second second second second second second s All second second second second second second second second second second second second second second second sec All second second second second second second second second second second second second second second second se



WDLAR-S-458

GINENTIAI

(d) Type IV. Special training provided by ATC مرودة ميساوية مرداييم ومع training detachment instructors at the site of the organization requiring the training.

(6) Testing Programs:

(a) Component - the testing of the components of a sub-system, such as the guidance package, or ecological package.

(b) Subsystem - components assembled into a subsystem as the Re-Entry Vehicle Subsystem and tested as a unit.

(c) Integrated System - the Re-Entry Vehicle, Innar Launching Stage and Innar Landing Stage assembled together and tested as a whole system.

c. Assumptions:

21210

 $\mathcal{D}_{\mathcal{V}}^{\mathcal{C}}$

CONTRACTION SURL

(1) The man-rated Lunar Transport Vehicle will be available for use by the Lunar Expedition in 1968.

(2) ATC personnel will observe, participate and study the training programs developed for current research and development programs conducted under other government agencies and/or contractors.

(3) AFR 80-14 will be used as a guide for accomplishing the program testing.

(4) The terminology for normal levels of maintenance, i.e., organizational, field, depot, and shop, vehicle assembly and maintenance as specified in AFIC (AMC) letter MCM, dated 25 July 1960, subject: Standard Maintenance Terms and Maintenance Facility Nomenclature for Missile Weapon Systems will apply

(5) The Air Force Maintenance policy of maximum maintenance at the lowest feasible level will prevail.

(6) Due to the time phasing of the subsystems, special consideration must be given to the training facilities requirements funding for the Re-Entry Vehicle technical training programs.

(7) Testing Dates:

COMPUTIN

Start of Component Testing Dates are:

9.8

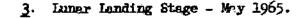
Re-Entry Vehicle - June 1963.

Iunar Iaunch Stage - February 1965. and and

المحمد مركز الله المحمد المحمد المحمد المحمد المحمد المحمد المحمد المحمد المحمد المحمد المحمد المحمد المحمد ال المحمد مركز الله المحمد المحمد المحمد المحمد المحمد المحمد المحمد المحمد المحمد المحمد المحمد المحمد المحمد الم المحمد المحمد المحمد المحمد المحمد المحمد المحمد المحمد المحمد المحمد المحمد المحمد المحمد المحمد المحمد المحمد

WDLAR-S-458





(b) Start of Subsystem Testing Dates Are:

1. Re-Entry Vehicle - November 1964.

2. Lunar Launch Stage - May 1966.

3. Lunar Landing Stage - July 1966.

d. Peculiar Requirements and/or Limitations:

(1) The unique mission of this program makes it mandatory that the following actions be accomplished concurrent with the development of the hardware:

(a) The contractors will develop the Fersonnel-Equipment Data information concurrent with the design of the hardware. This information must be available to ATC personnel for early planning purposes.

(b) Type I training dates reflected in the time phasing chart will require the use of R&D and test equipment as training equipment.

(c) Production schedules for R&D and Expedition equipment will include the training equipment required to support Type II and Type III training. Allocation and delivery priorities will be in accordance with AFR 67-8.

(2) An identification of personnel necessary to support this system has been made in order to assist in defining the training parameters. Changes to these estimates will be made as more conclusive information becomes available. See Charts IX A and B.

(3) Maximum Cross-Training will be provided as required to all personnel associated with this program.

(4) The requirement for follow-on training and the value of past experience is recognized and maximum retention of personnel is mandatory.

(5) New and peculiar training problems are envisioned for the technical personnel.

(6) The training of the aerospace crew personnel will require the development of a program which is unique to the Air Force.

WDLAR-S-458 9.9

. €is€

تو به

. .

e. Qualitative and Quantitative Personnel Requirements Information

(1) A QQPRI prepared in accordance with Mil Spec 26239A will be required to develop the training courses, course material and substantiation for the Personnel Classification changes.

(2) ATC and other applicable commands will furnish personnel for the QQPRI integration team and provide technical guidance to the contractor during preparation.

9.4 TRAINING

-

ġ

 TDENHIAL

a. Training Responsibilities and Concepts:

(1) Engineering Design Effort

(a) ATC will participate in the engineering design effort to insure that technical data is collated with the personnel sub-system for follow-on training program requirements.

(b) ATC will be responsible for training required in support of the R&D effort under AFR 50-9.

(c) Selection of the initial aerospace crew personnel and ATC crospace crew training instructors for the Junar Transport Vehicle will commence 8 months prior to the start of Category I Testing.

(d) All Lunar Transport Vehicle crews and military space launching support personnel will be phased into special training (Type I), 6 months prior to Category I Testing.

(e) Environmental space training for the selected crews and instructor personnel will start 9 months prior to the start of Category II testing and will be conducted by the Aerospace Medical Center, Brooks AFB, Texas.

(f) ATC Lunar Transport Vehicle crews will be phased out of training 30 days prior to the requirement for Type II or III aerospace crew training to provide follow-on training capability in this area.

(2) Flight Testing & Expedition Program:

9.10

(a) ATC will be responsible for all individual training, i.e., technical, aerospace crew, AGE and additional job tasks as required.

And State

WDLAR-S-458

-

(b) All requirements for Type I Special Training, AFR 50-9, in support of this effort will be contracted for by ATC.

Carl Contract

(c) ATC will maintain liaison with the contractor concerning engineering changes in the program during its development to keep training information in consonance with the program sub-program configurations and other concepts having a direct implication to training.

(d) Flight Testing & Expedition Crew proficiency will be the responsibility of the Lunex Program Director unless ATC is requested to furnish this training.

9.5 TRAINING PERSONNEL

.

1

• • • • •

a. Field Training Detachment (FFD)

The number of personnel required to provide training for lunar vehicle personnel will be determined during the training programming conference. QQFRI, TFR's, Personnel Flan, Operational Flan and Maintenance Flan will be available at this time.

b. Contractor Technical Service Personnel (AFR 66-18)

Contractor technical service personnel may be initially required to augment Field Training Detachment (FTD) personnel. CTSP requirements in support of this program will be phased out as blue suit capability is achieved.

c. Trained Personnel Requirements (TFR)

TPR will be developed by commands concerned upon approval of QQPRI, and will be tabulated as gross requirements by command, by AFSC and by fiscal quarter. These requirements will be phased on anticipated need dates for personnel to be in place at the testing sites, launch sites, and maintenance areas, and will be furnished Hq ATC in sufficient time to allow proper planning for required training.

9.6 TRAINING EQUIPMENT PACKAGE

a. General:

Training equipment requirements will be developed to support:

(1) Check-out and ground maintenance to be performed by the direct support personnel for the Lunar Transport Vehicle.

WDLAR-S-458 9.11

المشعر التعقيل

ONFIDENTIAL C

7

.

i-i-

(2) Flight test operations and maintenance to be performed by the responsible crews. In consideration of this, present and near future systems experience gained in the aerospace area will be applied to the Lunex program to assist in the identification of training equipment. The training for this program must be conducted in the most realistic environment practicable.

Sector Condema

(3) Post mission maintenance and test equipment.

b. Equipment Selection:

Selection of training equipment will be based on the following general rules:

(1) Maximum utilization will be made of training equipment programmed for other missile and space system training programs.

(2) During the initial phases, equipment programmed for test, development, and the expedition programs will be used to the maximum extent practicable when regular training periods can positively be scheduled in the use of that equipment. The lack of availability of such equipment will result in degradation of training.

(3) Equipment selection will be made in consideration of future and/or subsequent programs to provide maximum training capability in similar systems with minimum cost.

(4) Maximum use and development of training films, training graphics, and synthetic training aids and devices will be made to reduce requirements for critical operational items during the initial phases of the program.

(5) Training equipment will be identified in sufficient time to enable procurement and delivery in advance of equipment for use in the flight test and expedition program.

c. Planning Factors:

COMPTE

13

Planning factors for determination of Training Equipment Requirements:

(1) In view of the limited program information presently available, definitive planning factors upon which over-all equipment requirements may be based cannot be provided. However, for preliminary planning, the following factors may be applied to subsystems of the program to determine order of

> ا المقد ومحافظ المبلغ المربع عن المربع عن التيبية في عوم المحال المن المحال المراجع المحال المراجع المراجع الم المراجع المحال المالية في معرفة مست المراجع ومن مستموضية المالية المحال المحال المحالية المراجع وقد المراجع الم

WDLAR-S-458

magnitude. Provided Control Centers used for other space vehicles will be applicable to the Junar Transport Vehicle, category *I, **II, and ***III training equipment requirements as specified in USAF letter dated 30 January 1961, subject: Weapon System Training Equipment Support Policy will be as follows:

AND THE PARTY

. .

ىيەر ئەقتىر بايدىرىدارىيان بايلى بايلار. مەنبەيەرمىرى مەربىيارىيا بايلار مېرىرى

.

.....

<u>.</u>

(

. . .

-

Me.jor Vehic	cle Sect		Per cent of Sul Required for Tr		
(*	a) <u>Re-</u>	entry Vehicle		2	50%
	<u>1</u> .	Complete R/V -	lea		
	<u>2</u> .	Sub-systems of	R/V - 1 ea		
	<u>3</u> .	Major componen sub-system for	nts of each Bench Items -	1 e a	
(1) Lune	ur Launch Stage	2	1	50%
	<u>1</u> .	Sub-systems of Stage - 1 ea	Leunch		
		50% of Major C for Bench Item			
(a) <u>Luns</u>	r Lending Steg	e	1	00%
	Majo	or Components -	lea		
(d) <u>Carg</u>	o Package		1	00%
	Comp	lete Cargo Pac	kage	-	
(e) <u>Aero</u>	space Ground B	quipment	. 2	00%
		Complete set for and testing veh and included e	hicle sections		
	-	Complete set and for ma	s bench items aintenance trai	ning	
· · · · · · · · · · · · · · · · · · ·		onents/End Iter	ms		
*** Cat III Tr	aining	Aids/accessori	es (ID PANIA
		9.13		WDLAR-S-4	58
		_	-		
		SECRE	وي الم		х.С.
This document contains information (18, U.S.C., Section 79) and 794, the	itlacting the c transmission a	national defense of the Units a revalation of which in any	ed Status within the meaning t r wantur to an unauthorized p	ef the Explorage La nemati in prohibitie	yws, Titlø I by faw.

(2) Training films and transparencies requirements will be developed as soon as possible.

9 N 🖬

(3) Spare parts support will be required for all Category I and II training equipment.

(4) A continuing requirement will exist for the modification of training equipment. These modifications should be provided by review and processing of training equipment change proposals concurrent with operational equipment change proposals.

(5) Funding of P-400 money will be omitted in consonance with AFR 375-4, Pare 12.

9.7 FACILITIES

CONEU

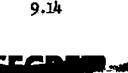
-

a. <u>General</u>:

The needs for training facilities should be est blished approximately three years prior to the dates at which Type II training equipment will be required. Facilities must incorporate sufficient flexibility to accommodate future updating of training equipment resulting from program configuration changes.

b. <u>Aerospace Crew Training</u> Facilities:

(1) Initial training for aerospace crew personnel will require the use of existing space training facilities. Joint-use agreements between NASA and other USAF agencies and the Air Training Command will be required to insure maximum utilization of these facilities. Aerospace Medical Center's facilities (Brooks AFB, Texas) will be utilized to the fullest. Inter-service agreements with the Navy for use of specific training device facilities should be considered for crew training.



WDLAR-S-458

This document sections information affecting the national defense of the United States within the meaning of the Explorage Lews, 1956 16, U.S.C., Section 793 and 794, the transmission or revolution of which in any manner to an anoutherized person is prohibited by Jow.



A LANGE AND

-

+

c. Other Training Facilities:

It is anticipated that Technical Training Centers now invexistence can absorb the additional technical training load without increasing the facilities. However, modification of existing facilities to provide training laboratories with specialized power and environmental systems will be necessary. This requirement must be identified in sufficient time to permit facility programming through normal procurement cycles.

9.8 BUDGET AND FINANCE

> Training Equipment Costs 8.

Funding will be required for training equipment identified in Section 9.6, Training Equipment Package.

b. Training Facilities Costs

Funding and costs of training facilities will be determined once the decision is made whether to build a Centralized Space Training Facility or to continue with decentralized procedures. Funding can then be determined for the required fecilities and modifications.

WDLAR-S-458 9.15 as within the a

This document consults information affacting the na 18, U.S.C., Section 793 and 794, the transmission or

منعور ملاح المراجع والد an ann air e جومانيعيا بالأسالياتيان

· · ·

			SLUMET	CO	NEIDENTIAL	
		FOR	CHART IX - A PROJECTED MANNING ARSC'S LUNAR TRANSPORT VERICLE PROC	RAM		•
Major Segment of System	Cadre Reguirement	ARSC	AFM 35-1 Title	Syster	a Association	
			PART A			
Vehicle Crew	1 (A FSC)	1388	*Aerospace Flight Test Pilot	vehicle, pr data input	rograms flight s to flight	
₩ •	l (ATC)	13XX	Aerospece Pilot	Instructor		
	l (AFSC)	1.588	*Aerospace Performance Engineer & Navigator	navigates a	and maintains	
, ,	1 (ATC)	1588				
	l (AFSC)	30000	*Aerospace Communications Electronics & Computer Specialist	cations and	d computer components.	
	l (ATC)	3000				
WAND IN THE PARTY SA		·	PART B			
Vehicle Support	**2 (AFSC)	3055 1/ 71	Electronic Digital Data Processing Repairman/ Maintenance Technician	computer a	ad associated equipment.	
	1 (ATC)			ONITIE	GNITIAL	
			9.16		WDIAR-8-458	
			•		•	
	* Proposed ** Numbers are on Type I Training Major Segment of System Vehicle Crew	** Proposed ** Numbers are estimates for Type I Training Cadre Major Segment of System Vehicle Crew I (AFSC) I (AFSC) I (AFSC) I (AFSC) I (AFSC) I (AFSC) I (AFSC) Vehicle Support **2 (AFSC)	** Proposed ** Mumbers are estimates for Type I Training Cadre Major Segment of System Vehicle Crev 1 (AFSC) 1 (ATC) 1 (ATC) 1 (AFSC) 1 (AFSC) 1 (AFSC) 1 (ATC) 1 (A	* Proposed * Munders cre estimates for Type I Training C-dre Mcjor Segment of System Mcjor Segment Codre of System Mcjor Segment Codre of System Mcjor Segment Codre Nego System Mcjor Segment Codre Nego System Mcjor Segment Codre Nego System Mcjor Segment Codre Nego System Nego Sys	* Proposed * Proposed * Munders are estimates for Type I Treining Grdre Major Segment Of System Nejor Segment Codre of System Requirement AFSC I (AFSC) 1 (* Proposed * Proposed CLEAR F. A. F. CUCTER DANNE PREC'S ** Mushers are estimates for Type I FreeIning Coars FreeDente Marker & Free's Free Danne Thankarter Value I Freedom ** dor Segment of System Coars Reguirement AFSC AFN 35-1 Fiels System Association ** dor Segment of System Coars Reguirement AFSC AFN 35-1 Fiels System Association ** dor System Reguirement AFSC AFN 35-1 Fiels System Association ** dor System Reguirement AFSC AFN 35-1 Fiels System Association ** dor System Reguirement AFSC AFN 35-1 Fiels Value Commander, fies vehicle, programm fields data impute to filest segments ** (ATSC) 130X Accospace Fields Hatrustor 1 (ATSC) 130X *Accospace Comminication Electronice & Computer Data vehicle commander, Asset in vehicle maintenians **** 1 (ATSC) 300X *Accospace Comminication Electronice & Computer Maintenine sitemane, Asset in vehicle maintenine sitemane, Asset in vehicle maintenine sitemane, Asset in vehicle maintenine sitemane, Asset in vehicle maintenine sitemane, Asset in vehicle maintenine sitemane, Asset in vehicle maintenine sitemane, Asset in vehicle maintenine sitemane, Asset in vehicle maintenine sitemane, Asset in vehicle maintenine sitemane, Asset in vehicle maintenine sitemane, Asset in vehicle maintenine sitemane, Asset in vehicle maintenine siteman

1						
``````````````````````````````````````	Major Segment of System	Cadre Requirement	AFSC	AFM 35-1. Title	System Associet	ion
• •	Vehicle Support (Continued)	2 (AF9C)	29373	Airborre Radio and Elect: Jic Counter- measure Operator Technician	Operates and Re end redio Elint	equipment.
		1 (ATC)				
		2 (AFSC)	42250/ 70	Instrument Repairmen/ Technician	Vehicle Instrum	ents.
		S (VESC)	42251/ 71	Mechanical Accessories and Equipment Repair- man/Technician	Maintenance of accessories.	n <del>e</del> chanicel
4 ⁻		l (ATC)				
	•	2 (AFSC)	30151/ 71	Aircraft Electronic Navigation Equipment Repairman/Maintenance Technician	Maintain electr equipment.	onic navigation
		1 (ATC)				
		1 (AFSC)	30150/ 70	Aircraft Radio Repair- man/Maintenance Tech.	SHF, UHF data 1	Ink equipment.
		l (AFSC)	30253/ 73	Aircraft Electronic Countermeasures/ Maintenance Technician	Repair Airborne Elint equipment	
ت <u>د</u>		l (AFSC)	46250/ 70	Weapons Mechanic/ Maintenance Supervisor	Capsule ejectio	n system and
				9.1 <b>7</b>	المواجع المراجع	WDIAR-8-458
4. . [#] . ●				SECRET		

	Major Segment	Cadre Requirement	AFSC	AFM 35-1 Title	System Associati	on	
	Vehicle Support (Continued)	1 (AFSC)	56850/ 70	Liquid Fuel Systems Meintenance Specialist/ Technician	Liquid Air System and systems.	fuel 👘 🖓	
		1 (ATC)					
		2 (AFSC)	53450/ 70	Airfreme Repeirman/ Technicien	Airframe including no	se cone.	
		1 (ATC)					
+		2 (AFSC)	4 <b>2152/</b> 72	Aircraft end Missile Pneudraulic Repair- men/Technician	Repairs Hydraulic and Systems.	Preumetic	
		1 (ATC)					
		2 (AFSC)	4 <b>2353/</b> .73	Flight Control/Auto Pilot Systems Repair- man/Technician	Checks out and repair pilot system.	s auto	
		2 (APSC)	31150/ 70	Guidance Systems Mechanic/Technician	Mainteins and repairs guidence systems/infr detections and absoch equipment.	s-red	
3.		1 (ATC)					
ť		2 (AFSC)	31 <b>25</b> 0 [/] 70	Control Systems Mechanic/ Technician	Maintains and repairs control systems.	vehicles	ut strater
		1 (ATC)				CONFUTOR	NTTAT
		2 (AFSC)	00370	Abort System Vehicle Technician	Mainteins and repairs abort system.		
				9.18 St. 18	2W	ILAR-5-458	
				_			_

.


.

٤.

ţ .

•

.



-

÷

i

•

۹,

÷

, **%**. *

y ₹ ₽

•

10 e 1

۰.

,

**'**-,

.

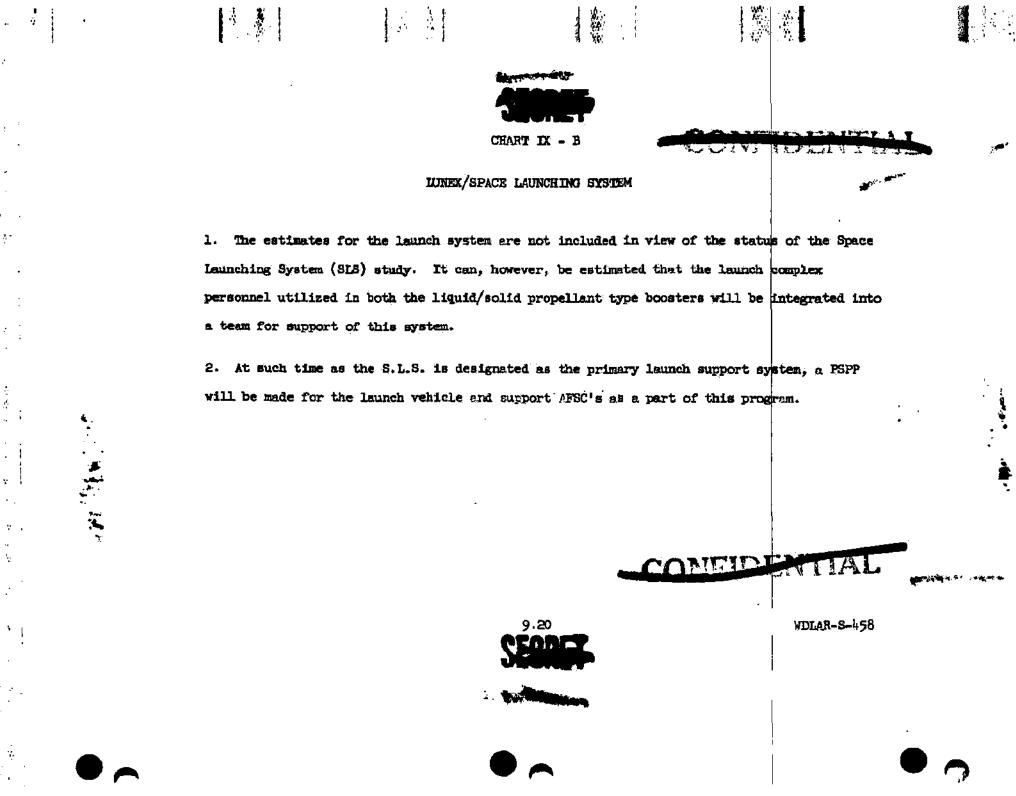
 $\frown$ 

保護

. .

· .

Major Segment of System	Cadre Requirement	AFSC	AFM 35-1 Titlesson	System Association	
Vehicle Support (Continued)	2 (AFSC)	43351/ 71	Missile Engine Mechanic/Technician	Propulsion system and retro rockets.	
	1 (ATC)		•	COMMA	
	2 (AFSC)	42350/ 70	Aircraft and Missile Electrical Repairman/ Technician	Electrical System	<b>1, 1</b> %
	1 (AFSC)	56650/ 70	Refrigeration Specialist/ Supervisor	Maintain refrigeration and ventilation equipment.	
	1 (AFSC)	30152/ 72	Aircraft Early Warning Radar Maintenance Repair- men/Technician	Radar Doppler Navigation Equipment.	
	1 (ATC)		many recard claim	•	
	2 (AFSC)	<b>27250/</b> 70	Air Traffic Control Operator/Technician	Operates acquisition and precision approach radar.	
	1 (AFSC)	30551/ 71	Electronic Digital Data Processing Repairman Operator/Technician	Insures proper operation and repair of approach computer.	
	1 (ATC)				
Additional Specia	list	62271	Diet Supervisor	Supervises dietetics.	
		90150/ 70	Aeromedical Specialist/ Technician	Sub-professional tasks for physical exams and treatment.	
		58250/ 70	Fabric, Leather and Rubber Products Repair- man/Repair Supervisor		
		92250/ 70	Personal Equipment Specialist/Supervisor		17.
				WDLAR-S-458	



27

7

2

•

.

γ.

j k

PROGRAM SCHEDULE			_					_	_	_	_,		<b>.</b>	5			G		N	Į
RE-ENTRY VEHICLE	T		_	-	-	C۱	ł	61	L			•	I		_			CY	6	ĥ
Chart IX-C	ŀ	ŀ				1	1	4	ls	9		•	1	ŀ					Π	[
ATC Input to PSPP	T	Γ	Г	Т	K	T	Г	Γ	T	Γ	Г	Γ	T	Г	T	T	Г	Π		ſ
SOR or ADO Published	T	Г	Γ	T	Γ	Г	K		T	T	T	Г	Г	Г	T	T	Γ	Π	Π	
SPO Established	Τ	Г	Г	T	Γ	Γ	Ľ		Γ	Γ	Ţ	Γ	Г	Г	Г	Г	Γ	$\square$	Π	
ATC SPO Rep Appointed	T	T	Γ	T	Γ	Γ	Ľ		Γ		Γ	Γ	Γ	Γ	Γ	Γ	Γ	Π		
Prime Training Center Selected	T		Γ	Γ	T	Γ	K	Γ	Γ	{	[_	Γ	[	Γ	Γ	Γ	Γ	$\Box$	]	
SSP Prepared, Finalized	Т	Г	Г	Т	Г	<b>F</b> _	Γ	Γ	Ľ		Γ	Ι.	Г	Γ	Г	Г	Γ	Π	П	
Contractor Selected	Ţ	L	Г	Т	Γ	Γ	Γ	Ţ	Г	Γ	K	Γ	Γ	Γ	Γ	Γ		Π	Π	
PSS Data Contracted		Γ	Γ	Γ	Γ	Γ		Ī	Γ		Г	Γ	n		Γ			Π	Π	
PED Effort Starts	Т	Г	Γ	T	Г	Г	T	1		Γ	Γ	Γ	Г	C	T	Γ		Π	Π	
Training Facilities Requirements	Т	Γ	T	T	Γ	Γ	Γ	Γ			Г	Γ	ſ	κ.		Г		П	Π	-
OQPRI Effort Starts (Components)	Т	Γ	Γ	Γ	Γ	Γ	Γ				Γ		Ī	Γ	K			Π	Π	
TEPI Effort Starts (Components)	Т	Γ	Γ	Γ	Γ	}	Γ	Γ	Γ		[	Γ	Γ	Γ	K	Γ		Π	П	
Test Directive Coordinated	Т	Γ	Γ	Γ	Γ.	Γ	Γ				Γ	Γ	Γ	Γ	1			រា	1	
QQPRI Integration Team (Component)	Τ	Γ	Γ	Γ	Γ			F			Γ	Γ	Γ						Ω	
OOPRI Review (Component)	T	Γ	Γ	T	Γ	Γ	Γ	Γ	Ţ		ŗ	Γ	Γ	Γ	Γ	Γ		Π	Ω	
Draft QQPRI Received (Components)	T	Γ	Γ	Γ	1	Γ					F	Γ	Γ		[	Γ		П	Ĩ	ļ
Prelim OOPRI Approved (Components)	T	1	T	T	Γ	T		t			t		Γ	Г	ſ			Π	T	•
Draft TEPI Received (Components)	T	L	Γ	Γ				Γ			<b>1</b>		1-	Γ				П	1	/
Test Plan Prepared	T	Г	Γ	Γ		[-		Γ					Г					Π	7	/
Training Parts Pre-provisioning	T			Γ		<b>_</b>			П		1-		L	Π					Ţ	/
Training Program Conference	Т		Γ												Γ			Ĩ	T	
Training Program Requirements																		Т	Т	
Training Parts Provisioning	Т			Γ										Π				T	7	-
Crew Selection	T													Г				1	1	1
Mock-Up and DEI				Γ										Π				T	T	1
Tech Speci Tng (50-9) for Component Test				-														T	T	
Test of Components	Γ													$\Box$				T	Τ	
Type II Tng Effort Starts	T																	T	T	
Subsystem QOPRI Integrated	Γ											[]		$\Box$				Ţ	Τ	
Subsystem TEPI Integrated	$\mathbf{I}$											[]		$\Box$					Ţ	
Subsystem QQPRI Approved														$\Box$				Т	T	
Subsystem TEPI Received	Г													$\Box$				Т	Ι	
Subsystem Testing Begins														$\Box$				Ι	1	
Evaluation of The Starts																		Ι	Ι	
	L													$\Box$					Ι	
																			Ī	
														$\Box$				I	Ι	
					$\Box$													_	Ţ	
				E	H		H							$\Box$				1		
				$\square$			$\Box$							$\sqcup$				_	1	
		Ł		<b>]</b>		1	11	4	\$	0		D	1	F		4		T	IJ	ł
																		_	_ <b>_</b>	-

A CONTRACTOR


-----

- C



- 42

----



A M J J A S O N D J F M A M J J A S O N D


WDLAR-S-458

and a second second second second second second second second second second second second second second second

JEW

			T						-	_			- 1	—	_	-					—
	··· <del>··</del>	-1	╁	T	-	<b>-</b>	) - 1	CY TT	6	3	<b>-</b>	<b>.</b>		Ļ	-7	┆ ┺╈┱╾┑	<b>C</b>	Y	64		
		<u> </u>	1			A		1	1		0			J	٢ļ			1		5 0	止
_	-	╉	╀	╀	╀				+	$\downarrow$	╞	$\square$		$\square$	┦	╇		_	$\left\{ \right\}$	4-	╀
· ·	-+	╉	$^{+}$	╉	┢	┢	Н		╉	╉	╋	H		┢	╉		$\square$	╉	╉╂	╉	╀╸
· · ·	1	1	1	t	L		Π		1	1	t	Ħ			1			1	Ħ	1	1
	-+	╉	╀	╀	╉╍		$\left  \cdot \right $	$\square$	╉	╉	╄	$\mathbf{H}$		-	╉	╉╺		╇	╃┥	╉	╀
	-+	╋	╀	╞	$\mathbf{T}$		H		t	┥	╀	Ħ		╘╌╋	t	╉╴		╉	┼╉	╧	t
	1	1	L	L		П	Ц	$\square$	1	1	1	Π			1			1	П	7	F
a an an an an an an an an an an an an an	-+	╉╴	╞	╞	┢	-	H	$\left  \right $	╉	╋	╀	╢	-	╞	╉	╉┤	+	╉	╂╂	╉	╀
	┊		T	t						t					1	t				1	Ì
		+		Ļ	$\square$				╇		_	Ц	_	4	┢			Ļ	$\downarrow$	1	╞
	+	╉	┢	╞	┢				╋	╀	┢	╂┨	┨	╉	╉	H	╉	╋	╏╊	╉	┢
	1		L	L					1	Ţ		П	1	1	Ţ		1	1	Ħ	T	L
	-+	-	╉┤	┞	H	⊢		╡	╉	╀	┝	$\mathbb{H}$	┦	╉	╀	╢	+	╀	╟╢	╉	┢
	1	$\mathbf{t}$	t	t	Ħ				1	t	t	Ħ	1	Ŧ	t	Ħ		t		t	Ľ
		╀		┞	┞╌┥			┦	╉	Ļ		┦┦	4	4	╞	╀┦	╉	╇	┞┟	+	$\vdash$
	1	╈	H	┢			f	╉	╉	╀	┢	╞┼	┫	╈	╉	॑┤	╉	╀	¦-	┦─	H
	_	T	$\Box$		$\Box$					T		П	Ţ	T	ľ	П	Ţ	T		T	Г
	H	╆		┝	H	-		╉	╀	╉╌	+	┞┤	╉	╉	╀	<b>∤</b> -	╡	╀	┢╋	╉	┝
		$\mathbf{T}$	$\mathbf{k}$	$\vdash$				┫	t	t			┫		$\mathbf{T}$	$\mathbf{H}$		Ť.		t	t
	_	┞	Ц	_	Ц	-	_		$\downarrow$	┦			╡	⊥	1	$\square$	1	<u> </u>			
	-+-	╋	H		Н		f	4	╉	┢	┢	H	╉	╋	ħ		╉	┢	┝╋╹	╉╍	$\vdash$
	1		П		Ц			-	1	L		$\Box$	1	1	Ľ		1			L	$\Box$
	~ ~	+	$\mathbb{H}$		H	_	┥	╉	╉	╀	H	┝╺╋	╉	╉	Æ	╉┤	$\frac{1}{2}$	┢		┢	Η
	-1	$\mathbf{L}$	Ħ		П	1	1	1	t	t	Ħ		1	1	t	Ħ	1	$\Box$			
Nava and a superior of the superior of the superior of the superior of the superior of the superior of the super- and the superior of the superior of the superior of the super-super-super-super-super-super-super-super-super-super-super-super-super-super-super-super-super-super-super-super-super- super-super-super-super-super-super-super-super-super-super-super-super-super-super-super-super-super-super-super-super-super-super-super-super-super-super-super-super-super-super-super-super-super-super-super-super-super-super-super-super-super-super-super-super-super-super-super-super-super-super-super-super-super-super-super-super-super-super-super-super-super-super-super- -super-super-super-super-super-super-super-super-super-super-super-super-super-super-super-super-super-super-super-super-super-super-super-super-super-super-super-super-super-super-super-super-super-super-super-super-super-super-super-super-super-super-super-super-super-super-super- -super-super-super-super-super-super-super-super-super-super-super-super-super-super-super-super-super-super-supe		╄┤			Н	+	╉	4	╀	╞	Н		╉	╀	╂╴	$\mathbf{H}$		+		┟╴	р
	-	╉┥	Η		┝┤	┫	╉	╈	╉	┢			╉	╋		╂╉	╉	╞		╉╌	Η
	1		Π		Ħ		1	1	1	Ľ	Π		T	T	L	П	T			T	
	+	╉┥	H	Н	$\left  \cdot \right $	╉	┥	╉	╀	┢	H	┝╋	╉	╋	╉	╟╢	╀	┢┥	┝╋	H	H
	1	$\Box$	Ħ			1	1	1	t	L	П		1		t	H		$\square$			
the second second second second second second second second second second second second second second second s		Ļ			$\square$		_		-		H		+	+	╞	┞┤		$\left  \right $		$\square$	Ц
	<u>= 0 </u>		14	F		A		11		S				11			<u>ן</u> וו	1	A   S	ļO	
		FY	-6	63	;			1	_			F	-	64					-		F
·																í				V	NI
																•				-	
	-			<b>-</b>					_				~				•				
1997 - Carlo Martin Carlo Carlo Carlo Carlo Carlo Carlo Carlo Carlo Carlo Carlo Carlo Carlo Carlo Carlo Carlo C				2.6	<u></u>		*63	-3 <u>81.0</u>				- L			- au						 اندو میک
					-																

الایک الایا المعطور المحدودی کا بوار معیدی می معطور با آخص باطیر المعیان میرد میکن و مالیون از اولی الای الای الایک میں المعطور الایک الوالی الایک معیدی میں میں میں میں میں بالایک الایک الایک الایک الایک الایک الایک الایک الایک میں الایک الوالی الایک الایک میں میں میں میں میں میں میں الایک الایک الایک الایک الایک الایک الایک الایک



*(*. .

÷.,

-

÷,

-

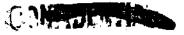
•

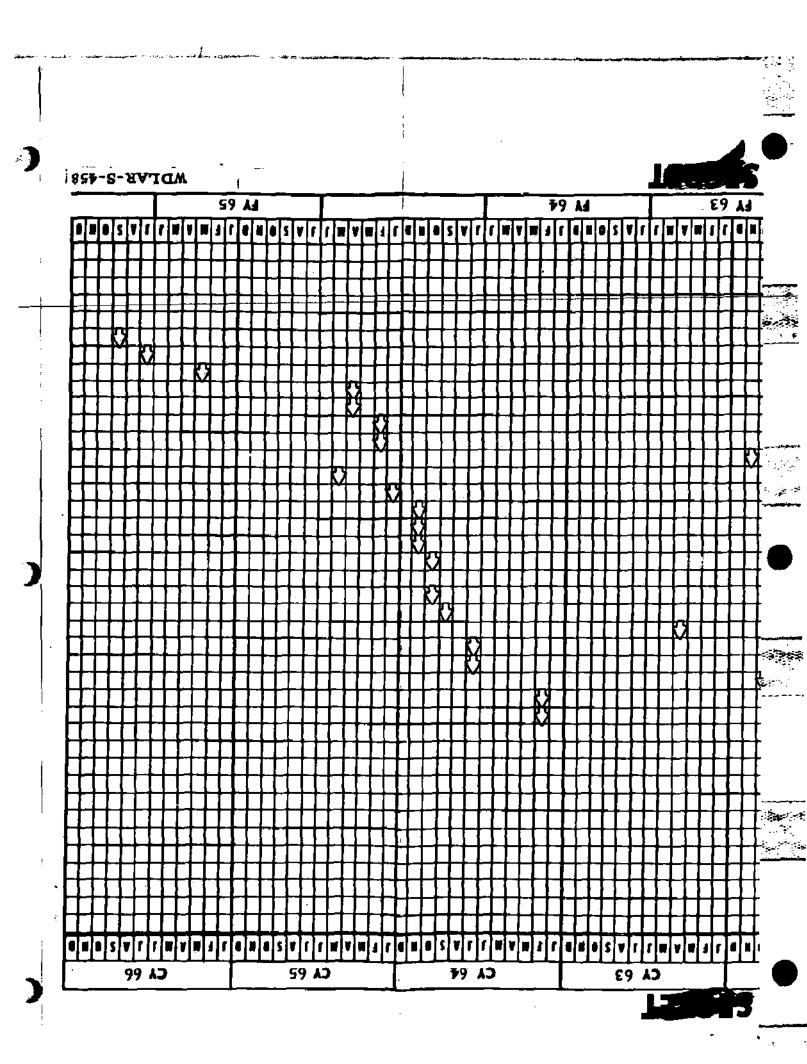
(

ſ

LUNAR LANDING STAGE		<b>T</b>		_	_	;Y	61	L	_	_	_			_		C	Y	62	Z
Chart IX-D	1	F		A		J	3	1	0			1	F	i i	A	-	1	1	4
ATC Input to PSPP					X			Γ	Τ	Γ		ľ			Π		Ŧ	Τ	1
SOR or ADO Published						K			I							Τ	Τ	Ι	
SPO Established							N.	Γ	Γ	Γ	Γ	F	Γ			T	Τ	Τ	
SPO Rep Appointed		$\Box$			_]	6	J.		Γ	Ì_	Γ				П	Τ	Т	Τ	1
S Prime Training Center Selected					_]	K	T.			I								1	
SPP Frepared, Finalized							T	K	X.	L								Ι	Ι
Contractor Selected					_]			Γ	ľ	K					Π			Ι	Ι
PSS Data Contracted				Π	T	Τ	T	Г	Γ	Γ	Γ	$\mathbf{C}$				T	Τ	Т	Ι
PED Effort Starts		Π		Π			Ţ	T	Γ	Γ	17	<b>—</b>	$\langle \rangle$		1	T	T	T	Ţ
QQPRI Effort Starts (Components)				T	1	┓	T	T	T	t	П			Ŵ		1	1	t	1
TEPI Effort Starts (Components)						T	T	T	T	1	Π			Ċ,	T	↑	┭	T	1
Test Directive Coordinated		Π		Π	T	T	Т	Т	Γ	Γ	Π				7	1	T	K	3
QQPRI Integration Team (Components)		Π			1		T	T			Γ					1	T	Г	1
QQPRI Review (Components)		Π		Τ	T	T	Т	Γ		Γ	Γ					T	T	Γ	T
Crew Selection		П		T	1	T	T	T	Γ		Π				T	T	T	T	Ť
Draft QQPRI Received (Components)	Т	Π			T	T	T	Τ							1	Ţ	Т	T	Ī
] Draft TEPI Received (Components)				Τ	T		Т	Γ	Γ	Γ				Ī	T	Т	T	Т	Ţ
Test Plan Prepared			Ι	Ι	T	T	Τ	Τ	Γ					1	T	Τ	Т	Г	T
Training Parts Pre-Provisioning			Τ		T	Т	Т	T	Π				Π	T	T	Т	Т	Г	T
Frelim QQPRI Approved (Components)			T	Τ	T	1	T	Г					Π	1	T	T	Т	Г	T
	П	Π	Τ	Ι	T	1	Т							1	T	Ι	Τ	Γ	T
Training Program Requirements				Ī	Τ	Ι	Γ	Γ						T	Т		Т	Ι	Ι
Training Program Conference		Π	Ι	Τ	Τ	Τ	Τ	Г						Τ	Т	Τ	Τ	Γ	Ι
Training Parts Provisioning					Ι	Т	Ι							_[		Τ	Γ	Γ	Ι
Mock-Up and DEJ			Ι	Ι	Ι		Τ	Γ						Ι	Ι	Ι		Γ	Ţ
Tech Spec1 Tng (50-9) Component Test	П	Ι	I	Ι	T	Τ	Τ	Ι						Ι	Ĩ	I	I	L	Ī
Test of Components			·		Τ	Ι	Т	I						Ι				Γ	]
"raining Facilities Requirements								I.						_]		Ι		L	I
Subsystem QQPRI Integrated	Ц				Ι			L						_]		I			I
Subsystem TEPI Integrated					L										I.		·	Ľ	I
Subsystem QQPRI Approved		Ι			Ι			Γ						_	Ţ	1		L	I
Subaystem TEPI Received	$\square$				I	ľ	L				Ι				T				
Type II Training Effort Starts	$\square$		_		$\bot$		1								$\bot$				T
Subsystem Testing Begins				1	1	1	L	L							L	$\bot$		L	L
Eval of Tng Starts	Ц			1	T													Ľ	l
	Ш													1	Ι		Γ		I
	Ш	Ι	I	1			Γ	$\Box$			$\Box$	]	I	Ι	Γ	ſ		Ū	ĺ
		Ι		Ι	I		Γ				J	J		Ι	Ι				Į
L		Ī	I	$\mathbf{I}$	Ι	Γ	Γ				Ι		Ι	Ι	Ι	Γ			ſ
l							Γ				I		I	Ι	Ι		Γ		ſ
	11	F				1	A	5	0		đ	J	F	T.			J		f
				_		-	-	ب ا			با ا					1	÷	_	÷

ł





ł

	T		-	_					_		Т		_			
Chart IX-E LUNAR LAUNCH STAGE AND	∔	<b>-</b>	1	<b>-</b>	<u>_</u>		61	-	- <b>r</b>	- <b>T</b> -	∔	<b>.</b>	г-т		-	, T_1
CARGO PAYLOAD PACKAGE	1	i fe		A	₽Į.	γþ	4	5	וןס	•   •	中	1	┣┛╏	*   I	1	1
ATC Input to PSPP	T	T			1	T			1	T	T	T	Π		T	П
SOR or ADO Published	T	T	П	T	7	r			1	T	T	Г	Π	1	T	Π
SPO Established	T	T	Π	Π		ľ,			1	T	T	Π	T		Τ	
4 SPO Rep Appointed	Т	Γ				K			T	T	T	ſ	T	Т	1-	
5 Prime Training Center Selected	Τ	Ι			Τ	K		Ţ	Τ	Τ	Γ			Т	Τ	
SPP Prepared, Finalized	Т	Τ	Π	T	T	Г	Π	$\mathbf{N}$	Τ	Τ	Γ			T	Ι	Π
1 Contractor Selected	T	Γ	Π	T	T	Τ	Π	T	K	X	Γ.			T	Γ	
PSS Data Contracted	T		Π			T	Π	1	T	T	K			T	Т	Π
• PED Effort Starts	Ţ	Γ	Π	T	Ţ	Γ	Π	1	Ţ	T	Γ	Ŋ		Ţ	Г	Π
M QQPRI Effort Starts (Components)	T	ľ	Π		1	t	Π	T	T	T	T	ГI	1		ϯ	H
II TEPI Effort Starts (Components)	T		Π		Τ	Γ	Π	Ι	Ι	Τ	Γ	$\Box$	$\mathbf{A}$	Τ	Г	Π
t Crew Selection	Т	Τ	Π	Т	Т	T	Π	Τ	Τ	Τ	Γ		T	Τ	Γ	Π
B Test Directive Coordinated		Γ	Π	Τ	1	Γ	Π	Τ	T	Τ	Γ		Τ		Γ	
H OOPRI Integration Team (Comp)	Ι	$\mathbf{\Gamma}$		Ţ		Γ		Τ	1_	Ι	Γ	[ ]		Τ.	Γ	
15 QQPRI Review (Components)						Γ	LI			L				Τ		
M Draft OOPRI Received (Components)	Γ				Ι	Γ	Π	Ι	Ι		Γ				Γ	
I Draft TEPI Received (Components)	Ι	[]					Π	ſ		L				L		
I Prelim QOPRI Approved (Comp)				T				Ι		Γ	L		Ι		L	
M Test Plan Prepared					I				L			l			L	
Training Parts Pre-Provisioning		Ц			1				L			Ц			L	
I Training Program Requirements	∔	Ц	$\square$	1	1		$\square$	1	┢	Ļ		Ц	┛	┶		-+
n Training Facilities Requirements	∔	Ц	Ц	┢	1	Ц	Ц	╞	┺	╞	L	Ц	_	┢		
n Training Program Conference	Ĺ	Ц	4	4	⊥	Ц	Ц	┶	∔	L	L	Ц	_	4	Ц	4
N Training Parts Provisioning	┢	Ц		1	⊥			4	∔	<b> </b> _	Ц	Ц	1	Ļ	$\Box$	_
B Mock-Up and DEI	∔	L	4	⊥	$\bot$	L		┶	╇	L	$\square$	4	_+	4	L	4
M Tech Spect Training (50-9) Component Test	╇	Ц	4	┢	⊥			╁	1.	L	Ц	L	4	╇	Ц	4
7 Test Component Starts	┢	H	-	╇	∔	$\Box$	4		┢	╞	Ц	┝╇	┈╇╴	┢	Ц	╡
Subsystem QQPRI Integrated	╇	H	-	╇	╇	Ц	┝╇	╇	╄	╄	L		-	┢	$\square$	┛
N Subsystem TEPI Integrated	∔	Ц	4	╇	4-	4	┝╼╋	∔	∔	Ļ	Ц	4	-	╇	Н	4
Subsystem QQPRI Approved	∔	H	4	┢	∔-	$\square$	┝╼╋	∔	┢	⊢	H	4	╇	╋-	H	-+
Il Subsystem TEPI Received	∔	$\left  \right $	4	4	4-	Ц	4	∔	∔-	4	H		-+-	┢╌	H	-+
I Type II Tng Effort Starts	╉	┝┤	╉	╇	╀	$\mathbf{H}$	┝╾╋	╉	┢	┟┥	Н	┝┥	╌╋╴	╋╌	H	-+
U Subsystem Testing Starts	+	┥┥	┽	╋	╇	Н	+	╋	┢╌		Н	H	-	╋	H	┽
M Eval of Tng	┥┙	┞┥	-	╋	┢	H	╶╉	╋	╋	┥┥	$\mathbb{H}$	$ \mathbf{H} $	-	╋	H	-+
	╇	⊢∔	-	╇	╇	Н	+	╉	╉─	H	Н	┝┥	╇	╀╴	Н	-
	H	4	-	╇	╇	H	+	+	╉	$\vdash$	Н	$\square$	4	╉┙	Н	╉
	$\vdash$	H	╧╋	+	╋	Н	+	╋	┢	⊢	Н	4	-+-	╉┙	$\vdash$	╉
· · · · · · · · · · · · · · · · · · ·		Н	4	Ŧ	F	Ħ	7	Ŧ	₽	<b>F</b>	Ħ	Ħ	╪	╪╕	Ħ	╇
<u>α</u>	Ļ	H	-+	╇	╇	Н	┝╺╋╸	4	╇	ł		4	-	+	ĻЧ	┹

FY 62



.

144.2

- - - -

<u>جې چې</u>

• (

-----

÷.-

e e Frankrige

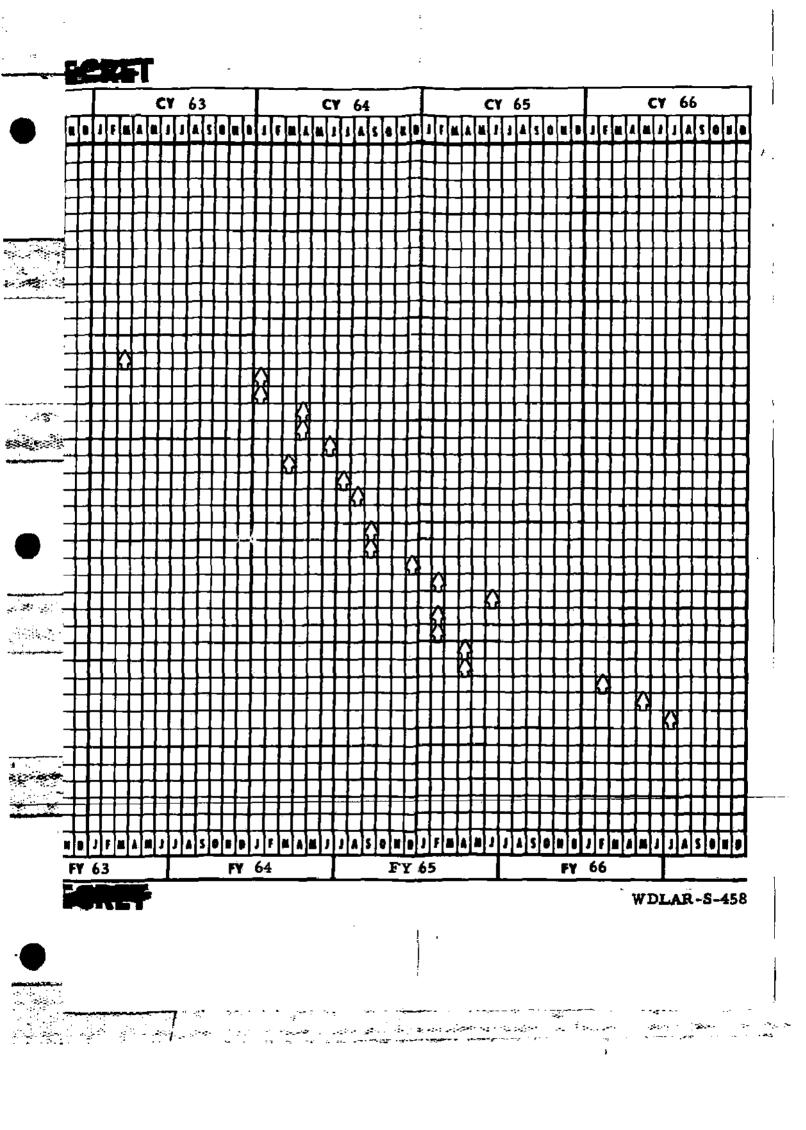
(

.

are de la m

.

•(





.....

-----

- -

5-34 ----

-----


. . -

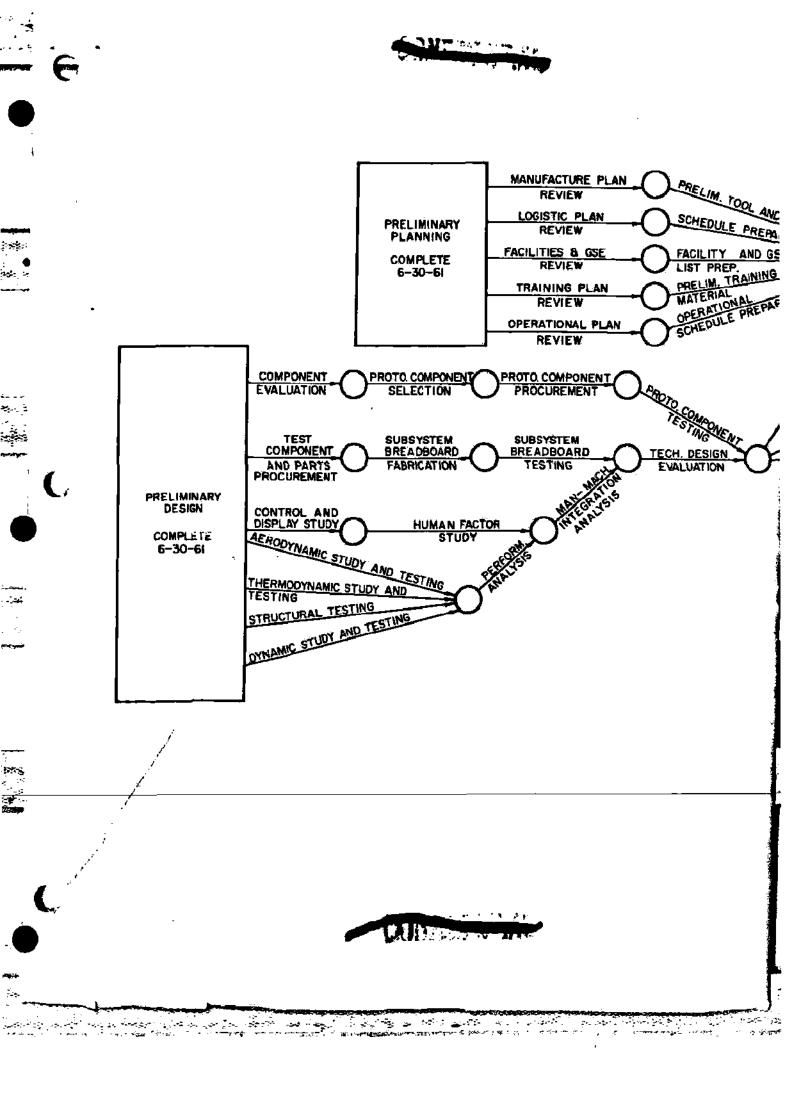
C

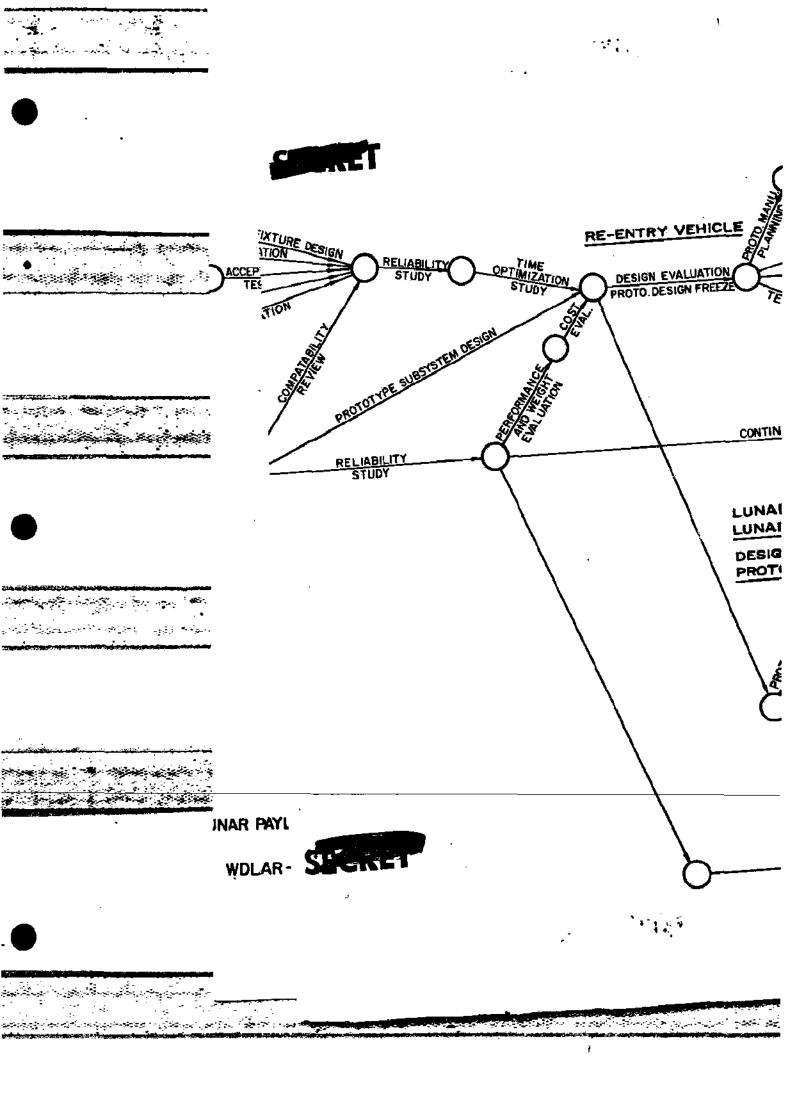
C

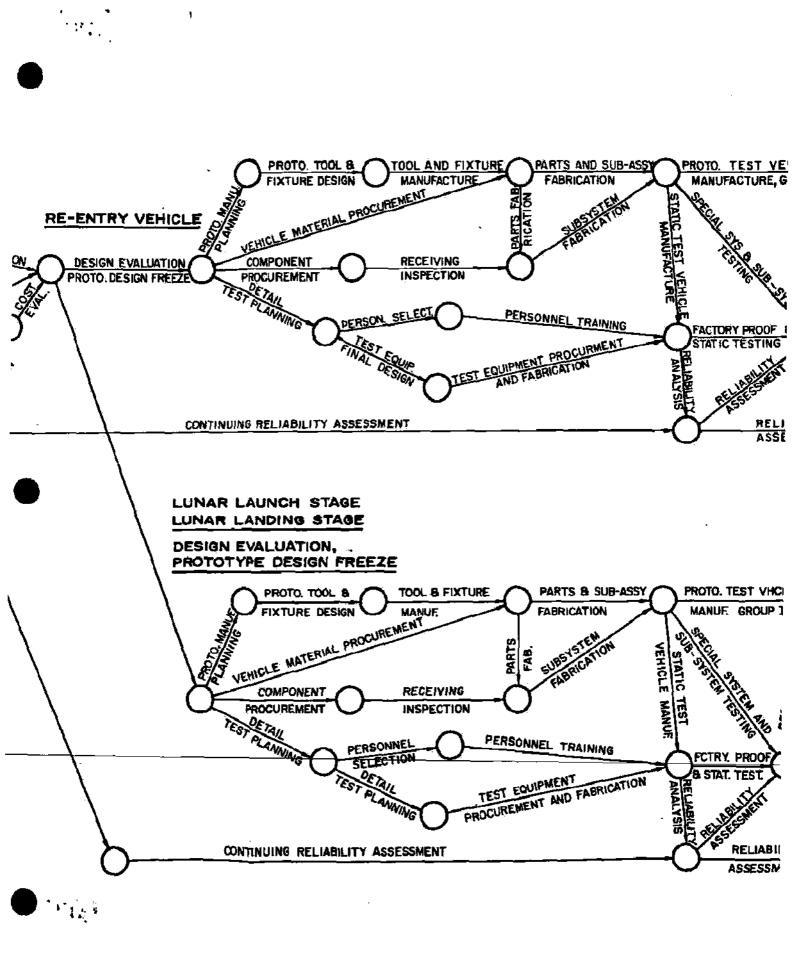
INTEGRATED SYSTEM	Ľ									1	FY	, 	66					
Chart IX-F					C	Y	6	5								CY	(	6
	1	F	M		•	1		5	Ø		D	J	F			l	L	1
1. System QQPRI Integrated	П	$\square$		+		T	-				ß		-			$\square$	П	F
3 System TEPI Integrated	╞		╡	╈	╞		╏				$\Sigma$			╈		╞	H	Ì
5 System QQPRI Reviewed	┢		╉	╉		+				H	$\square$		K	7	Ì	+		_
6 7 System QOPRI Approved	┼┤		+	+	╀	$\left  \right $		$\mathbb{H}$			$\square$			+	0	$\mathbb{H}$	$\square$	_
i y System TEPI Received	$\square$	-		-	-	-	$\left  \right $			H			1	Ţ	h	H	Π	
<u>10</u>	Ħ	+	1	1	t	F	╞	┢╌┥								Ħ	╡	-
11 TPR Prepared and Distributed	H					-	-							t	+	M		_
13 Training Program Conference	$\mathbb{H}$	+	+	+	+	$\vdash$	$\left  \right $	H		H			╉	╀	+	H	$\square$	ſ
15 Lunar Launch and Return (System Test)	H	1	-	╞	-	-	<b> </b>	Ħ					1	1	-	Ħ		_
17 Training Support Conference	┠╂	1		╞	╞	╞	F					-				∐		_
17 Training Equipment In Place	╞┼	╡	1	╧	╞			Ħ					1	t	╞	H		-
20 21Training Materials Ready	H	╡	╁			┢	L				-	+	+		$\vdash$	H	╡	-
22 Type III Training Starts	H		+			-	-	┤┤	_		┥	+	╉	╀		┝┼	┥	-
21 25Lunar Expedition	H	+	-	+		-	: j		-		4	4	+	$\left[ \right]$	$\left[ - \right]$	H	7	_
26		┇	1	╞	È			┞┤			1	1	‡.	ţ-	1-	Ħ	4	-
27		1		t	L			┢┤			1	1	╈	╞	Ħ	Ħ	╧	_
29	H					E		H	1		┨	╈	+		E	H	╉	-
32	┝┟	╉	╀	┥	╞				+	+	┦	+	╀	+	H	$\mathbb{H}$	╉	-
33		-	-	-		H					1	1	Ŧ	-		H	1	-
34	┍╋	1		Ļ		Ц						╡	1		Ħ		╧	-
34 37		╈		Ĺ				┢┤	╅	╁	╉	╈	+	L	Н		╈	-
38	+	╀	+	┦	╞	$\square$	_		╡		╡	╉	╀	╞	H	+	+	-
40		1	T	Γ							1	T			$\Box$	1	1	

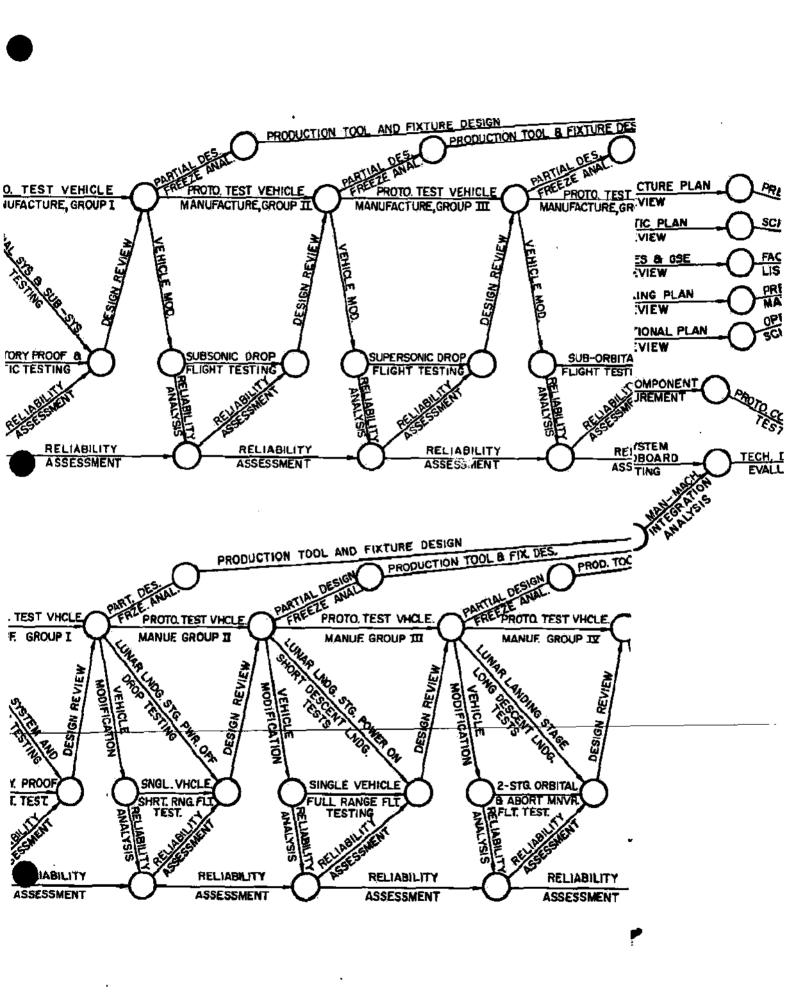






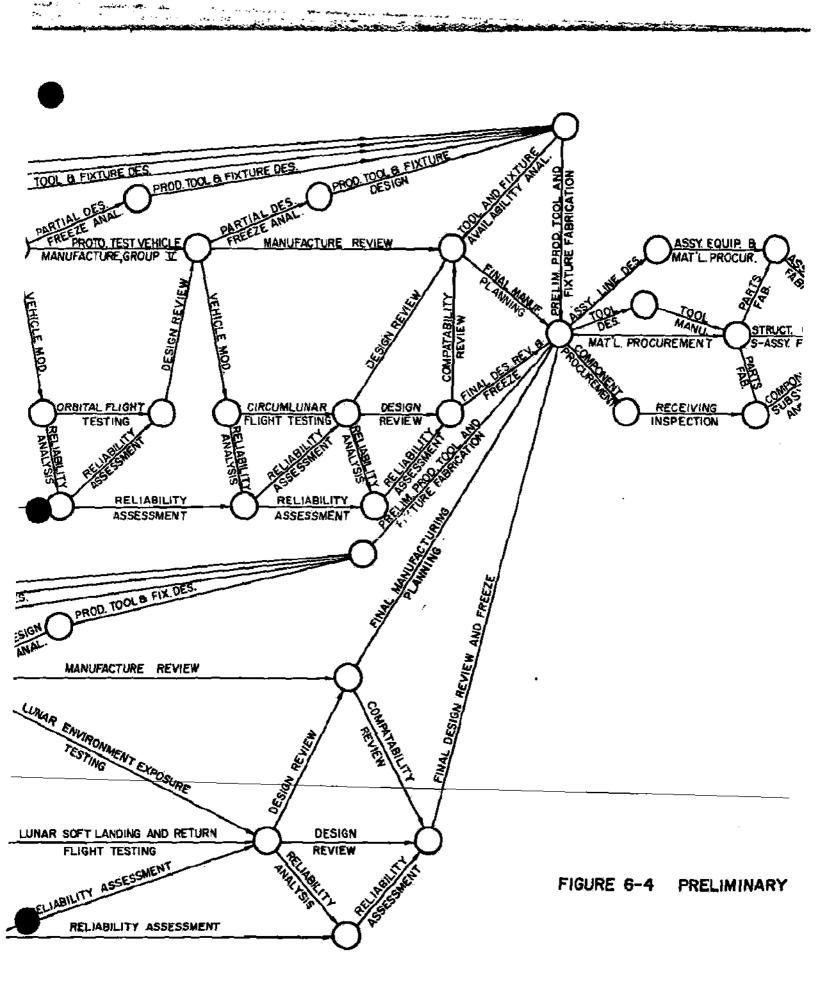


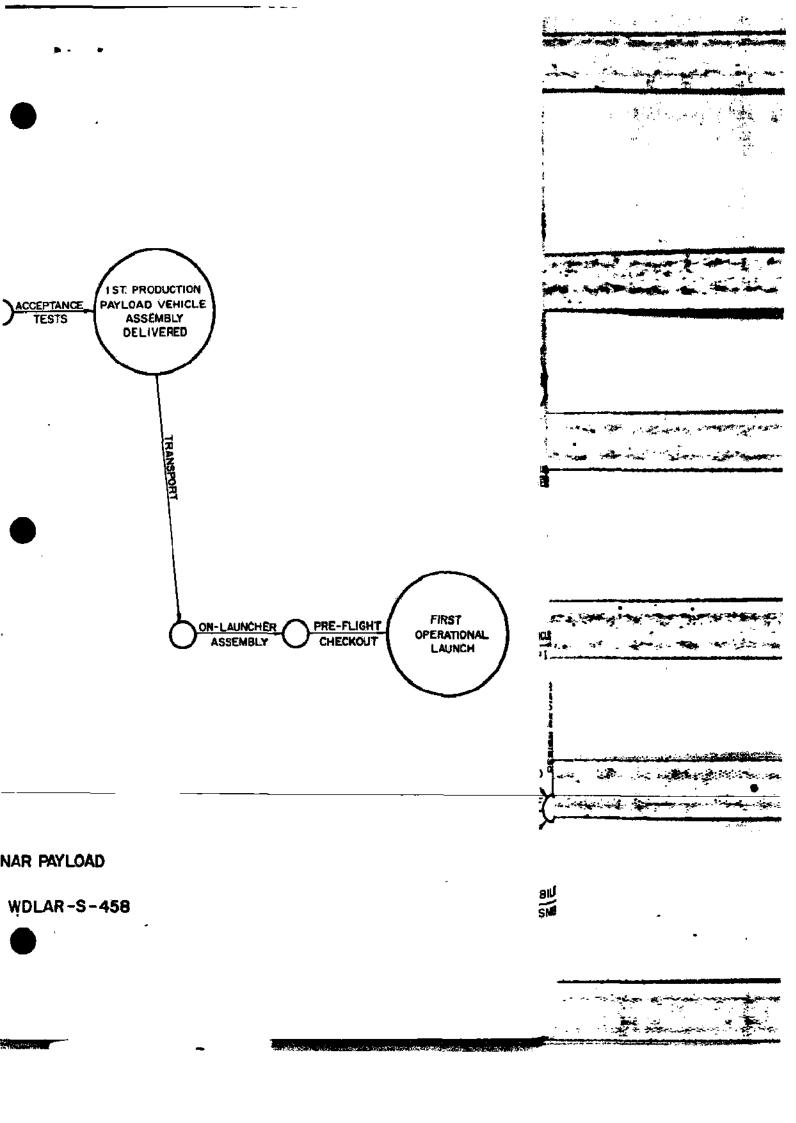




میں وہ میں ہے۔ میں ہے جب ہیں جب ہے

,<u>.</u> - -








. . .

----

(





# SECTION X

.

# INTELLIGENCE ESTIMATE

LUNAR EXPEDITION (U) (LUNEX)

10.1 WDLAR-S-458 This decement contrins information attacting the national defense of the United States within the meaning of the Explorage Lowe, Title U.S.C., Section 723 and 724, the transmission or wayhold of the Manager Lowe, Title

RECORD OF CHANGES

CUR

Change No.	IRSCRIPTION OF CH		INTE VI	CHANGE	REFERENCE TO BASIC PART	
	· · ·				<u> </u>	
	· ·					
		1				
-		2				
				r		
	•		÷		- - - -	
					· · ·	
		gydd⊣ marwy, yn				
			•			
		-				
4			·			
					-	
-	·	ľ				ŀ
						-
COM		·				
1.1		•2 .	·		WDLAR-S-4	58
, , , , , , , , , , , , , , , , , , , ,	<u></u>				• . •	•
ament contains infor	motion officiling the patienal defense 794, the transmission or revolution of	of the United Sta		meaning of the Et	ipionoge Lews, Title .	
L., Section 793 and 7	794, the transmission or revelotion of ( 	which in day, man	ver to an una	rihorizod person is	prohibited by faw.	-
(125.47 5-	and a second second second second second second second second second second second second second second second					-

(

p		f	•	~
---	--	---	---	---

_____C

~ ~


-----

1.50 -----

-----

<u>فىدىتە</u>

C







TITLE	PACE.	-	•	*	•	•	•	•	•	•	•	. 10.1
RECOR	d of changes	5.	•	•	•	•	•	•	•	•	٠	. 10.2
INDEX	, • • • •	•	.•	•	•	•	•	•	•	•	-	. 10.3
10.0	INTRODUCTIO	N	-	•	•	•	•	•	•	•	•	. 10.5
10.1	FOREWORD	•	•	·	•	•	•	•	•	•	•	. 10.5
10.2	PERFORMANCE	E CAR	ABI	LITY	ł	•	•	•	•	•	•	. 10.5
10.3	SUMMARY ANI	) CON	ICLU	SICNS	3.	-	-	-	•	•	•	. 10.6



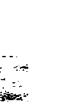
This decomment contains information affecting the national defense of the United States within the meaning of the Essionage Laws, Tille 18, U.S.C., Section 793 and 794, the transmission or revelation of which in any manner to be unauthorized person is prohibited by law.



**ר**יי



.

















•90⁻¹

**WDIAR-S-458** 

This document contains information affacting the national defause of the United States within the 19, U.S.C., Social 793 and 794, the transmission or revolution of which is any manner to an and of the Espionage La person is prohibited ws, Title by Sew.

This page intentionally left blank

INTELLIGENCE ESTIMATES 10.

## 10.0 INTRODUCTION

The purpose of this section of the program plan is to estimate the foreign threat in terms of technical capabilities and probable programs which may affect the establishment of a lunar expedition. The threat will be defined in terms of major performance capability and dates of operational availability.

### 10.1 FOREWORD

The following data was obtained from DCS/Intelligence, Hq ARDC and published Intelligence estimates.


#### 10.2 PERFORMANCE CAPABILITY

The Soviets have flown geophysical and component equipment payloads on their vertical rockets for the development, modification, and acceptance testing of instrumentation for use on their satellite and lunar aircraft. They developed and used complex scientific instrumentation on Sputnik III, and stabilization, orientation and control equipment on Lunik III and Sputnik IV. Presently, by using their vertical rockets, the Soviets are testing infrared equipment, in addition to collecting data on the background noise level of the earth's surface. It is believed that a development program exists which eventually could lead to detection and reconnaissance satellites. The development program which led to the photographic system used in Lunik III is expected to continue, with an eventual application in photographic reconnaissance and weather satellites.

The Soviet space launch capability is shown in the following table of Sputnik and Lunik booster thrust levels:

Sputnik I	300,000 pounds
Sputnik II	300,000 pounds
Sputnik III	432,000 pounds
Lunik I, II, and III	456,000 pounds
Lumik IV, V, and VI	466,600 pounds

There is also evidence of a cluster of five 140,000 pound units. The Soviets are developing engines of 1 to  $2\frac{1}{2}$  million



pound thrust. The estimated time for a booster to match this engine is as follows:

NTITI IN THE LITE

Single engine booster - 1963

Clustered engine booster ~ 1965

In general, it takes approximately half the time for development required in the U.S.

The maximum Soviet orbit capability, with present ICBM boosters using five (140,000 pound thrust) engines and four (6,600 pound thrust) engines is 10,000 pounds in low altitude orbit. All Lunik and Sputnik vehicles utilized a third stage having 12,500 pound thrust engine burning for approximately 420 seconds.

By using higher energy chemical propellants in modified upper stages, the payload can be increased up to 15,000 or 20,000 pounds during 1961. However, approximately 50,000 pounds of payload may be attained by 1962 if ICBM launch vehicle thrust is increased.

In the 1965-1970 period, a new clustered chemical booster should allow the Soviets to place 50 to 100 tons in orbit on individual launches. This will permit landing a man on the moon.

10.3 SUMMARY AND CONCLUSIONS

. .

Ç.,

- 54.

Very early the Soviets realized the propaganda value obtainable from space adventures and, accordingly, have striven continuously for "firsts". This has apparently influenced the detailed pattern for their space planning. Even though the Soviets have achieved "firsts" in:

1) Establishment of an artificial earth satellite

2) Rocketing past the moon and placing a vehicle into a solar orbit

3) Hard impact on the moon

ONIEIDENE

4) Photographing the side of the moon not visible from the earth

5) Safely returning mammals and men from orbit

10.6

This document contains information affecting the national defense of the United States within the meaning of the Espionage Laws, Title

18, U.S.C., Section 793 and 794, the transmission or revelation of which in any menner to an unauthorized person is prohibited by law.

сто с на извете соста реко со со 50 содо до с надику на зарази за несте.

it seems obvious that the Soviet attempts to score "firsts" will continue.

WDIAR-8-458

Although large orbiting spacecraft appear to be the prime Soviet technical objective during the period of this estimate, it is believed they will continue to use and improve their current lunar probe capability since there are many "firsts" yet to be accomplished in the exploration of the moon. These include lunar satellites, lunar soft landings, lunar soft landings and return with actual samples of the lunar surface, and, finally, a tankette for a true lunar exploration.

It is expected that the Soviets will continue to launch unmanned lunar rocket probes for the purpose of reconnoitering the moon and near moon environment for the application of this knowledge to the development of manned lunar exploration systems.


Since soft landings are essential for obtaining data on the lunar surface, it is believed that the Soviets definitely will have to develop techniques for achieving lunar soft landings, especially soft landings and return to earth, to establish the procedures to be employed in accomplishing the main objective of establishing a manned lunar station. The first of these test vehicles could be very similar to their Arctic automatic weather stations that presently are jettisoned from aircraft. This vehicle would be able to record temperature, micro-meteorite impact, various types of radiation, particle concentration, seismic disturbances, solid resistivity, and depth of probe penetration. As landing techniques are improved, larger payloads with increased instrumentation for terminal control and lunar re-start and launch capabilities will undoubtedly be developed.

1.1

4

Circumlunar flights by manned space vehicles, and eventually lunar landings, will be required in order to know more precisely the environmental situation preliminary to the eventual establishment of a lunar base and the complete conquest of this body. This is considered to be a more distant objective of the Soviet program and its attainment will appear, if at all during this decade, toward the end of the period.

Although the landing of a "tankette" on the moon falls under the category of a soft landing, the size and weight of such a vehicle makes it a sufficiently worthy subject for special consideration. The Soviets have published extensively on such a vehicle, and Yu D. Khelbtsvich, Chairman of the Science Technical Committee for madio Remote Control of Cosmic Rockets, has published his preliminary design of a tankette laboratory for lunar exploration. Graduate students of Moscow High Technical School now are experimenting with models of a tankette in layers of powdered cement to simulate powdered soil conditions which might be expected on the moon.



WDLAR-S-458

· · · · · · ·

د معنیان است. محمد از است است. محمد از است از مامیناس وروز ا

This document contains information affecting the national defense of the United States within the meaning of the Espionage Laws, Title 18, U.S.C., Section 793 and 794, the transmission or revelation of which in any menner to an unauthorized person is prohibited by law.

ا ها العون بومعادي العالمين الألمونية. وحالية مون المعادي العالمين الألمونية المعادي والمعادية مون المعادي والمعاد العام المعاد العام المعاد العام ال **.** 

. •• <del>*</del>


------

. .



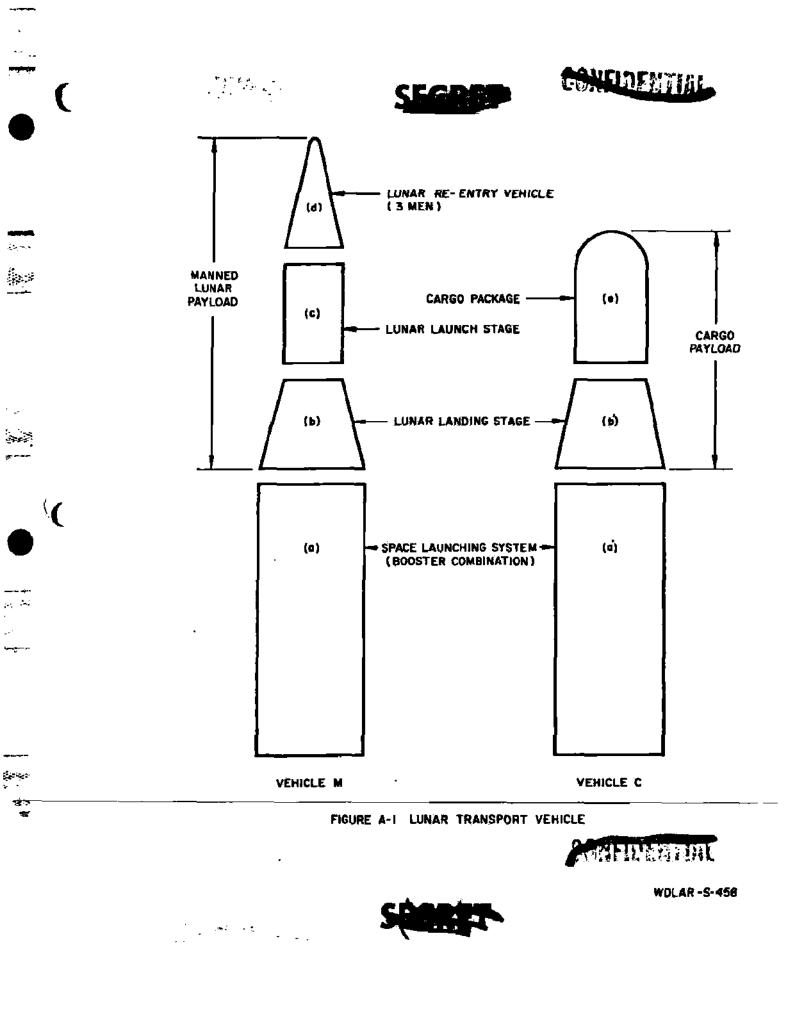
Actual accomplianment of the project will have to await the availability and flight testing of the new booster with thrust in the millions of pounds category in the 1965 time period.

The Soviets do not differentiate between military and nonmilitary space systems. They have talked of a peaceful intent of their space program but there are many pounds of payload in their satellites which cannot be accounted for on the basis of data given out. It should be presumed that this could be military payloads. With this in mind, it can be stated that during the early 1970's it is possible that space weapon systems will be developed as a supplement to earth-based delivery systems. It is also possible that military facilities may have been established on or in orbit around the moon. Atmospheric and climatic conditions will demand an air conditioned environment for moon-based delivery systems. For increased survival security and decreased requirements for "imported" construction material, it seems reasonable to assume that these would be constructed under rather than above the moon's surface.

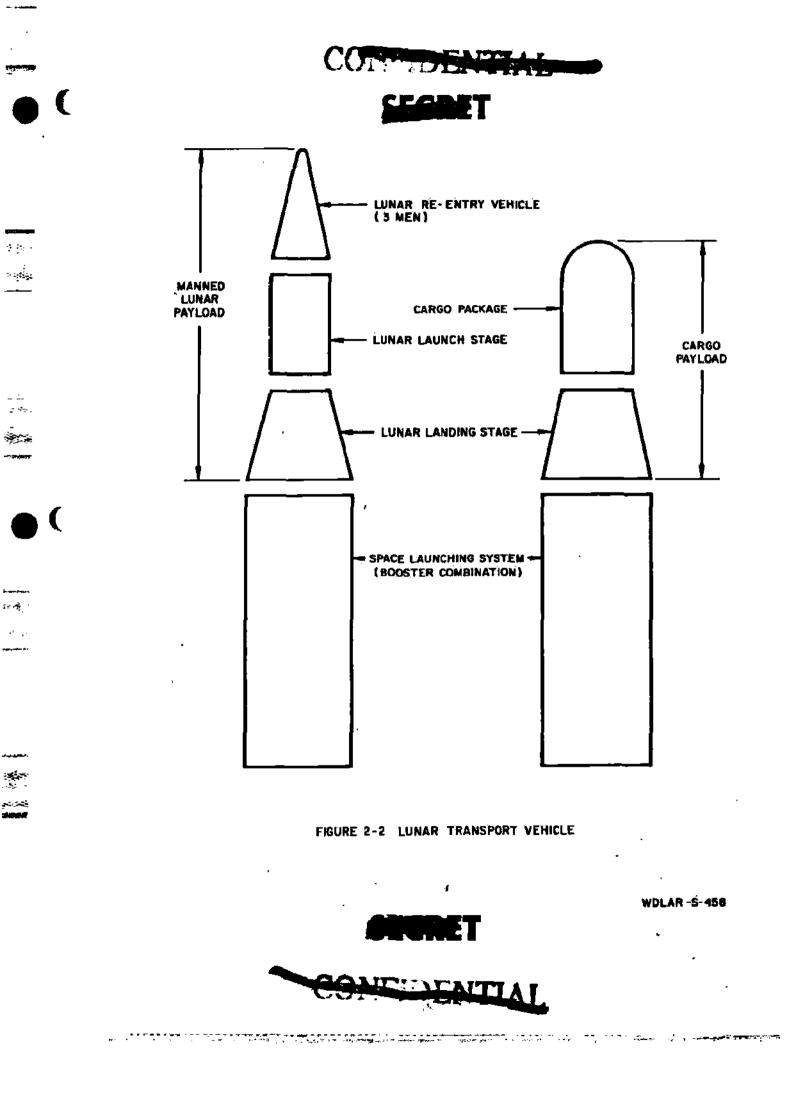


This document contains information affecting the national defense of the United States within the meaning of the Espionage Laws, Title 18, U.S.C., Section 793 and 794, the transmission or revelation of which in any manner to an unauthorized person is prohibited by law.

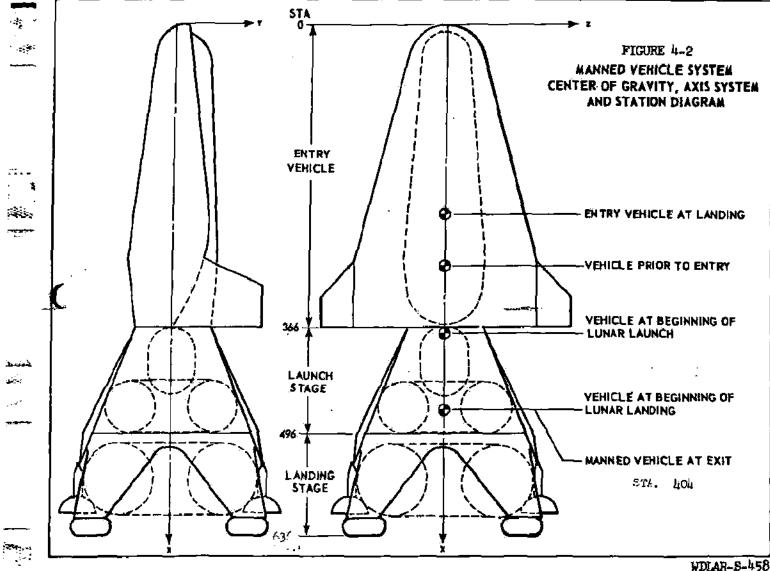
n se la ser a capación en entre la calencia de la ser esta de la calencia de la servición de la calencia de la La calencia de la calencia de la calencia de la calencia de la calencia de la calencia de la calencia de la cale



ا بالمحمد وجارب بالمحمد المحمد الم المحمد المحمد المحمد المحمد المحمد المحمد المحمد المحمد المحمد المحمد المحمد المحمد المحمد المحمد المحمد المحمد







وي: دريانين مستحد ميکند

€

ىرىمىيەرىيەتىكىمىتىمىيىنى ^ب رىيىمىك<mark>ىل</mark>ىيىمىرىن

(

WDLAR-S-458

क्षेत्राने से सामग्री के स्वाप्त के स्वाप्त





## Cargo Package

> The Lunar Cargo Package (See Figure A-1, item e) is that part of the Cargo Payload which represents a package consisting of supplies, equipment, etc., needed on the lunar surface. Preliminary design data indicates that an amount in excess of 40,000 pounds must and can be delivered to the lunar surface.

### Cargo Payload

The Cargo Payload is that part of the Lunar Transport Vehicle which is placed on a selected lunar trajectory and is boosted to earth escape velocity. It consists of two major parts. These are:

#### Lunar Landing Stage

#### Cargo Package

This division is schematically represented in Figure A-1 by the parts labelled b and e. The cargo payload does not include a Lunar Launch Stage since the cargo package remains on the lunar surface. The weight of the Cargo Package is equivalent to the combined weight of the Lunex Re-entry Vehicle (3 men) and the Luner Launch Stage. The Cargo Payload weighs 134,000 pounds at earth escape.

### Circumlunar

÷.,

1.1

· • • ·

A highly elliptical trajectory that goes around the moon and returns to the earth.

#### Circumlunar Propulsion Stage

A stage attached to the Lunex Re-entry Vehicle to provide a suitable propulsion and control capability for maintaining the Re-entry Vehicle on a circumlunar trajectory.

#### Delayed Procurement Concept

Concept of deferring the final ordering and production of high-cost insurance type spares until maximum flight experience is available.

## High-Speed Re-entry Test

A test program using a special Re-entry Test Vehicle designed to obtain fundamental re-entry data and specific configuration data at re-entry velocities of 25 to 45 thousand feet per second. Al.2

5-458

This decomber contains information effecting the notional defense of the United States within the regning of the Espionage Laws, Title 18, U.S.C., Section 793 and 794, the transmission or revelation of which in any manner to an unauthorized person is prohibited by law.

## Innar Expedition Facility

A facility designed to be constructed under the lunar surface and to support the lunar Expedition. This facility will be designed so that it can be readily expanded to support future military requirements

3.15" F To P & F

## Iunar Landing Stage

The Lunar Landing Stage is that part of the Manned Lunar Payload that will land the Manned Lunar Payload at a selected site on the surface of the moon. The expended portion of this stage is left on the lunar surface when the Lunex Re-entry Vehicle is launched for the return trip to earth (See Figure A-1, item b.).

#### Lunar Landing Stage - Cargo

The Lunar Landing Stage of the Cargo Payload (See Figure A~1, item b') is identical to the landing stage of the manned Lunar Payload. It provide the capability of soft landing the Cargo Package at a preselected site. The Cargo Payload is unmanned and the landing operation is automatic. The Lunar Landing Stage remains on the lunar surface with the Cargo Fayload.

### Lunar Launch Complex

The Lunar Launch Complex consists of the base facilities, integration by ldings, check-out buildings, launch pads, propellant manufacturing plants, the complex control center and all of the equipment required to earth launch and support the Lunar Expedition.

#### Lunar Launching Stage

The Lunar Launch Stage (See Figure A-1, item c) is that part of the Manned Lunar Payload that will boost the Lunax Re-entry Vehicle to lunar escape velocity on a moon-to-earth trajectory. It will be ejected prior to earth re-entry.

### Lunar Team

The Lunar Team consists of Air Force technical personnel from various Air Force System Command organizations and the various Air Force Command organizations. This team was formed to assist the SSD in establishing a sound Lunar Expedition program. The membership during the past two years has varied from 30 to 50 personnel;

## Limar Transport Vehicle

The lunar Transport Vehicle is required to transport men and materials for the funar Expedition. The Lunar Transport, Vehicle Al.3

 WDLAR-S-458

· • • • • • • • • •

his decument contains information effecting the actional defense of the United States within the meaning of the Explanage Laws, Title 8, U.S.C., Section 793 and 794, the transmission or revolution of which in any manner to an unauthorized person is prohibited by laws.

consists of a Space Launching Vehicle and one of two payloads. One payload is the Manned Lunar Payload and the other is the Cargo Payload (See Figure A-1)

HIP LOCAL ARALD

### LUNEX

19. A. 18

5 **2**5

جنجون

HINEX is a short title for the Lunar Expedition Program

### Junex Progrem Director

The Lunex Program Director is the individual responsible for directing and controlling all facets of the lunar Expedition Program.

## Lunex Re-entry Vehicle

The lunex Re-entry Vehicle (see Figure A-1, item d) is the only part of the Manned Lunar Feyload that returns to the earth. It carries three men and all the necessary life support, guidance, and communication equipment that is required. It re-enters the earth's atmosphere and uses aerodynamic braking to slow down and land like a conventional airplane. The preliminary design of the Lunex Re-entry Vehicle calls for a vehicle 52 ft. long with a return weight of 20,000 pounds.

### Man-rated

A vehicle, or system is considered to be "man-rated" when sufficient ground and flight test date has been accumulated to determine that the reliability objectives for the item have been achieved and that the abort system satisfactorily compensates for the inherent unreliability of the system.

#### Manned Lunar Payload

2 -

ANY PART STATE

....

The Manned Lunar Payload is that part of the Lunar Transport yshicle which is placed on a selected lunar trajectory and is boosted to an earth escape velocity of approximately 37,000 feet per second. It consists of three major parts. These are:

· Lunar Landing Stage

Lunar Launch Stage

Lunex Re-entry Vehicle (3 men)

A1.4

This document centrelay information affecting the national defease of the United States within the mounting of the Espionage Lowe, Ti 18, U.S.C., Section 793 and 794, the transmission or revolution of which in any number to an unanthorized person is prohibited by by

الله ۲۳ مال ( المحمد العربي الم المتعلمة المعادية (معادي) المعاد المعادية (معادية) المعاد المعاد المعاد المعاد مستقسمة مستقسم المعاد المعاد المعاد المعاد المعاد المعاد المعاد المعاد المعاد المعاد المعاد المعاد المعاد المعا

This division is schematically represented in Figure A-1 by the parts labelled b, c, and d. The complete Manned Lunar Payload weighs 134,000 pounds at earth escape.

Sec. 26.00

TIDENTIA

rs, Title

**WDIAR-S-458** 



# Responsive Production Concept

A concept whereby long lead portions of high-cost operational spares are purchased unassembled to reduce costs until final decision is made on spares procurement.

# Space Launching System

The complete system, including ground facilities, propellant manufacturing facilities, etc., as required to launch the boosters required for space operations.

## STANDARD TERMINOLOGY

## AGE

•

16

A term used to describe the Aerospace Ground Environment required for a specified system.

### Abort System

The Abort System includes all the equipment required to remove, or return the crew members of the Lunex Re-entry Vehicle to a position of safety in the event of a malfunction of the Lunar Transport Vehicle.

### <u>PEP</u>

P.E.P. are the initials for "Program Evaluation Procedure". It is a management tool which uses an electronic digital computer. It has the capacity to handle large masses of data quickly. The PEP system provides information that will enable the Lunex Program Director to quickly identify, locate, and consequently, correct program trouble spots.

### COPRI

A term used to describe Qualitative and Quantitative Personnel Requirements Information that is required to properly plan for personnel training.

#### RFIR

and the second

.....

 $\boldsymbol{x}_{i,j}$ 


1990 - La Al-

A term meaning Real Property Installed Equipment that is synonymous with Technical Facilities. Technical Facilities are those structural and related items which are built and/or installed by the Corps of Engineers and then turned over to the Air Force or an Air Force contractor.

TAIL

WDIAR-S-458

61.74126

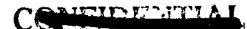


This document contains information affecting the national defense of the United States within the manning of the Explorage Laws, Title 18, U.S.C., Section 793 and 794, the transmission or revelution of which in any monner to an anauthorized person is prohibited by few.

> د. محمد معرود مرادی این



🖅 🗉 a new 🦊



# WAF Lunar Chart

.....

A chart prepared to a scale of 1:1,000,000 and covering the lunar surface. Present plans call for the preparetion of 144 individual charts to cover the complete lunar surface.

## PROCESS TITLES

# BOSS


.

- 9 - -

BOGS is the designation for "Biomedical Orbiting Satellite System". The BOGS program uses primates to provide life science data for designing manned space systems.

# SAINT

The CAINT program will develop and demonstrate orbital rendezvous and satellite inspection techniques. It will further demonstrate the capability of closing, docking, and refueling.



na na serie de la companya de la companya de la companya de la companya de la companya de la companya de la com La companya de la companya de la companya de la companya de la companya de la companya de la companya de la comp